# **ARCHIVED - Archiving Content**

# **Archived Content**

Information identified as archived is provided for reference, research or recordkeeping purposes. It is not subject to the Government of Canada Web Standards and has not been altered or updated since it was archived. Please contact us to request a format other than those available.

#### ARCHIVÉE - Contenu archivé

## Contenu archivé

L'information dont il est indiqué qu'elle est archivée est fournie à des fins de référence, de recherche ou de tenue de documents. Elle n'est pas assujettie aux normes Web du gouvernement du Canada et elle n'a pas été modifiée ou mise à jour depuis son archivage. Pour obtenir cette information dans un autre format, veuillez communiquer avec nous.

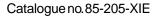
This document is archival in nature and is intended for those who wish to consult archival documents made available from the collection of Public Safety Canada.

Some of these documents are available in only one official language. Translation, to be provided by Public Safety Canada, is available upon request.

Le présent document a une valeur archivistique et fait partie des documents d'archives rendus disponibles par Sécurité publique Canada à ceux qui souhaitent consulter ces documents issus de sa collection.

Certains de ces documents ne sont disponibles que dans une langue officielle. Sécurité publique Canada fournira une traduction sur demande.







# Canadian Crime Statistics 1998



Canadian Centre for Justice Statistics



Statistics Canada Statistique Canada



#### Data in many forms

Statistics Canada disseminates data in a variety of forms. In addition to publications, both standard and special tabulations are offered. Data are available on the Internet, compact disc, diskette, computer printouts, microfiche and microfilm, and magnetic tape. Maps and other geographic reference materials are available for some types of data. Direct online access to aggregated information is possible through CANSIM, Statistics Canada's machine-readable database and retrieval system.

#### How to obtain more information

Inquiries about this product and related statistics or services should be directed to: Canadian Centre for Justice Statistics, Toll Free 1 800 387-2231, Statistics Canada, Ottawa, Ontario, K1A 0T6 or to the Statistics Canada Regional Reference Centre in:

Halifax	(902) 426-5331	Regina	(306) 780-5405
Montréal	(514) 283-5725	Edmonton	(780) 495-3027
Ottawa	(613) 951-8116	Calgary	(403) 292-6717
Toronto	(416) 973-6586	Vancouver	(604) 666-3691
Winnipeg	(204) 983-4020		, ,

You can also visit our World Wide Web site: http://www.statcan.ca

Toll-free access is provided for all users who reside outside the local dialing area of any of the Regional Reference Centres.

National enquiries line	1 800 263-1136
National telecommunications device for the hearing impaired	1 800 363-7629
Order-only line (Canada and United States)	1 800 267-6677
Fax Order line (Canada and United States)	1 877 287-4369

#### **Ordering/Subscription information**

#### All prices exclude sales tax

Catalogue no. 85-205-XPE, is published annually as a standard paper product. The prices for delivery in Canada are \$42.00 and outside Canada for US \$42.00. Please order by mail, at Statistics Canada, Dissemination Division, Circulation Management, 120 Parkdale Avenue, Ottawa, Ontario, K1A 0T6; by phone, at (613) 951-7277 or 1 800 700-1033; by fax, at (613) 951-1584 or 1 800 889-9734; or by Internet, at order@statcan.ca. For changes of address, please provide both old and new addresses. Statistics Canada products may also be purchased from authorized agents, bookstores and local Statistics Canada offices.

This product is also available on the Internet as Catalogue no. 85-205-XIE for CDN \$32.00. Users can obtain single issues or subscribe at http://www.statcan.ca/cgi-bin/downpub/feepub.cgi.

#### Standards of service to the public

Statistics Canada is committed to serving its clients in a prompt, reliable and courteous manner and in the official language of their choice. To this end, the agency has developed standards of service which its employees observe in serving its clients. To obtain a copy of these service standards, please contact your nearest Statistics Canada Regional Reference Centre.



Statistics Canada
Canadian Centre for Justice Statistics

# Canadian Crime Statistics 1998

Published by authority of the Minister responsible for Statistics Canada

© Minister of Industry, 1999

All rights reserved. No part of this publication may be reproduced, stored in a retrieval system or transmitted in any form or by any means, electronic, mechanical, photocopying, recording or otherwise without prior written permission from Licence Services, Marketing Division, Statistics Canada, Ottawa, Ontario, Canada K1A 0T6.

November 1999

Catalogue no. 85-205-XPE ISSN 0824-0337

Catalogue no. 85-205-XIE ISSN 1481-1766

Frequency: Annual

Ottawa

La version française de cette publication est disponible sur demande.

#### Note of appreciation

Canada owes the success of its statistical system to a long-standing partnership between Statistics Canada, the citizens of Canada, its businesses, governments and other institutions. Accurate and timely statistical information could not be produced without their continued cooperation and goodwill.

# **Symbols**

The following standard symbols are used in Statistics Canada publications:

- .. figures not available.
- ... figures not appropriate or not applicable.
- nil or zero.
- -- amount too small to be expressed.
- r revised figures.

#### Note:

Year: All data are based on the calendar year unless otherwise specified.

The paper used in this publication meets the minimum requirements of American National Standard for Information Sciences - Permanence of Paper for Printed Library Materials, ANSI Z39.48 - 1984.

## **Preface**

The mandate of the National Justice Statistics Initiative is to provide information to the justice community and the public on the nature and extent of crime and the administration of civil and criminal justice in Canada. The operational arm of the Initiative is the Canadian Centre for Justice Statistics.

This Canadian Crime Statistics publication was prepared by Monique Poulin, Sylvain Tremblay and Rebecca Kong, Policing Services Program, Canadian Centre for Justice Statistics.

#### Acknowledgements

The Canadian Centre for Justice Statistics gratefully acknowledges the assistance of Canadian police agencies, the Canadian Association of Chiefs of Police and the Police Information and Statistics (POLIS) Committee in making this report possible. Special thanks are offered to the CCJS staff who provided comments, technical and clerical support in the preparation of this publication.

#### Inquires

Comments or inquiries concerning this publication should be addressed to:

Canadian Centre for Justice Statistics Information and Client Services Statistics Canada 19th Floor, R.H. Coats Building Tunney's Pasture Ottawa, Ontario, K1A 0T6

Telephone: (613) 951-9023 Toll-Free: 1 800 387-2231 Fax: (613) 951-6615

# **Table of Contents**

			Page
СНАР	TER	I – Crime Statistics in Canada	7
1.1	Introd	uction	7
1.2	Unifor	m Crime Reporting (UCR) Survey	7
1.3	Revise	ed (Incident-based) UCR Survey	7
1.4	Homic	cide Survey	7
1.5	Police	Administration Survey	8
1.6	Victim	ization Surveys	8
CHAP	TER :	2 – Overview of Crime in Canada, 1998	g
CHAP	TER :	3 – Aggregate Crime Statistics – Census (100% coverage)	15
Table :	3.1	Police Reported Crime, Canada, 1962-1998	16
Table :	3.2	Crime in Census Metropolitan Areas (CMAs), 1998	17
Table :	3.3	Police Reported Incidents, by Most Serious Offence, Canada and the Provinces/Territories, 1998	18
Table :	3.4	Criminal Code Traffic Incidents, Canada and the Provinces/Territories, 1998	45
Table	3.5	Census Population Estimates, Canada and the Provinces/Territories, 1988-1998	49
СНАР	TER 4	4 – Incident-based Crime Statistics (UCR2), 1998 – Sample (46% coverage)	51
Table 4	4.1	Police Forces Reporting to the UCR2 Survey	52
Table 4	4.2	Total Criminal Incidents (Actual), Victims and Accused Records, All UCR2 Respondents	53
Table 4	4.3	Violent Incidents by Type of Weapon Present	54
Table 4	4.4	Violent Incidents Involving Firearms by Type of Firearm Present	54
Table 4	4.5	Total Victims of Violent Incidents, by Weapon Used and Level of Injury	55
Table 4	4.6	Total Robbery Incidents, by Target Place and Type of Weapon Present	55
Table 4	4.7	Location of Selected Criminal Violations	56
Table 4	4.8	Selected Violations Against Property, by Item Stolen	56
Table 4	4.9	Total Violations Against the Person by Level of Injury	57
Table 4	4.10	Total Violations Against the Person, by Relationship of Accused to Victim, and by Gender	57
Table 4	4.11	Total Victims of Violent Incidents, by Relationship of Accused to Victim and Type of Weapon Used	59
Table 4	4.12	Total Violations Against the Person, by Age and Gender	59
Table 4	4.13	Selected Violations Against the Person, by Gender of Victim and Accused	61
Table 4	4.14	Number of Adults and Youths Accused in Criminal Incidents	62
Table 4	4.15	Total Accused of Violent Incidents, by Age and Gender	62
Table 4	4.16	Total Accused of Violations Against Property, by Age and Gender	64
Table 4	4.17	Total Accused of Other Criminal Code Incidents, by Age and Gender	65
Table 4	4.18	Total Accused of Criminal Code Traffic Violations, by Age and Gender	66
Table 4	4.19	Criminal Incidents by Clearance Status	67
Table 4	4.20	Total Accused, by Charge Status, Adults and Youths	68

### Table of Contents - Concluded

		Page
СНА	NPTER 5 – Data Quality	69
5.1	Authority	69
5.2	Confidentiality	69
5.3	Uses of the Data	69
5.4	Coverage	69
5.5	Data Capture and Editing	69
5.6	Data Compilation and Verification	70
5.7	Quality of the Data	70
5.8	Under-Reporting Crime	71
5.9	Inter-Municipal Comparisons	71
5.10	Comparability over Time	71
СНА	APTER 6 – Concepts and Definitions	73
6.1	Incident	73
6.2	Aggregate UCR Survey	73
6.3	Incident-based UCR Survey (UCR2)	74
APP	PENDIX A – UCR and Revised UCR Data Elements	77
APP	PENDIX B – Recent Juristat Releases	81

## Chapter 1

#### **Crime Statistics in Canada**

#### 1.1 Introduction

This publication provides a statistical summary of police-reported crime in Canada and the provinces/territories back to 1962. The bulk of the data presented in this publication are taken from the two Uniform Crime Reporting (UCR) databases with additional statistics from the Homicide Survey.

Included in this publication are the following categories of tables: standard crime tables at the national and provincial/territorial levels; an historical crime table dating back to 1962; a municipal table describing crime in census metropolitan areas (CMAs) with populations over 100,000; and, a set of tables using the Incident-based UCR Survey to describe characteristics of criminal incidents, their victims, and the accused persons. These tables include data on weapon use, the accused-victim relationship, and the age and sex of victims and accused.

#### 1.2 Uniform Crime Reporting (UCR) Survey

The Canadian Centre for Justice Statistics (CCJS), in co-operation with the policing community, collects police-reported crime statistics through the UCR Survey. The UCR survey was designed to measure the incidence of crime in Canadian society and its characteristics.

The UCR Survey produces a continuous historical record of crime and traffic statistics reported by every police agency in Canada since 1962. UCR data reflect reported crime that has been substantiated through police investigation. Information collected by the survey includes the number of criminal incidents, the clearance status of those incidents and persons-charged information. The UCR Survey is considered to be a summary or aggregate type census, with data available for nearly 100 separate criminal offences.

The UCR Survey classifies incidents according to the most serious offence (MSO) occurring in the incident (generally the offence which carries the longest maximum sentence under the *Criminal Code of Canada*). In categorizing incidents, violent offences always take precedence over non-violent offences. For example, an incident involving both a breaking and entering offence and an assault is counted as an incident of assault. As a result of the MSO scoring rule, less serious offences are under-counted by the UCR Survey.

#### 1.3 Revised (Incident-based) UCR Survey

Extensive re-development work was initiated in 1984 in order to expand the information collected from the UCR Survey. The Revised UCR Survey allows detailed examinations of accused and victim characteristics (e.g., age, sex, accused-victim relationship, level of injury and weapon causing injury), as well as characteristics of the incident itself (e.g., location, targets of violations, secondary violations, the presence of weapons, property type damaged or stolen, date and time). The survey generates a rich micro-database where incident, accused and victim variables can be linked and analyzed. This alternative method of data collection in which a separate statistical record is created for each criminal incident is known as an "incident-based" reporting system. Research questions and issues that previously could only be addressed through small sample surveys or case studies can now be undertaken using data from the Revised UCR Survey.

Coverage will continue to grow as more police agencies convert to the Revised UCR Survey. The first police respondents to report to the Revised UCR Survey were the Niagara Regional Police and Fredericton Police who began collecting incident-based data in 1988. By the end of 1998, 169 police agencies, representing 46% of the national volume of reported crime, were responding to the new Survey (see Table 4.1 for a list of Revised UCR Survey respondents).

#### 1.4 Homicide Survey

In addition to the two UCR surveys, the CCJS collects detailed information on all homicide offences in Canada through the Homicide Survey. The Homicide Survey has been the primary mechanism for the collection of national homicide statistics since 1961. It provides detailed information about each homicide occurring in Canada, as well as the characteristics of the victims and the accused.

Homicide statistics are collected by the Homicide Survey as well as by both the aggregate and incident-based UCR surveys. Specific research queries regarding homicide occurrences and their circumstances are best addressed through the Homicide Survey which offers a greater range of variables than either of the UCR surveys.

#### 1.5 Police Administration Survey

Another survey undertaken by the CCJS is the Police Administration Survey. In operation since 1962 and revised in 1986, this Survey collects information on police personnel and expenditures from all municipal and provincial police forces, as well as the RCMP. Personnel data are available by type of personnel (police, special constables, civilians) and by gender. Police expenditure information is available by major financial category (e.g., salaries, wages and benefits, other operating costs and total operating expenditures). Two reports are produced annually from the Police Administration Survey: Police Personnel and Expenditures in Canada (Cat. no. 85F0019XPE) and Crime and Police Resources in Canadian Municipalities (Cat. no. 85-223-XPE).

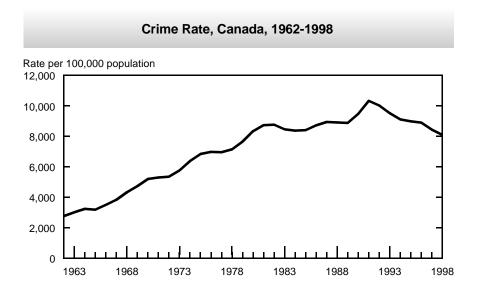
#### 1.6 Victimization Surveys

Criminal victimization surveys are undertaken by Statistics Canada on a cyclical basis to produce data which supplement official police statistics (UCR data). Statistics Canada conducted a victimization survey as part of the General Social Survey in 1988. The survey was repeated in 1993 and the results from the 1999 Survey are scheduled for release in Spring 2000. Victimization surveys contain information on a greater number of criminal incidents than the UCR system since victims are asked to describe all incidents: those incidents which were reported to the police as well as those which were not reported. However, victimization surveys by their nature exclude the collection of information on homicide, "victimless" crimes (prostitution, drugs, and gambling), crimes committed against commercial or public property, and crimes committed against children. In general, the relationship between victimization survey results and official police statistics in measuring the real incidence of crime in society is still being defined; however, these two survey methods produce complementary statistical perspectives on the same general phenomenon of crime.

## Chapter 2

#### Overview of Crime in Canada, 1998

The crime rate, based on crimes reported by police, fell for the seventh consecutive year in 1998. The 4.1% drop resulted in the lowest rate in almost 20 years. Most crimes declined in 1998, including homicide, attempted murder, sexual assault, robbery, break and enter, motor vehicle theft and impaired driving. Among the few crimes showing an increase were drug offences (+6.0%) and prostitution (+1.7%).



#### **Interpreting Police-reported Crime Data**

The Canadian Centre for Justice Statistics (CCJS) collects crime data from police forces according to a nationally approved set of rules and definitions. However, many factors could influence official crime statistics. These include reporting by the public to the police, reporting by police to the CCJS and the impact of new initiatives such as changes in legislation, policies or enforcement practices.

Many factors point to the conclusion that crime rates have declined in recent years in most of Canada and in many other industrialized countries. First, the recent declines have been seen in most provinces and in the vast majority of Canada's metropolitan areas. Second, declines have been seen in serious crimes such as homicide and robbery, which are less prone to non-reporting. Third, victimization surveys, which measure the public's experiences as victims of crime regardless of whether the incidents were reported to police, have confirmed these recent declines. Fourth, similar trends are being seen in most other industrialized parts of the world, including the United States.

There are no simple reasons why crime is down, but there are many possible explanations. One common explanation is changing demographics. Canada's population is ageing. The population aged 55 and over, an age group characterized by very low involvement in crime, is increasing every year. Furthermore, the proportion of young people aged 15 to 24, those most prone to criminal activity, has been declining for many years. This reduction has coincided with the decline in crime rates seen since the early 1990s. However, while this age group began to decline in 1978, the crime rate was still increasing until 1991.

All this seems to indicate that there are other factors to explain the decreasing crime rate. Some of these factors may be the unemployment rate, changing family structures, education levels and drug use.

#### Using CMAs to report urban crime

Crime data for major urban areas are presented in this report according to census metropolitan areas (CMAs). CMAs are used to improve the comparability of crime rates among major cities by ensuring that a comparable mix of urban, suburban and rural areas are included for each metropolitan area. Usually more than one police service is responsible for enforcing the law within the boundaries of a CMA.

Since peaking in 1991, the national crime rate has declined 21.7%. However, this rate is still almost double that of 30 years ago. Of the 2.5 million incidents reported in 1998, 12% were violent crimes, 56% were property crimes, and the remaining 32% were other Criminal Code offences.

Most provinces and territories followed the national trend, with the largest declines seen in Yukon, Prince Edward Island and Ontario. Only the Northwest Territories, Newfoundland, and Saskatchewan reported an increase.

The highest crime rates were found in the territories and in the Western provinces. Saskatchewan, where crime rates have been rising since 1994, now has the highest rate among the provinces, followed by British Columbia. Newfoundland continues to have the lowest crime rate.

#### Violent crime declining since 1992

The rate for violent crimes was down 1.5% in 1998, the sixth consecutive annual decline. Police reported slightly less than 300,000 violent crimes, the majority of which (62%) were common assault, the least serious assault category.

The largest declines in violent crime were in Yukon, Nova Scotia, Newfoundland and Manitoba. Saskatchewan and Quebec reported the largest increases. Among the provinces, Manitoba and Saskatchewan reported the highest violent crime rates, while Quebec and Prince Edward Island recorded the lowest rates.

#### Nunavut: A similar crime profile to other territories

Crime rates in the Northwest Territories and the Yukon are usually higher than those in the provinces. On April 1st, 1999, Nunavut, which comprises the eastern part of the old Northwest Territories, officially became a Canadian territory. It is possible to derive crime statistics for Nunavut and the new Northwest Territories previous to 1999. The table below shows those statistics for the period 1994 to 1998 according to the 1999 boundaries. Yukon is also included for comparison purposes. Although populations in the three territories are lower than 100,000, rates are based on this number for comparability purposes with provinces.

In general, crime rates reported in the region that now forms Nunavut are comparable to those of the two other territories. In 1998, Nunavut reported a violent crime rate higher than both the Yukon and the Northwest Territories, while their property crime rate was lower. The overall crime rate in Nunavut has been declining since 1995, mainly due to a downward trend in property offences.

#### Crime Rates in Territories, Canada, 1994-1998

	1994	1995	1996	1997	1998	% Change 1997-1998	% Change 1994-1998
Violent Crime - Total							
Nunavut (Eastern Arctic)	6,531	5,636	5,591	5,662	5,879	4%	-10%
Northwest Territories (Western Arctic)	4,826	4,665	4,579	5,354	5,063	-5%	5%
Yukon	2,719	3,228	3,131	3,266	2,904	-11%	7%
Property Crime - Total							
Nunavut (Eastern Arctic)	7,000	7,616	6,973	5,604	4,977	-11%	-29%
Northwest Territories (Western Arctic)	7,373	7,576	7,533	6,727	7,022	4%	-5%
Yukon	8,503	8,939	8,188	8,139	6,982	-14%	-18%
Other Criminal Code Offences							
Nunavut (Eastern Arctic)	9,980	11,240	9,813	9,488	9,660	2%	-39
Northwest Territories (Western Arctic)	12,609	11,267	9,806	10,998	12,939	18%	3%
Yukon	7,934	7,557	8,410	9,396	8,139	-13%	3%
Criminal Code excluding Traffic - Total							
Nunavut (Eastern Arctic)	23,510	24,492	22,377	20,754	20,517	-1%	-13%
Northwest Territories (Western Arctic)	24,808	23,508	21,919	23,079	25,024	8%	1%
Yukon	19,157	19,724	19,729	20,801	18,025	-13%	-6%

All major categories of violent crime remained stable or decreased in 1998. The homicide rate, which includes first- and seconddegree murder, manslaughter and infanticide, dropped 6.2%, reaching its lowest level since 1968. The 555 homicides were 31 fewer than in 1997. The homicide rate has generally been declining since the mid-1970s. The rate of attempted murder also dropped in 1998 (-15.5%), continuing to follow the trend for homicide.

The rate of sexual assault declined for the fifth straight year, down 6.6% from 1997. Of the just over 25,000 incidents of sexual assault reported by police in 1998, the vast majority (97%) were classified as level I, the category of least physical injury to the victim. The rate of assault remained stable, as it has since 1995. The robbery rate decreased for the second straight year (-3.1%).

Rates of violent crime declined in 15 of the 25 census metropolitan areas (CMAs) in 1998. The largest declines were in Halifax, Québec and Winnipeg, while the largest increases were in Windsor, Kitchener and Montréal.

Thunder Bay and Regina continued to report the highest rates of violent crime, while the lowest were reported in Sherbrooke and Québec. Homicide rates were highest in Regina and Halifax and lowest in Trois-Rivières and Saint John.

#### Selected Criminal Incidents Reported by Police, Canada

	1998		Percent change
	Number	Rate*	in rate * 1997-1998
Violent crime - Total	295,369	975	-1.5
Homicide	555	1.8	-6.2
Attempted murder	738	2.4	-15.5
Assault (levels 1, 2, 3)	223,260	737	-0.6
Other assault	12,090	40	1.4
Sexual assault (levels 1,2,3)	25,493	84	-6.6
Other sexual offences	3,459	11	-6.2
Abduction	822	2.7	-17.4
Robbery	28,952	96	-3.1
Property crime - Total	1,375,881	4,541	-6.7
Break & enter	350,176	1,156	-7.1
Motor vehicle theft	165,799	547	-7.3
Theft over \$5,000	23,834	79	-1.8
Theft \$5,000 and under	712,764	2,352	-6.9
Possession of stolen goods	28,733	95	-4.5
Fraud	94,575	312	-3.4
Other Criminal Code - Total	783,631	2,586	-0.3
Mischief	325,884	1,076	-5.6
Bail violation	72,451	239	2.0
Disturbing the peace	64,995	215	11.5
Offensive weapons	16,735	55	2.9
Prostitution	5,985	20	1.7
Arson	12,952	43	1.0
Other	284,629	939	2.9
TOTAL CRIMINAL CODE (Excluding traffic)	2,454,881	8,102	-4.1

<sup>\*</sup> Rates are based on 100,000 population

#### Fewer incidents involved firearms

Robberies committed with a firearm have decreased steadily since 1991, including a 3.5% drop in 1998. Robberies with a firearm accounted for 18% of all robberies in 1998, down from 25% ten years ago, and 37% 20 years ago.

Data from a sample of 94 police services, including Toronto, Montréal and Vancouver, indicate that the presence of firearms in violent crime has declined steadily over the last five years, from 6.5% of all violent incidents in 1994 to 4.8% in 1998.

#### Property crime down for seventh consecutive year

The property crime rate fell 6.7% in 1998, continuing the general decline since 1991. Property crimes dropped in all provinces and territories except Newfoundland. All major categories of property crime decreased in 1998.

Break-ins accounted for about one-quarter of the 1.4 million police-reported incidents involving property in 1998. The rate of residential break-ins dropped for the second straight year, down 6.4% from 1997. Business break-ins fell 9.2%.

After growing steadily for more than a decade, the rate of motor vehicle theft declined for the second consecutive year (-7.3%). However, the rate still remains almost 60% higher than a decade earlier. Police reported just over 165,000 stolen vehicles in 1998, an average of about 450 per day. The theft of trucks, minivans and sport-utility vehicles decreased for the first time in 15 years.

Property crime rates dropped in 21 of the 25 CMAs, with the largest decreases in Toronto and London. The largest increases were reported in St. John's and Halifax.

The latest drop in Toronto gives it the lowest property crime rate of all 25 CMAs, followed by Saint John. Regina, which reported the highest rates of both break and enter and motor vehicle theft, continued to show the highest property crime rate, followed by Vancouver.

#### Impaired driving continues to decline

The rate of persons charged with impaired driving has been declining since the early 1980s. This trend continued in 1998, with a further 3.3% drop. Of the approximately 70,000 persons charged with this offence, 103 were charged with impaired driving causing death, six fewer than in 1997. This number has generally been declining since 1989 when 183 people were charged with impaired driving causing death.

#### Youth crime continues to decrease

Almost 107,000 youths aged 12 to 17 were charged by police in 1998. The youth crime rate, as measured by the number of youths charged per 100,000 youths, has been dropping since 1991, including a 4.0% decrease in 1998.

Youth crime continues to be more property-oriented than crimes committed by adults. Violent crimes accounted for 20% of youth crime compared with 29% of all crimes committed by adults.

The rate for youths charged with violent crimes fell marginally (-0.6%) for the third year in a row, following drops of 2.4% in 1997 and 0.9% in 1996. Despite these recent declines, the 1998 youth violent crime rate was still 77% higher than a decade ago.

Among violent crimes, the rate of youths charged dropped for robbery (-6.3%) and sexual assault (-4.2%), while it increased for homicide (+3.2%) and assault (+0.9%). There were 56 youths charged with homicide, two more than in 1997 and slightly higher than the average of 51 seen over the past decade.

Over the past decade, the violent crime rate of female youths has increased twice as fast as for male youths. In 1998, the rate of male youths charged with violent crime decreased slightly (-0.9%) while that for female youths remained unchanged. The rate of female youths charged with violent crime is still much lower (474 per 100,000 population) than that for male youths (1,310).

The youth crime rate is generally measured using the number of youths charged by police. With the increasing use of diversion for many first-time, non-violent offenders, it is important to also examine the trend in youths not formally charged by police. While not all police services provide these statistics, those that do so show that the number of youths not formally charged has also been declining in recent years.

#### Crime Rates by Province/Territory

	Violent crime		Prop	erty crime	Total Criminal Code		
	1998 rate*	% change in rate 1997-1998	1998 rate	% change in rate 1997-1998	1998 rate	% change in rate 1997-1998	
Newfoundland	893	-7.8	2.666	2.8	5,803	2.7	
Prince Edward Island	729	0.1	2.747	-13.7	6,277	-7.9	
Nova Scotia	980	-11.0	4,062	-0.2	8,140	-3.6	
New Brunswick	881	1.8	2,813	-8.0	6,196	-1.3	
Québec	643	2.6	4,075	-6.1	6,424	-4.8	
Ontario	893	-1.4	3,864	-9.2	7,020	-5.8	
Manitoba	1,606	-6.7	5,160	-5.6	10,614	-3.5	
Saskatchewan	1,588	2.9	6,080	-2.3	12,403	2.2	
Alberta	1,084	1.0	4,922	-2.4	9,043	-1.6	
British Columbia	1,344	-3.8	7,178	-7.6	12,141	-4.8	
Yukon	2,904	-11.1	6,982	-14.2	18,025	-13.3	
Northwest Territories	5,386	-1.6	6,222	-1.2	23,266	4.9	
Canada	975	-1.5	4,541	-6.7	8,102	-4.1	

<sup>\*</sup> Rates are based on 100,000 population

### Crime Rates for Census Metropolitan Areas

	Viol	ent crime	Prope	Property crime		Total Criminal Code	
	1998 rate*	% change in rate* 1997-1998	1998 rate*	% change in rate* 1997-1998	1998 rate*	% change in rate * 1997-1998	
Regina	1,649	0.8	8,950	-1.9	14,785	2.0	
Vancouver	1,170	-5.2	8,239	-7.4	12,142	-4.9	
Saskatoon	1,407	2.4	6,311	-7.6	11,777	-1.3	
Victoria	1,340	-4.1	6,024	-3.9	11,380	-1.3	
Thunder Bay	1,740	-3.3	4,858	-9.8	10,379	-7.0	
Winnipeg	1,299	-10.8	5,717	-4.3	9,952	-3.2	
Halifax	996	-12.5	5,929	4.6	9,628	0.0	
Edmonton	996	2.0	4,984	-5.5	8,736	-4.4	
London	895	1.8	4,918	-14.3	8,284	-10.3	
Windsor	918	7.2	4,236	-10.0	7,892	-5.5	
Calgary	849	0.4	5,254	-1.7	7,813	-1.8	
Montréal	827	4.9	4,922	-6.8	7,779	-4.8	
Ottawa <sup>1</sup>	879	-2.6	4,593	-11.0	7,672	-7.9	
St. Catharines-Niagara	641	-5.1	4,328	-6.9	7,465	-3.4	
St. John's	968	-3.6	4,251	6.1	7,385	5.8	
Sudbury	883	-1.9	4,276	-8.0	7,102	-6.4	
Saint John	1,116	1.5	3,399	-6.9	7,080	0.6	
Hamilton	1,025	-7.3	3,958	-7.5	7,074	-4.5	
Kitchener	797	6.8	4,295	3.1	6,849	3.5	
Hull <sup>2</sup>	701	-6.5	4,089	-9.1	6,715	-9.9	
Trois-Rivières	492	1.9	4,103	-5.6	6,374	-6.9	
Chicoutimi-Jonquière	571	-5.1	4,309	-11.0	6,311	-10.3	
Sherbrooke	411	-1.7	4,023	0.3	5,929	-0.7	
Toronto	836	-2.2	3,354	-14.8	5,839	-11.0	
Québec	456	-11.4	3,511	-8.3	5,348	-8.7	

<sup>\*</sup> Rates are based on 100,000 population

Ottawa represents the Ontario part of the Ottawa-Hull CMA
Hull represents the Quebec part of the Ontario-Hull CMA

# **Chapter 3**

# Aggregate Crime Statistics – Census (100% coverage)

The following tables are based on aggregate UCR Survey data. Coverage in terms of police departments complying with the survey is virtually 100%.

Table 3.1 Police Reported Crime<sup>1</sup>, Canada, 1962-1998

	D	Vio	lent Crime		Prop	erty Crime		Other (	Criminal Co	ode		Total	
Year	Population (′000)	Total	Rate <sup>2</sup>	% Change in Rate	Total	Rate <sup>2</sup>	% Change in Rate	Total	Rate <sup>2</sup>	% Change in Rate	Total	Rate <sup>2</sup>	% Change in Rate
1000	22 222 4	205.240	075	4.5	4 075 004	4.544	. 7	700 (04	0.507	0.0	0.454.004	0.100	4.4
1998	30,300.4	295,369	975	-1.5	1,375,881	4,541	-6.7	783,631	2,586	-0.3	2,454,881	8,102	-4.1
1997 <sup>r</sup>	30,004.0	296,890	990	-1.1	1,459,536	4,864	-7.6	778,340	2,594	-2.1	2,534,766	8,448	-5.2
1996	29,671.9	296,746	1,000	-0.7	1,561,811	5,264	-0.4	786,336	2,650	-1.9	2,644,893	8,914	-1.0
1995	29,353.9	295,702	1,007	-3.7	1,550,725	5,283	0.6	793,227	2,702	-4.1	2,639,654	8,993	-1.3
1994	29,036.0	303,745	1,046	-3.2	1,524,519	5,250	-5.8	817,945	2,817	-2.2	2,646,209	9,114	-4.4
1993	28,703.1	310,201	1,081	-0.3	1,599,037	5,571	-5.6	826,388	2,879	-5.6	2,735,626	9,531	-5.0
1992+	28,376.6	307,512	1,084	2.3	1,674,773	5,902	-4.2	865,696	3,051	-2.3	2,847,981	10,036	-3.0
1991+	28,030.9	296,962	1,059	8.9	1,726,769	6,160	9.8	875,257	3,122	7.7	2,898,988	10,342	9.0
1990	27,700.9	269,503	973	6.8	1,554,348	5,611	6.1	803,342	2,900	7.8	2,627,193	9,484	6.7
1989	27,286.2	248,579	911	5.0	1,443,048	5,289	-2.8	734,309	2,691	3.0	2,425,936	8,891	-0.3
1988	26,798.3	232,606	868	4.6	1,457,361	5,438	-2.1	700,040	2,612	1.5	2,390,007	8,919	-0.4
1987	26,449.9	219,381	829	5.6	1,468,591	5,552	0.0	680,984	2,575	7.6	2,368,956	8,956	2.6
1986	26,100.6	204,917	785	6.9	1,448,550	5,550	1.8	624,282	2,392	7.4	2,277,749	8,727	3.7
1985	25,842.6	189,822	735	4.8	1,408,717	5,451	-0.9	575,636	2,227	1.9	2,174,175	8,413	0.3
1984	25,607.6	179,397	701	3.1	1,408,663	5,501	-1.9	559,597	2,185	0.1	2,147,657	8,387	-1.0
1983	25,367.0	172,315	679	1.2	1,422,703	5,608	-4.0	553,615	2,182	-3.5	2,148,633	8,470	-3.5
1982	25,117.4	168,646	671	2.7	1,466,923	5,840	1.4	568,099	2,262	-2.6	2,203,668	8,773	0.4
1981	24,820.4	162,228	654	2.8	1,429,520	5,759	5.8	576,453	2,322	2.6	2,168,201	8,736	4.7
1980	24,516.3	155,864	636	4.3	1,334,619	5,444	11.0	554,916	2,263	5.1	2,045,399	8,343	8.8
1979	24,202.2	147,528	610	5.1	1,186,697	4,903	7.1	521,046	2,153	7.9	1,855,271	7,666	7.2
1978	23,964.0	138,972	580	1.4	1,097,242	4,579	2.5	478,083	1,995	3.2	1,714,297	7,154	2.6
1977	23,726.3	135,745	572	-2.0	1,059,688	4,466	-1.5	458,587	1,933	3.5	1,654,020	6,971	-0.2
1976	23,449.8	136,935	584	-0.2	1,062,952	4,533	8.0	437,817	1,867	5.6	1,637,704	6,984	1.9
1975	23,142.3	135,424	585	5.9	1,041,036	4,498	8.4	409,345	1,769	5.1	1,585,805	6,852	7.3
1974	22,808.4	126,053	553	5.6	946,793	4,151	12.1	384,039	1,684	8.9	1,456,885	6,387	10.6
1973	22,493.8	117,764	524	5.3	833,148	3,704	1.9	347,643	1,546	26.3	1,298,555	5,773	7.8
1972	22,219.6	110,468	497	1.0	807,468	3,634	-0.4	271,869	1,224	4.6	1,189,805	5,355	0.8
1971	21,962.1	108,095	492	2.4	801,379	3,649	3.8	256,984	1,170	-3.9	1,166,458	5,311	1.9
1970	21,297.0	102,361	481	6.2	748,519	3,515	12.6	259,189	1,217	4.6	1,110,069	5,212	10.0
1969	21,001.0	95,084	453	7.1	655,304	3,120	10.4	244,402	1,164	7.1	994,790	4,737	9.3
1968	20,701.0	87,544	423	11.0	584,996	2,826	13.8	224,990	1,087	10.3	897,530	4,336	12.6
1967	20,378.0	77,614	381	9.9	506,151	2,484	10.0	200,803	985	8.7	784,568	3,850	9.6
1966	20,014.9	69,386	347	15.9	451,980	2,258	8.0	181,443	907	12.0	702,809	3,511	9.8
1965	19,644.0	58,780	299	5.4	410,688	2,091	-2.6	158,950	809	-0.7	628,418	3,199	-1.4
1964	19,291.0	54,769	284	13.8	414,048	2,146	4.9	157,221	815	12.3	626,038	3,245	7.4
1963	18,931.0	47,229	249	13.0	387,517	2,047	8.2	137,359	726	10.1	572,105	3,022	9.0
1962	18,583.0	41,026	221		351,483	1,891		122,477	659		514,986	2,771	

Sources: Uniform Crime Reporting Survey, Canadian Centre for Justice Statistics.
Statistics Canada, Census and Demographic Statistics, Population Estimates Section.

Statistics Canada, Census and Demographic Statistics, Population Estimates Section.

Excludes traffic offences.

Rates are calculated based on 100,000 population. Percentage change in rate is based on rate from previous year.

Estimates of population used: Revised intercensal estimates for 1962 to 1990, final updated postcensal estimates for 1991 to 1995, final updated postcensal estimates for 1991 and 1998.

Due to changes in counting procedures for Metro Toronto as of 1992, caution should be used when calculating year-to-year changes between 1991 and 1992 for Canada, Ontario and Toronto.

Revised Data.

Table 3.2 Crime<sup>1</sup> in Census Metropolitan Areas (CMAs), 1998

Census Metropolitan Area	Population	Viol Crir		Prop Crir		Oth Crimina		Criminal Code Total	
		Number	Rate <sup>2</sup>	Number	Rate <sup>2</sup>	Number	Rate <sup>2</sup>	Number	Rate <sup>2</sup>
Population 500,000 +									
Toronto, Ont.	4,594,880	38,392	836	154,126	3,354	75,764	1,649	268,282	5,839
Montréal, Que.	3,428,304	28,358	827	168,746	4,922	69,578	2,030	266,682	7,779
Vancouver, B.C.	1,995,927	23,352	1,170	164,446	8,239	54,554	2,733	242,352	12,142
Ottawa-Hull	1,056,748	8,836	836	47,249	4,471	22,547	2,134	78,632	7,441
Edmonton, Alta.	917,536	9,139	996	45,733	4,984	25,284	2,756	80,516	8,775
Calgary, Alta.	907,112	7,700	849	47,659	5,254	15,516	1,710	70,875	7,813
Québec, Que.	687,155	3,131	456	24,123	3,511	9,493	1,381	36,747	5,348
Winnipeg, Man.	676,432	8,786	1,299	38,672	5,717	19,859	2,936	67,317	9,952
Hamilton, Ont.	658,618	6,749	1,025	26,067	3,958	13,776	2,092	46,592	7,074
Population 250,000 - 499,999 <sup>3</sup>									
Kitchener, Ont. <sup>4</sup>	433,354	3,452	797	18,614	4,295	7,615	1,757	29,681	6,849
St. Catharines-Niagara, Ont.4	422,036	2,705	641	18,266	4,328	10,534	2,496	31,505	7,465
London, Ont.	418,180	3,741	895	20,566	4,918	10,334	2,471	34,641	8,284
Halifax, N.S.	347,984	3,467	996	20,633	5,929	9,403	2,702	33,503	9,628
Victoria, B.C.	318,124	4,263	1,340	19,165	6,024	12,776	4,016	36,204	11,380
Windsor, Ont.	296,726	2,723	918	12,569	4,236	8,126	2,739	23,418	7,892
Population 100,000 - 249,999									
Saskatoon, Sask.	229,302	3,227	1,407	14,472	6,311	9,307	4,059	27,006	11,777
Regina, Sask.	199,539	3,290	1,649	17,858	8,950	8,354	4,187	29,502	14,785
St. John's, Nfld.	173,586	1,680	968	7,379	4,251	3,760	2,166	12,819	7,385
Chicoutimi-Jonquière, Que.4	146,691	838	571	6,321	4,309	2,099	1,431	9,258	6,311
Sudbury, Ont.	163,313	1,442	883	6,983	4,276	3,174	1,944	11,599	7,102
Sherbrooke, Que.	152,655	628	411	6,141	4,023	2,282	1,495	9,051	5,929
Trois-Rivières, Que.	142,448	701	492	5,844	4,103	2,535	1,780	9,080	6,374
Saint John, N.B.	127,280	1,421	1,116	4,326	3,399	3,265	2,565	9,012	7,080
Thunder Bay, Ont.	128,607	2,238	1,740	6,248	4,858	4,862	3,781	13,348	10,379

urce: Uniform Crime Reporting Survey, Canadian Centre for Justice Statistics.
Report entitled Annual Demographic Statistics, 1998, Demography Division, Statistics Canada.
Excludes traffic incidents.

Rates are calculated on the basis of 100,000 population. The population estimates come from the Annual Demographic Statistics, 1998 report, produced by Statistics Canada, Demography Division. As of July 1, updated postcensal estimates for 1998.

The Oshawa Census Metoroplitan Area (CMA) is excluded from this table due to methodological concerns with the matching of the police agency jurisdictional boundaries and the CMA boundaries.

CMA populations were adjusted to follow policing boundaries.

Table 3.3 Police Reported Incidents, by Most Serious Offence, Canada and the Provinces/Territories, 1998

CANADA population: 30,300,422	Actual Number <sup>1</sup>	Rate <sup>2</sup>		Offences Cleare	ed	Adults C	harged <sup>4</sup>	Youths C	harged <sup>4</sup>
Most Serious Offence	Number		By Charge	Other- wise	Clearance Rate <sup>3</sup>	Male	Female	Male	Female
First degree murder	285	1	146	40	65.3	144	14	16	2
Second degree murder	214	1	188	6	90.7	168	35	30	-
Manslaughter	52		47	1	92.3	50	3	8	-
Infanticide Homicide - Total	4 555	2	3 <b>384</b>	- 47	75.0 <b>77.7</b>	362	3 <b>55</b>	54	2
Attempted Murder	738	2	523	34	75.5	476	64	72	3
Sexual assault	24,745	82	10,674	4,870	62.8	7,505	129	1,348	46
Sexual assault with weapon	529	2	254	46	56.7	227	3	35	2
Aggravated sexual assault	219	1	146	38	84.0	122	5	7	-
Sexual Assault - Total	25,493	84	11,074	4,954	62.9	7,854	137	1,390	48
Assault	183,440	605	81,503	59,898	77.1	58,151	10,147	7,563	3,805
Assault with weapon/causing bodily harm	37,209	123	23,532	5,101	77.0	16,501	3,145	3,247	904
Aggravated assault	2,611	9	1,913	146	78.9	1,482	258	250	61
Unlawfully causing bodily harm	2,339	8	1,704	318	86.4	1,246	182	210	87
Discharge firearm with intent	196	1	103	18	61.7	55	3	23	1
Police	5,923	20	5,417	342	97.2	3,440	804	307	164
Other peace-public officers	844	3	736	62	94.5	464	73	63	27
Other assaults	2,788	9 <b>777</b>	1,384	730 <b>66,615</b>	75.8 <b>77.7</b>	797	120	120	24 5 073
Non-Sexual Assault - Total	235,350	777	116,292	,		82,136	14,732	11,783	5,073
Other Sexual Offences	3,459	11	1,833	651	71.8	870	23	139	4
Abduction of person < 14	250	1	55	44	39.6	27	22	4	-
Abduction of person < 16	84		17	10	32.1	12	3	2	-
Abduct contravening custody order	308	1	97	124	71.8	42	52	-	-
Abduction no custody order	180	1	54	46	55.6	26	11	2	-
Abduction - Total	822	3	223	224	54.4	107	88	8	-
Robbery with firearms	5,348	18	1,566	211	33.2	1,197	62	316	25
With other offensive weapons	10,318	34	3,075	323	32.9	2,068	218	1,159	150
Other robbery Robbery - Total	13,286 <b>28,952</b>	44 <b>96</b>	3,743 <b>8,384</b>	724 <b>1,258</b>	33.6 <b>33.3</b>	2,420 <b>5,685</b>	258 <b>538</b>	1,572 <b>3,047</b>	347 <b>522</b>
Crimes of Violence - Total	295,369	975	138,713	73,783	71.9	97,490	15,637	16,493	5,652
			-			-		-	
Business premises	92,368	305	9,610	4,292	15.1	7,491	314	3,786	326
Residence	220,889	729	23,066	13,800	16.7	13,612	1,118	9,150	1,090
Other Breaking and Entering - Total	36,919 <b>350,176</b>	122 <b>1,156</b>	2,901 <b>35,577</b>	1,776 <b>19,868</b>	12.7 <b>15.8</b>	1,797 <b>22,900</b>	67 <b>1,499</b>	1,514 <b>14,450</b>	105 <b>1,521</b>
Automobiles	101,889	336	8,500	4,672	12.9	4,775	441	3,500	613
Trucks Materials	50,355	166	3,672 355	1,956 205	11.2 11.7	2,255 177	152	1,214 162	222
Motorcycles Other	4,778 8,777	16 29	861	551	16.1	548	4 29	413	3 45
Motor Vehicle Theft - Total	165,799	547	13,388	7,384	12.5	7,755	626	5,289	883
Bicycles	950	3	35	132	17.6	17	1	19	1
From motor vehicles	7,505	25	281	371	8.7	192	6	107	12
Shoplifting	817	3	295	220	63.0	153	62	75	34
Other	14,562	48	1,885	1,013	19.9	1,292	365	199	37
Theft Over \$5,000 - Total	23,834	79	2,496	1,736	17.8	1,654	434	400	84
Bicycles	68,973	228	1,496	2,926	6.4	635	35	721	29
From motor vehicles	286,118	944	8,008	6,963	5.2	4,392	230	2,472	127
Shoplifting	91,090	301	53,629	23,761	85.0	29,314	16,294	8,611	6,570
Other	266,583	880	21,868	25,880	17.9	11,241	2,947	4,586	1,178
Theft \$5,000 and Under - Total	712,764	2,352	85,001	59,530	20.3	45,582	19,506	16,390	7,904
Have Stolen Goods - Total	28,733	95	23,103	2,793	90.1	13,232	2,106	4,258	919
Cheques	33,252	110	15,332	6,868	66.8	5,850	2,832	288	136
	18,462	61	7,360	2,025	50.8	3,434	1,120	398	188
Credit Cards Other Fraud - Total	42,861 <b>94,575</b>	141 <b>312</b>	17,476 <b>40,168</b>	7,542 <b>16,435</b>	58.4 <b>59.8</b>	8,583 <b>17,867</b>	3,526 <b>7,478</b>	621 <b>1,307</b>	318 <b>642</b>

Table 3.3 Police Reported Incidents, by Most Serious Offence, Canada and the Provinces/Territories, 1998 - Continued

Most Serious Offence	IADA ulation: 30,300,422	Actual Number <sup>1</sup>	Rate <sup>2</sup>	(	Offences Clear	ed	Adults C	harged <sup>4</sup>	Youths (	Charged <sup>4</sup>
Procuring 389 1 1 228 35 93 190 110 110 110		Number					Male	Female	Male	Female
Procuring 1 389 1 1 328 35 93.3 190 110 110 110	ydy house	328	1	186	19	62.5	205	458	-	4
Prostitution - Total 5,985 20 5,069 521 93.4 2,660 3,086 1		389	1	328	35	93.3			1	11
Patricip House									18	155
Garning brause   160			20		521				19	170
Differ									- 1	- 1
Caming and Betting - Total									3	1
Prohibited weapons   2,935   10									4	2
Restricted weapons   1,6660   5   820   323   68.6   607   52   5   Other   11,479   38   5,774   2,776   74.5   3,333   266   1,01 Offensive Weapons - Total   16,735   55   8,239   4,219   74.4   5,044   439   1,33	losives	655	2	107	135	36.9	68	2	32	2
Other Others we who are a series of the control of	•								239	27
Offensive Weapons - Total 16,735 55 8,299 4,219 74.4 5,044 439 1,33 Arson 12,952 43 1,247 1,235 19.2 6.17 143 45 Ball vilolations 72,451 239 70,684 3,224 102.1 35,189 7,205 6,66 Counterfeiting gurency 39,787 131 1,022 553 4.0 6.40 128 Disturbing the peace 64,995 215 4,824 34,109 59.9 3,411 593 47 Disturbing the peace 64,995 215 4,824 34,109 59.9 3,411 593 47 Disturbing the peace 7,7126 24 1,499 1,354 40.0 1,269 114 9 Disturbing marks 584 2 166 102 45.9 132 26 Disturbing marks 584 2 166 102 45.9 132 26 Disturbing the peace officer 8,302 27 7,372 618 96.2 4,120 813 47 Prisoner unlawfully allarge 3,564 12 3,102 314 95.8 2,188 188 44 Disturbing to the peace officer 8,302 27 7,372 618 96.2 4,120 813 47 Prisoner unlawfully allarge 3,564 12 3,102 314 95.8 2,188 188 44 Disturbing to the peace officer 8,302 27 7,372 618 96.2 4,109 135 49.0 424 20.0 10.0 10.0 10.0 10.0 10.0 10.0 10.0									55	2
Arzon Balti vlolations Arzon A									1,011 <b>1,337</b>	91 <b>122</b>
Ball violations 72.451 239 70,684 3,274 102.1 35.189 7.205 6.66 counterfeiting currency 39,787 131 1,022 563 4.0 640 128 11 10 15turbing the peace 64,995 215 4,824 34,109 59,9 3,411 593 47 102 indecent acts 7,126 24 1,499 1,354 40.0 1,269 114 99 1,001 66 1,232 127 71.5 96.0 57 11 100 100 100 100 100 100 100 100 100	•								450	69
Counterfelling currency 39,787 131 1,022 563 4,0 640 640 128 111 593 47 Escape custody 3,010 10 2,230 246 82,3 840 70 1,029 114 9 1,034 400 1,269 114 9 1,061 1162 117 117 119 10 10 1,223 117 117 119 10 10 1,223 117 117 119 10 10 1,223 117 117 119 10 10 11,223 117 117 119 10 10 11,223 117 117 119 10 10 11,223 117 117 119 10 10 11,223 117 117 119 10 10 11,223 117 117 119 10 10 117 10 10 10 117 10 10 117 10 10 117 10 10 117 10 10 117 10 10 117 10 10 117 10 10 117 10 10 10 117 10 10 10 117 10 10 10 117 10 10 10 117 10 10 10 117 10 10 10 10 10 10 10 10 10 10 10 10 10		·							6,669	2,717
Sexage custory   3,010   10   2,230   246   82.3   840   70   102   102   106cent acts   7,126   24   1,499   135.4   400   1,269   114   99   105   400   126   126   127   17.5   960   57   11   126   127   17.5   960   57   11   126   127   17.5   960   57   11   126   127   17.5   960   57   11   126   127   17.5   960   57   11   126   127   17.5   960   57   11   126   127   17.5   960   57   11   126   127   17.5   960   57   11   126   127   17.5   960   57   11   127   128   128   188   144   128   12		39,787			563	4.0		128	119	28
Indecent airs	9 .								470	135
Kidnapping 1,901 6 1,232 127 71,5 960 57 11 Public morals 584 2 166 102 45.9 132 26 Obstruct peace officer 8,302 27 7,372 618 96.2 4,120 813 47 Prespore unlawfully at large 18,502 27 7,372 618 96.2 4,120 813 47 Prespore unlawfully at large 18,504 12 3,102 314 96.8 2,188 188 44 Prespore unlawfully at large 18,504 17 865 1,062 38.5 504 24 20 Mischief 325,864 1,076 24,690 32,568 17.4 11,845 1,675 6,080 Other Criminal Code offences 214,902 709 74,494 65,502 65.1 37,069 6,093 6,57 Other Criminal Code offences 214,902 709 74,494 65,502 65.1 37,069 6,093 6,57 Other Criminal Code (excluding traffic) 2,454,881 8,102 544,998 327,408 35.5 313,300 68,140 82,67 Criminal Code Traffic - Total 140,536 46 93,630 6,075 70.9 73,209 8,903 100,100 100 100 100 100 100 100 100 100										181 9
Public morials 584 2 166 102 45.9 132 26 bottom of the control of									93 113	39
Destruct peace officer   8,302   27   7,372   618   96.2   4,120   813   47									4	-
Trespass at night			27		618	96.2	4,120	813	475	199
Mischief         326,884         1,076         24,269         32,588         17.4         11,845         1,675         6,08           Other Criminal Code offences         214,902         709         74,494         65,502         65.1         37,069         6,093         6,57           Other Crimes - Total         783,631         2,586         206,552         145,879         106,820         20,854         24,09           TOTAL CRIMINAL CODE (excluding traffic)         2,454,881         8,102         544,998         327,408         35.5         313,300         68,140         82,67           Criminal Code Traffic - Total         140,536         464         93,630         6,075         70.9         73,209         8,903           TOTAL CRIMINAL CODE (including traffic)         2,595,417         8,566         638,628         333,483         37.5         386,509         77,043         82,67           Possession         613         2         386         154         88.1         311         72           Trafficking         647         2         530         27         86.1         575         132         2           Importation         57          12         7         33,3         17									449	108
Other Criminal Code offences         214,902         709         74,494         65,502         65.1         37,069         6,093         6,57           Other Crimes - Total         783,631         2,586         206,552         145,879         106,820         20,854         24,09           TOTAL CRIMINAL CODE (excluding traffic)         2,454,881         8,102         544,998         327,408         35.5         313,300         68,140         82,67           Criminal Code Traffic - Total         140,536         464         93,630         6,075         70.9         73,209         8,903           TOTAL CRIMINAL CODE (including traffic)         2,595,417         8,566         638,628         333,483         37.5         386,509         77,043         82,67           Possession         613         2         386         154         88.1         311         72           Trafficking         647         2         530         27         86.1         575         132         2           Importation         57          12         7         33.3         17         4           Herrolin - Total         1,317         4         928         188         94.7         903         208									209	10 782
TOTAL CRIMINAL CODE (excluding traffic) 2,454,881 8,102 544,998 327,408 35.5 313,300 68,140 82,67 Criminal Code Traffic - Total 140,536 464 93,630 6,075 70.9 73,209 8,903  TOTAL CRIMINAL CODE (including traffic) 2,595,417 8,566 638,628 333,483 37.5 386,509 77,043 82,67 Possession 613 2 386 154 88.1 311 72 Trafficking 647 2 530 27 86.1 575 132 2 Importation 57 - 12 7 33.3 17 4 928 188 84.7 903 208 3 Possession 1,317 4 928 188 84.7 903 208 3 Possession 4,853 16 3,618 738 89.8 2,901 627 12 Trafficking 7,021 23 5,163 204 76.4 5,085 983 22 Importation 310 1 135 54 61.0 103 92 Cocaine - Total 12,184 40 8,916 996 81.4 8,089 1,702 35 Possession 3,499 12 2,030 676 77.3 1,249 197 23 Trafficking 1,942 6 1,253 188 74.2 944 227 21 Importation 674 2 161 241 596 142 28 1 Other Drugs - Total 6,115 20 3,444 1,105 74.4 2,335 452 46 Possession 34,907 115 19,292 11,188 87.3 14,303 1,540 2,98 1mportation 998 3 123 646 77.1 107 46 Cultivation 998 3 123 646 77.1 107 46 Cultivation 998 3 123 646 77.1 107 46 Cultivation 7,535 25 2,516 976 463 2,608 684 6 Cannabis - Total 51,309 169 27,212 13,584 79.5 21,419 3,090 3,89 Controlled Drugs - Total 151 107 34 93.4 64 11 Drugs - Total 151 107 34 93.4 93.4 64 11 Drugs - Total 151 107 34 93.4 93.4 64 11 Drugs - Total 151 107 34 93.4 93.4 64 11 Drugs - Total 151 107 34 93.4 93.4 64 11 Drugs - Total 151 107 34 93.4 93.4 64 11 Drugs - Total 151 107 34 93.4 93.4 64 11 Drugs - Total 151 107 34 93.4 93.4 64 11 Drugs - Total 151 107 34 93.4 93.4 64 11 Drugs - Total 151 107 34 93.4 93.4 64 11 Drugs - Total 151 107 34 93.4 93.4 64 11 Drugs - Total 151 107 34 93.4 93.4 64 11 Drugs - Total 151 107 34 93.4 93.4 64 11 Drugs - Total 14,49 5 358 340 48.2 327 86 1 Drugs - Total 14,49 5 358 340 48.2 327 86 1 Drugs - Total 14,49 5 358 340 48.2 327 86 1 Drugs - Total 14,49 5 358 340 48.2 327 86 1 Drugs - Total 14,49 5 358 340 48.2 327 86 1 Drugs - Total 14,49 5 358 340 48.2 327 86 1 Drugs - Total 14,49 5 358 340 48.2 327 86 1 Drugs - Total 14,49 5 358 340 48									6,572	2,131
Criminal Code Traffic - Total         140,536         464         93,630         6,075         70.9         73,209         8,903           TOTAL CRIMINAL CODE (including traffic)         2,595,417         8,566         638,628         333,483         37.5         386,509         77,043         82,67           Possession         613         2         386         154         88.1         311         72           Trafficking         647         2         530         27         86.1         575         132         2           Importation         57         -         12         7         33.3         17         4           Heroin - Total         1,317         4         928         188         84.7         903         208           Possession         4,853         16         3,618         738         89.8         2,901         627         12           Trafficking         7,021         23         5,163         204         76.4         5,085         983         22           Importation         310         1         135         54         61.0         103         92           Cocaine - Total         12,184         40         8	er Crimes - Total	783,631	2,586	206,552	145,879		106,820	20,854	24,090	6,702
TOTAL CRIMINAL CODE (including traffic)         2,595,417         8,566         638,628         333,483         37.5         386,509         77,043         82,67           Possession         613         2         386         154         88.1         311         72           Trafficking         647         2         530         27         86.1         575         132         2           Importation         57          12         7         33.3         17         4           Heroin - Total         1,317         4         928         188         84.7         903         208         3           Possession         4,853         16         3,618         738         89.8         2,901         627         12           Trafficking         7,021         23         5,163         204         76.4         5,085         983         22           Importation         310         1         135         54         61.0         103         92           Cocaine - Total         12,184         40         8,916         996         81.4         8,089         1,702         35           Tasticking         1,942         6         1,253	- TAL CRIMINAL CODE (excluding traffic)	2,454,881	8,102	544,998	327,408	35.5	313,300	68,140	82,677	24,307
Possession 613 2 386 154 88.1 311 72 Trafficking 647 2 530 27 86.1 575 132 2 Importation 57 12 7 33.3 17 4 Heroin - Total 1,317 4 928 188 84.7 903 208 3 Possession 4,853 16 3,618 738 89.8 2,901 627 12 Trafficking 7,021 23 5,163 204 76.4 5,085 983 22 Importation 310 1 135 54 61.0 103 92 Cocaine - Total 12,184 40 8,916 996 81.4 8,089 1,702 35 Possession 3,499 12 2,030 676 77.3 1,249 197 23 Trafficking 1,942 6 1,253 188 74.2 944 227 21 Importation 674 2 161 241 59.6 142 28 1 Other Drugs - Total 6,115 20 3,444 1,105 74.4 2,335 452 46 Possession 34,907 115 19,292 11,188 87.3 14,303 1,540 2,98 Trafficking 7,869 26 5,281 774 76.9 4,401 820 84 Importation 998 3 123 646 77.1 107 46 Callivation 7,535 25 2,516 796 46.3 2,608 684 6 Cannabis - Total 51,309 169 27,212 13,584 79.5 21,419 3,090 3,89 Controlled Drugs (Trafficking) 31 24 6 96.8 15 2 Possession 120 83 28 92.5 49 9 Trafficking 31 24 6 96.8 15 2 Possession 120 83 28 92.5 49 9 Trafficking 31 24 6 96.8 15 2 Possession 120 83 28 92.5 49 9 Trafficking 31 24 6 96.8 15 2 Possession 120 83 28 92.5 49 9 Trafficking 31 24 6 96.8 15 2 Possession 120 83 28 92.5 49 9 Trafficking 31 24 6 96.8 15 2 Possession 120 83 28 92.5 49 9 Trafficking 31 24 6 96.8 15 2 Possession 120 83 28 92.5 49 9 Trafficking 31 24 6 96.8 15 2 Possession 120 83 28 92.5 49 9 Trafficking 31 24 6 96.8 15 2 Trafficking 31 34 6 6 77.1 107 34 93.4 66 111  Thus 108 98 98 98 98 98 98 98 98 98 98 98 98 98	ninal Code Traffic - Total	140,536	464	93,630	6,075	70.9	73,209	8,903		
Trafficking 647 2 530 27 86.1 575 132 2 2 Importation 57 12 7 33.3 17 4 Heroin - Total 1,317 4 928 188 84.7 903 208 3 Possession 4,853 16 3,618 738 89.8 2,901 627 12 Trafficking 7,021 23 5,163 204 76.4 5,085 983 22 Importation 310 1 135 54 61.0 103 92 Cocaine - Total 12,184 40 8,916 996 81.4 8,089 1,702 35 Possession 3,499 12 2,030 676 77.3 1,249 197 23 Trafficking 1,942 6 1,253 188 74.2 944 227 21 Importation 674 2 161 241 59.6 142 28 1 Importation 674 2 161 241 59.6 142 28 1 Other Drugs - Total 6,115 20 3,444 1,105 74.4 2,335 452 46 Possession 34,907 115 19,292 11,188 87.3 14,303 1,540 2,98 Trafficking 7,869 26 5,281 774 76.9 4,401 820 84 Importation 998 3 123 646 77.1 107 46 Cultivation 7,535 25 2,516 976 46.3 2,608 684 6 Cannabis - Total 51,309 169 27,212 13,584 79.5 21,419 3,090 3,89 Controlled Drugs (Trafficking) 31 24 6 96.8 15 2 2 Restricted Drugs - Total 151 107 34 93.4 64 11 Drugs -	AL CRIMINAL CODE (including traffic)	2,595,417	8,566	638,628	333,483	37.5	386,509	77,043	82,677	24,307
Importation   1,317	session	613	2	386	154	88.1	311	72	9	11
Heroin - Total	9								25	10
Possession         4,853         16         3,618         738         89.8         2,901         627         12           Trafficking         7,021         23         5,63         204         76.4         5,085         983         22           Importation         310         1         135         54         61.0         103         92           Cocaine - Total         12,184         40         8,916         996         81.4         8,089         1,702         35           Possession         3,499         12         2,030         676         77.3         1,249         197         23           Trafficking         1,942         6         1,253         188         74.2         944         227         21           Uniportation         674         2         161         241         59.6         142         28         1           Possession         34,907         115         19,292         11,188         87.3         14,303         1,540         2,98           Trafficking         7,869         26         5,281         774         76.9         4,401         820         84           Uniportation         998         3									- 24	- 21
Trafficking         7,021         23         5,163         204         76.4         5,085         983         22           Importation         310         1         135         54         61.0         103         92           Cocaine - Total         12,184         40         8,916         996         81.4         8,089         1,702         35           Possession         3,499         12         2,030         676         77.3         1,249         197         23           Trafficking         1,942         6         1,253         188         74.2         944         227         21           Importation         674         2         161         241         59.6         142         28         1           Other Drugs - Total         6,115         20         3,444         1,105         74.4         2,335         452         46           Possession         34,907         115         19,292         11,188         87.3         14,303         1,540         2,98           Trafficking         7,869         26         5,281         774         76.9         4,401         820         84           Cultivation         7,535         <										
Importation   310									121	56 88
Cocaine - Total         12,184         40         8,916         996         81.4         8,089         1,702         35           Possession         3,499         12         2,030         676         77.3         1,249         197         23           Trafficking         1,942         6         1,253         188         74.2         944         227         21           Importation         674         2         161         241         59.6         142         28         1           Other Drugs - Total         6,115         20         3,444         1,105         74.4         2,335         452         46           Possession         34,907         115         19,292         11,188         87.3         14,303         1,540         2,98           Trafficking         7,869         26         5,281         774         76.9         4,401         820         84           Importation         988         3         123         646         77.1         107         46         201         46.3         2,608         684         6         6         6         6         6         6         6         6         79.5         21,419         3,9	9								1	1
Trafficking         1,942         6         1,253         188         74.2         944         227         21           Importation         674         2         161         241         59.6         142         28         1           Other Drugs - Total         6,115         20         3,444         1,105         74.4         2,335         452         46           Possession         34,907         115         19,292         11,188         87.3         14,303         1,540         2,98           Trafficking         7,869         26         5,281         774         76.9         4,401         820         84           Importation         998         3         123         646         77.1         107         46           Cultivation         7,535         25         2,516         976         46.3         2,608         684         6           Cannabis - Total         51,309         169         27,212         13,584         79.5         21,419         3,090         3,89           Controlled Drugs (Trafficking)         217         1         181         7         86.6         118         22         2           Possession         120									350	145
Importation         674         2         161         241         59.6         142         28         1           Other Drugs - Total         6,115         20         3,444         1,105         74.4         2,335         452         46           Possession         34,907         115         19,292         11,188         87.3         14,303         1,540         2,98           Trafficking         7,869         26         5,281         774         76.9         4,401         820         84           Importation         998         3         123         646         77.1         107         46           Cultivation         7,535         25         2,516         976         46.3         2,608         684         6           Cannabis - Total         51,309         169         27,212         13,584         79.5         21,419         3,090         3,89           Controlled Drugs (Trafficking)         217         1         181         7         86.6         118         22         2           Possession         120          83         28         92.5         49         9         9         17a         17a         18a         <	session	3,499	12	2,030	676	77.3	1,249	197	238	53
Other Drugs - Total         6,115         20         3,444         1,105         74.4         2,335         452         46           Possession         34,907         115         19,292         11,188         87.3         14,303         1,540         2,98           Trafficking         7,869         26         5,281         774         76.9         4,401         820         84           Importation         998         3         123         646         77.1         107         46         64         71.1         107         46         64         64         71.1         107         46         64         64         71.1         107         46         64         66         68         46         6         68         46         6         68         46         6         68         46         6         68         15         2         2         2         2         2         2         48	ficking			1,253		74.2	944		218	65
Possession         34,907         115         19,292         11,188         87.3         14,303         1,540         2,98           Trafficking         7,869         26         5,281         774         76.9         4,401         820         84           Importation         998         3         123         646         77.1         107         46           Cultivation         7,535         25         2,516         976         46.3         2,608         684         6           Cannabis - Total         51,309         169         27,212         13,584         79.5         21,419         3,090         3,89           Controlled Drugs (Trafficking)         217         1         181         7         86.6         118         22         2           Possession         120          83         28         92.5         49         9         9         17         174         6         96.8         15         2         2         2         2         2         2         2         2         2         2         2         2         2         2         2         3         3         1         1         1         1         1									11	1 119
Trafficking         7,869         26         5,281         774         76.9         4,401         820         84           Importation         998         3         123         646         77.1         107         46           Cultivation         7,535         25         2,516         976         46.3         2,608         684         6           Cannabis - Total         51,309         169         27,212         13,584         79.5         21,419         3,090         3,89           Controlled Drugs (Trafficking)         217         1         181         7         86.6         118         22         2           Possession         120          83         28         92.5         49         9           Trafficking         31          24         6         96.8         15         2           Restricted Drugs - Total         151          107         34         93.4         64         11           Drugs - Total         71,293         235         40,788         15,914         79.5         32,928         5,485         4,77           Bankruptcy Act         238         1         436         72	3									
Importation         998         3         123         646         77.1         107         46           Cultivation         7,535         25         2,516         976         46.3         2,608         684         6           Cannabis - Total         51,309         169         27,212         13,584         79.5         21,419         3,090         3,89           Controlled Drugs (Trafficking)         217         1         181         7         86.6         118         22         2           Possession         120          83         28         92.5         49         9         9         17         17         107         34         93.4         64         11         11         11         11         11         11         11         11         12         12         12         12         12         12         12         12         12         12         12         12         12         12         12         12         12         13         12         12         12         12         12         12         12         12         12         12         12         12         12         12         12         12										371 104
Cultivation         7,535         25         2,516         976         46.3         2,608         684         6           Cannabis - Total         51,309         169         27,212         13,584         79.5         21,419         3,090         3,89           Controlled Drugs (Trafficking)         217         1         181         7         86.6         118         22         2           Possession         120          83         28         92.5         49         9         9           Trafficking         31          24         6         96.8         15         2           Restricted Drugs - Total         151          107         34         93.4         64         11           Drugs - Total         71,293         235         40,788         15,914         79.5         32,928         5,485         4,77           Bankruptcy Act         238         1         436         72         213.4         49         17           Canada Shipping Act         4,382         14         969         2,722         84.2         744         32         1           Excise Act         1,249         5         358									1	104
Controlled Drugs (Trafficking)         217         1         181         7         86.6         118         22         2           Possession         120          83         28         92.5         49         9           Trafficking         31          24         6         96.8         15         2           Restricted Drugs - Total         151          107         34         93.4         64         11           Drugs - Total         71,293         235         40,788         15,914         79.5         32,928         5,485         4,77           Bankruptcy Act         238         1         436         72         213.4         49         17           Canada Shipping Act         4,382         14         969         2,722         84.2         744         32         1           Customs Act         1,218         4         96         447         44.6         101         21           Excise Act         1,449         5         358         340         48.2         327         86         1           Immigration Act         2,211         7         543         816         61.5         <									69	21
Possession         120          83         28         92.5         49         9           Trafficking         31          24         6         96.8         15         2           Restricted Drugs - Total         151          107         34         93.4         64         11           Drugs - Total         71,293         235         40,788         15,914         79.5         32,928         5,485         4,77           Bankruptcy Act         238         1         436         72         213.4         49         17           Canada Shipping Act         4,382         14         969         2,722         84.2         744         32         1           Customs Act         1,218         4         96         447         44.6         101         21           Excise Act         1,449         5         358         340         48.2         327         86         1           Immigration Act         2,211         7         543         816         61.5         448         73           Other         25,483         84         10,399         7,911         71.9         2,915         577         3	nabis - Total	51,309	169	27,212	13,584	79.5	21,419	3,090	3,897	497
Trafficking Restricted Drugs - Total         31	trolled Drugs (Trafficking)	217	1	181	7	86.6	118	22	22	5
Restricted Drugs - Total         151          107         34         93.4         64         11           Drugs - Total         71,293         235         40,788         15,914         79.5         32,928         5,485         4,77           Bankruptcy Act         238         1         436         72         213.4         49         17           Canada Shipping Act         4,382         14         969         2,722         84.2         744         32         1           Customs Act         1,218         4         96         447         44.6         101         21           Excise Act         1,449         5         358         340         48.2         327         86         1           Immigration Act         2,211         7         543         816         61.5         448         73           Other         25,483         84         10,399         7,911         71.9         2,915         577         3,23	session	120		83	28	92.5	49	9	5	1
Drugs - Total         71,293         235         40,788         15,914         79.5         32,928         5,485         4,77           Bankruptcy Act         238         1         436         72         213.4         49         17           Canada Shipping Act         4,382         14         969         2,722         84.2         744         32         1           Customs Act         1,218         4         96         447         44.6         101         21           Excise Act         1,449         5         358         340         48.2         327         86         1           Immigration Act         2,211         7         543         816         61.5         448         73           Other         25,483         84         10,399         7,911         71.9         2,915         577         3,23									2	-
Bankruptcy Act 238 1 436 72 213.4 49 17 Canada Shipping Act 4,382 14 969 2,722 84.2 744 32 1 Customs Act 1,218 4 96 447 44.6 101 21 Excise Act 1,449 5 358 340 48.2 327 86 1 Immigration Act 2,211 7 543 816 61.5 448 73 Other 25,483 84 10,399 7,911 71.9 2,915 577 3,23	tricted Drugs - Total	151		107	34	93.4	64	11	7	1
Canada Shipping Act     4,382     14     969     2,722     84.2     744     32     1       Customs Act     1,218     4     96     447     44.6     101     21       Excise Act     1,449     5     358     340     48.2     327     86     1       Immigration Act     2,211     7     543     816     61.5     448     73       Other     25,483     84     10,399     7,911     71.9     2,915     577     3,23	gs - Total	71,293	235	40,788	15,914	79.5	32,928	5,485	4,777	788
Customs Act     1,218     4     96     447     44.6     101     21       Excise Act     1,449     5     358     340     48.2     327     86     1       Immigration Act     2,211     7     543     816     61.5     448     73       Other     25,483     84     10,399     7,911     71.9     2,915     577     3,23									-	-
Excise Act     1,449     5     358     340     48.2     327     86     1       Immigration Act     2,211     7     543     816     61.5     448     73       Other     25,483     84     10,399     7,911     71.9     2,915     577     3,23									17	1
Immigration Act         2,211         7         543         816         61.5         448         73           Other         25,483         84         10,399         7,911         71.9         2,915         577         3,23									12	2
Other 25,483 84 10,399 7,911 71.9 2,915 577 3,23	nigration Act	2,211	7	543	816	61.5	448	73	2	-
Other Federal Statutes - Total 34,981 115 12,801 12,308 71.8 4,584 806 3.26	er	25,483	84	10,399	7,911	71.9	2,915	577	3,236	1,217
. , , , , , , , , , , , , , , , , , , ,	er Federal Statutes - Total	34,981	115	12,801	12,308	71.8	4,584	806	3,267	1,220
ALL INCIDENTS - TOTAL 2,701,691 8,916 692,217 361,705 39.0 424,021 83,334 90,72	INCIDENTS - TOTAL	2,701,691	8,916	692,217	361,705	39.0	424,021	83,334	90,721	26,315

Table 3.3 Police Reported Incidents, by Most Serious Offence, Canada and the Provinces/Territories, 1998 - Continued

Mest Serious Offence	NEWFOUNDLAND	Actual Number <sup>1</sup>	Rate <sup>2</sup>	0:	ffences Cleare	ed	Adults C	harged <sup>4</sup>	Youths C	harged <sup>4</sup>
Second degree murder    1		Number					Male	Female	Male	Female
Second degree murder    1	-					400.0				
MansBupither					-			-		1
Infanticide		5		4	-		4	-		
Homicidal 7 1 6 - 85.7 5 - 2  Attempted Murder - 1 1 6 - 85.7 5 - 2  Attempted Murder - 1 1 223 82 50.5 158 7 2  Sexual Assault wheepon		-	-	-	-		-	-	-	
Sexual assault with weapon		7	1	6	-	85.7	5	-	2	1
Sexual assault with weapon	Attempted Murder	-	-	1	-	-	1	-	-	-
Sexual sassault with weapon	Sexual assault	604	111	223	82	50.5	158	7	20	2
Sexual Assault - Total         610         112         224         83         50.3         158         7         21           Assault with weapon/causing bodily harm         490         90         316         66         78.0         212         33         44           Aggravated assault under durch weapon/causing bodily harm         8         1         5         78.9         12         2         2           Discharge frearm with intent         1         9         34         4         100.0         1         -         2           Discharge frearm with intent         1         5         -         78.9         12         -         2           Other sexual officences         6         1         5         -         83.3         3         1         -           Other sexual Offences         68         77         751         1,706         1,7272         72.9         1,073         205         212           Other Sexual Offences         68         12         33         5         55.9         16         1         -         -         -         -         -         -         -         -         -         -         -         -         -         -								-		-
Assault with weapon/causing bodily harm 490 90 316 66 78.0 212 33 44 Aggraveted assault 199 3 15 - 78.9 12 - 2 1 1 1 1 1 1 1 1 1 1 1 1 1 1 1 1	Aggravated sexual assault	2		-	1	50.0	-	-	-	
Assault with weapon/causing bodily harm  490  900  316  66  78.0  212  33  44  Aggravated assault  19  31  55  78.9  120  10.00  11  - 22  10.16avfully causing bodily harm  81  11  50  31  100.0  11 - 22  10.16avfully causing bodily harm  81  11 - 100.0  11 - 20  10.16bcarge firems with intent  11 - 11 - 100.0  11 - 20  10.16bcarge firems with intent  11 - 100.0  11 - 20  10.16bcarge firems with intent  11 - 10.0  11 - 20  10.16bc gescular with intent  13 - 16  15 - 93  44  49,41  28  40  51  11  31  31  40  10.16bc gescular with intenting the intention of the pace-public officers  10.16bc gescular with intenting the intention of the pace-public officers  10.16bc gescular with intenting the intention of the pace-public officers  10.16bc gescular with inte	Sexual Assault - Total	610	112	224	83	50.3	158	7	21	2
Aggravated assault 19 3 15 - 78,9 12 - 2 Discharge firearm with intent 1 1 - 1 1 - 100.0 1 - 2 Discharge firearm with intent 1 1 - 1 1 - 100.0 1 - 2 Discharge firearm with intent 1 1 - 1 1 - 100.0 1 - 2 Discharge firearm with intent 1 1 - 1 1 - 100.0 1 - 2 Discharge firearm with intent 1 1 - 1 1 - 100.0 1 - 2 Discharge firearm with intent 1 1 - 1 1 - 28 4 5 Differ pasce-public officers 6 1 1 5 - 33.3 3 1 1 - 3 Differ pasce-public officers 6 1 1 5 - 33.3 3 1 1 - 3 Differ Sexual Offences 68 12 33 5 57.1 3 11 3 3 4 Non-Soual Assault - Total 8 1 1 1 1 - 25.0 1 1 1 1 1 1 1 1 1 1 1 1 1 1 1 1 1 1 1		3,425	629	1,293	1,164	71.7	805	164	155	61
Uniswfully causing bodily harm   8	Assault with weapon/causing bodily harm	490		316	66	78.0		33		8
Discharge finant with Intent								-		1
Police			1		3			-	2	1
Other peace-public officers         6         1         5         -         83.3         3         1         -           Other assault - Total         4,087         751         16         27         355         71.3         11         3           Other Sexual Offences         68         12         33         5         55.9         16         1         -           Abduction of person < 14         4         4         1         1         -         25.0         -         1         -           Abduction of person < 16         1         - </td <td></td> <td></td> <td></td> <td></td> <td>- 4</td> <td></td> <td></td> <td>-</td> <td>-</td> <td>- 5</td>					- 4			-	-	- 5
Other assaults         87         16         27         35         71.3         11         3         4           Non-Sexual Assault - Total         4,087         751         1,706         1,272         72.9         71.3         11         3         212           Other Sexual Offences         68         12         33         5         55.9         16         1         3           Abduction of person < 16         1         - </td <td></td> <td></td> <td></td> <td></td> <td></td> <td></td> <td></td> <td></td> <td></td> <td>3</td>										3
Non-Sexual Assault - Total   4,087   751   1,706   1,272   72.9   1,073   205   212										
Abduction of person < 14									-	76
Abduction of person < 16	Other Sexual Offences	68	12	33	5	55.9	16	1	3	-
Abduction outsody order 7 1 1 - 2 28.6 Abduction outsody order 7 1 1 - 2 28.6 Abduction outsody order 7 1 1 - 2 28.6 Abduction outsody order 7 1 1 - 2 28.6 Abduction outsody order 7 1 1 - 2 28.6 Abduction outsody order 7 1 1 5 5 5 18 1 1 2 Abduction outsody order 8 18 3 2 6 44.4 1 1 1 1 Abduction outsody order 8 18 3 2 6 44.4 1 1 1 1 1 1 1 1 1 1 1 1 1 1 1 1 1	Abduction of person < 14	4	1	1	-	25.0	-	1	-	-
Abduction no custody order         7         1         -         2         28.6         -         -         -           Abduction - Total         18         3         2         6         44.4         1         1         -           Robbery with firearms         9         2         3         -         35         1         6           With other offensive weapons         37         7         21         1         59.5         18         1         12           Other robbery         28         5         19         -         67.9         19         2         4           Robbery- Total         4,864         893         2,015         1,367         69.5         1,294         217         260           Business premises         1,262         232         287         41         26.0         252         12         186           Residence         2,616         481         447         199         23.5         240         34         293           Other         601         110         129         44         28.8         44         1         83           Breaking and Entering - Total         4,77         823         863		1		-	-	-	-	-	-	-
Abduction - Total         18         3         2         6         44.4         1         1         -           Robbery with firearms         9         2         3         -         33.3         3         -         6           With other offensive weapons         37         7         21         1         59.5         18         1         12           Other robbery         28         5         19         -         67.9         19         2         4           Robbery - Total         4,864         893         2,015         1,367         69.5         1,294         217         260           Business premises         1,262         232         287         41         26.0         252         12         186           Residence         2,616         481         447         169         23.5         240         34         293           Other         601         110         129         44         28.8         44         1         83           Breaking and Entering - Total         4,479         823         863         254         24.9         536         47         562           Automobiles         375         69				1			1	-	-	-
Robbery with firearms   9							-	-	-	-
With other offensive weapons         37         7         21         1         59.5         18         1         12           Other robbery         28         5         19         -         67.9         19         2         4           Robbery - Total         74         14         43         1         59.5         40         3         22           Crimes of Violence - Total         4,864         893         2,015         1,367         69.5         1,294         217         260           Business premises         1,262         232         287         41         26.0         252         12         186           Residence         2,616         481         447         169         23.5         240         34         293           Other         601         110         129         44         28.8         44         1         83           Breaking and Entering - Total         4,479         823         863         254         24.9         536         47         562           Automobiles         375         69         82         28         29.3         40         5         75         75           Tucks         73 <td>Abduction - Total</td> <td>18</td> <td>3</td> <td>2</td> <td>6</td> <td>44.4</td> <td>1</td> <td>1</td> <td>-</td> <td>-</td>	Abduction - Total	18	3	2	6	44.4	1	1	-	-
Other robbery - Total         28         5         19         -         67.9         19         2         4           Robbery - Total         4,864         893         2,015         1,367         69.5         1,294         217         260           Business premises         1,262         232         287         41         26.0         252         12         186           Residence         2,616         481         447         169         23.5         240         34         293           Other         601         110         129         44         28.8         44         1         83           Breaking and Entering - Total         4,479         823         863         254         24.9         536         47         562           Automobiles         375         69         82         28         29.3         40         5         75           Trucks         73         13         14         4         24.7         12         -         5           Motor Vehicle Theft - Total         644         118         130         60         29.5         66         5         110           Bicycles         19         3								-		-
Robbery - Total         74         14         43         1         59.5         40         3         22           Crimes of Violence - Total         4,864         893         2,015         1,367         69.5         1,294         217         260           Business premises         1,262         232         287         41         26.0         252         12         186           Residence         2,616         481         447         169         23.5         240         34         293           Other         601         110         129         44         28.8         44         1         83           Breaking and Entering - Total         4,479         823         863         254         24.9         536         47         562           Automobiles         375         69         82         28         29.3         40         5         75         75           Trucks         73         13         14         4         24.7         12         -         5           Motor Velicle         162         30         31         23         33.3         14         -         27           Motor Vehicle Theft - Total         6										-
Business premises 1,262 232 287 41 26.0 252 12 186 Residence 2,616 481 447 169 23.5 240 34 293 Other 601 110 129 44 28.8 44 1 83 Breaking and Entering - Total 4,479 823 863 254 24.9 536 47 562 Automobiles 375 69 82 28 29.3 40 5 75 Trucks 73 13 14 4 24.7 12 - 5 Motorcycles 34 6 3 5 23.5 -									-	-
Residence Other         2,616 bit of 601         481 bit of 601         447 bit of 129 bit of 601         110 bit of 129 bit of 129 bit of 601         23.5 bit of 601         240 bit of 601         34 bit of 601         293 bit of 601         34 bit of 601         283 bit of 601         28.8 bit of 601         44 bit of 601         28.8 bit of 601         44 bit of 602         25.0 bit of 602         47 bit of 602         56 bit of 602         47 bit of 602	Crimes of Violence - Total	4,864	893	2,015	1,367	69.5	1,294	217	260	79
Residence Other         2,616 of Mark         481 of Mark         447 of Mark         169 of Mark         23.5 of Mark         240 of Mark         34 of Mark         293 of Mark         244 of Mark         28.8 of Mark         44 of Mark         169 of Mark         23.5 of Mark         240 of Mark         250 of Mark         260 of Mark <td>Business premises</td> <td>1 262</td> <td>232</td> <td>287</td> <td>41</td> <td>26.0</td> <td>252</td> <td>12</td> <td>186</td> <td>16</td>	Business premises	1 262	232	287	41	26.0	252	12	186	16
Other Breaking and Entering - Total         601 4,479         110 823         129 863         44 28.8 24.9         44 536         11 83 562           Automobiles         375 69         82 28         29.3         40 55         75 75 75 75 75 75 75 75 75 75 75 75 75 7										37
Automobiles 375 69 82 28 29.3 40 5 75 Trucks 73 13 14 4 4 24.7 12 - 5 Motorcycles 34 6 3 5 23.5 3 Other 162 30 31 23 33.3 14 - 27 Motor Vehicle Theft - Total 644 118 130 60 29.5 66 5 110  Bicycles 19 3 1 2 15.8 1 From motor vehicles 26 5 - 2 7.7 1 Shoplifting 36 7 19 6 69.4 15 1 2 Other 144 26 43 20 43.8 23 15 7 Theft Over \$5,000 - Total 225 41 63 30 41.3 38 16 10  Bicycles 5 1 101 22 56 14.2 10 1 14 From motor vehicles 5.51 101 22 56 14.2 10 1 14 From motor vehicles 1,947 358 76 42 6.1 49 1 32 Shoplifting 1,400 257 911 269 84.3 420 265 194 Other 3,440 632 469 458 26.9 253 59 141 Theft \$5,000 and Under - Total 7,338 1,348 1,478 825 31.4 732 326 381  Have Stolen Goods - Total 191 35 135 21 81.7 65 11 27  Cheques 581 107 319 47 63.0 126 77 8 Credit Cards 67 12 49 2 76.1 31 9 4 Other 987 181 495 130 63.3 224 84										10
Trucks         73         13         14         4         24.7         12         -         5           Motorcycles         34         6         3         5         23.5         -         -         3           Other         162         30         31         23         33.3         14         -         27           Motor Vehicle Theft - Total         644         118         130         60         29.5         66         5         110           Bicycles         19         3         1         2         15.8         -         -         -         1           From motor vehicles         26         5         -         2         7.7         -         -         -         -           Shoplifting         36         7         19         6         69.4         15         1         2           Other         144         26         43         20         43.8         23         15         7           Theft Over \$5,000 - Total         225         41         63         30         41.3         38         16         10           Bicycles         551         101         22         56	Breaking and Entering - Total	4,479	823	863	254	24.9	536	47	562	63
Motorcycles Other         34         6         3         5         23.5         -         -         3           Other         162         30         31         23         33.3         14         -         27           Motor Vehicle Theft - Total         644         118         130         60         29.5         66         5         110           Bicycles         19         3         1         2         15.8         -         -         -         1           From motor vehicles         26         5         -         2         7.7         - <th< td=""><td>Automobiles</td><td>375</td><td>69</td><td>82</td><td>28</td><td>29.3</td><td>40</td><td>5</td><td>75</td><td>12</td></th<>	Automobiles	375	69	82	28	29.3	40	5	75	12
Other Motor Vehicle Theft - Total         162 644         30 118         31 23         33.3         14 - 27         27           Motor Vehicle Theft - Total         644         118         130         60         29.5         66         5         110           Bicycles         19         3         1         2         15.8         -         -         1           From motor vehicles         26         5         -         2         7.7         -         -         -           Shoplifting         36         7         19         6         69.4         15         1         2           Other         144         26         43         20         43.8         23         15         7           Theft Over \$\$5,000 - Total         225         41         63         30         41.3         38         16         10           Bicycles         551         101         22         56         14.2         10         1         14           From motor vehicles         1,947         358         76         42         6.1         49         1         32           Shoplifting         1,400         257         911         269	Trucks		13				12	-		-
Motor Vehicle Theft - Total         644         118         130         60         29.5         66         5         110           Bicycles         19         3         1         2         15.8         -         -         1           From motor vehicles         26         5         -         2         7.7         -								-		-
Bicycles 19 3 1 2 15.8 - 1 1 From motor vehicles 26 5 - 2 7.7 - 1 - 5 Shoplifting 36 7 19 6 69.4 15 1 2 Other 144 26 43 20 43.8 23 15 7 Theft Over \$5,000 - Total 225 41 63 30 41.3 38 16 10    Bicycles 551 101 22 56 14.2 10 1 14 From motor vehicles 1,947 358 76 42 6.1 49 1 32 Shoplifting 1,400 257 911 269 84.3 420 265 194 Other 3,440 632 469 458 26.9 253 59 141 Theft \$5,000 and Under - Total 7,338 1,348 1,478 825 31.4 732 326 381    Have Stolen Goods - Total 191 35 135 21 81.7 65 11 27 Cheques 581 107 319 47 63.0 126 77 8 Credit Cards 67 12 49 2 76.1 31 9 4 Other 987 181 495 130 63.3 224 84 31								- 5		12
From motor vehicles         26         5         -         2         7.7         -         -         -         -         Shoplifting         36         7         19         6         69.4         15         1         2           Other         144         26         43         20         43.8         23         15         7           Theft Over \$5,000 - Total         225         41         63         30         41.3         38         16         10           Bicycles         551         101         22         56         14.2         10         1         14           From motor vehicles         1,947         358         76         42         6.1         49         1         32           Shoplifting         1,400         257         911         269         84.3         420         265         194           Other         3,440         632         469         458         26.9         253         59         141           Theft \$5,000 and Under - Total         7,338         1,348         1,478         825         31.4         732         326         381           Have Stolen Goods - Total         191         35										
Shoplifting Other         36         7         19         6         69.4         15         1         2           Other         144         26         43         20         43.8         23         15         7           Theft Over \$5,000 - Total         225         41         63         30         41.3         38         16         10           Bicycles         551         101         22         56         14.2         10         1         14           From motor vehicles         1,947         358         76         42         6.1         49         1         32           Shoplifting         1,400         257         911         269         84.3         420         265         194           Other         3,440         632         469         458         26.9         253         59         141           Theft \$5,000 and Under - Total         7,338         1,348         1,478         825         31.4         732         326         381           Have Stolen Goods - Total         191         35         135         21         81.7         65         11         27           Cheques         581         107	Bicycles						-	-	1	-
Other Other Other S5,000 - Total         144 26 43 20 43.8 20 43.8 23 15 7         15 7           Theft Over \$5,000 - Total         225 41 63 30 41.3 38 16         10           Bicycles         551 101 22 56 14.2 10 1 1 4           From motor vehicles         1,947 358 76 42 6.1 49 1 32           Shoplifting         1,400 257 911 269 84.3 420 265 194           Other         3,440 632 469 458 26.9 253 59 141           Theft \$5,000 and Under - Total         7,338 1,348 1,478 825 31.4 732 326 381           Have Stolen Goods - Total         191 35 135 21 81.7 65 11 27           Cheques         581 107 319 47 63.0 126 77 8           Credit Cards         67 12 49 2 76.1 31 9 4           Other         987 181 495 130 63.3 224 84 31	Shopliffing							- 1	- ว	-
Theft Over \$5,000 - Total         225         41         63         30         41.3         38         16         10           Bicycles         551         101         22         56         14.2         10         1         14           From motor vehicles         1,947         358         76         42         6.1         49         1         32           Shoplifting         1,400         257         911         269         84.3         420         265         194           Other         3,440         632         469         458         26.9         253         59         141           Theft \$5,000 and Under - Total         7,338         1,348         1,478         825         31.4         732         326         381           Have Stolen Goods - Total         191         35         135         21         81.7         65         11         27           Cheques         581         107         319         47         63.0         126         77         8           Credit Cards         67         12         49         2         76.1         31         9         4           Other         987         181										
From motor vehicles         1,947         358         76         42         6.1         49         1         32           Shoplifting         1,400         257         911         269         84.3         420         265         194           Other         3,440         632         469         458         26.9         253         59         141           Theft \$5,000 and Under - Total         7,338         1,348         1,478         825         31.4         732         326         381           Have Stolen Goods - Total         191         35         135         21         81.7         65         11         27           Cheques         581         107         319         47         63.0         126         77         8           Credit Cards         67         12         49         2         76.1         31         9         4           Other         987         181         495         130         63.3         224         84         31										-
From motor vehicles         1,947         358         76         42         6.1         49         1         32           Shoplifting         1,400         257         911         269         84.3         420         265         194           Other         3,440         632         469         458         26.9         253         59         141           Theft \$5,000 and Under - Total         7,338         1,348         1,478         825         31.4         732         326         381           Have Stolen Goods - Total         191         35         135         21         81.7         65         11         27           Cheques         581         107         319         47         63.0         126         77         8           Credit Cards         67         12         49         2         76.1         31         9         4           Other         987         181         495         130         63.3         224         84         31	Bicycles	551	101	22	56	14.2	10	1	14	1
Shoplifting Other         1,400         257         911         269         84.3         420         265         194 Other           3,440         632         469         458         26.9         253         59         141           Theft \$5,000 and Under - Total         7,338         1,348         1,478         825         31.4         732         326         381           Have Stolen Goods - Total         191         35         135         21         81.7         65         11         27           Cheques         581         107         319         47         63.0         126         77         8           Credit Cards         67         12         49         2         76.1         31         9         4           Other         987         181         495         130         63.3         224         84         31		1,947								
Theft \$5,000 and Under - Total         7,338         1,348         1,478         825         31.4         732         326         381           Have Stolen Goods - Total         191         35         135         21         81.7         65         11         27           Cheques Credit Cards         581         107         319         47         63.0         126         77         8           Credit Cards         67         12         49         2         76.1         31         9         4           Other         987         181         495         130         63.3         224         84         31		1,400			269					108
Have Stolen Goods - Total         191         35         135         21         81.7         65         11         27           Cheques Credit Cards         581         107         319         47         63.0         126         77         8           Credit Cards         67         12         49         2         76.1         31         9         4           Other         987         181         495         130         63.3         224         84         31										24 <b>133</b>
Cheques         581         107         319         47         63.0         126         77         8           Credit Cards         67         12         49         2         76.1         31         9         4           Other         987         181         495         130         63.3         224         84         31										3
Credit Cards         67         12         49         2         76.1         31         9         4           Other         987         181         495         130         63.3         224         84         31										
Other 987 181 495 130 63.3 224 84 31										6
										ç
	Fraud - Total	1,635	300	863	179	<b>63.7</b>	381	170	43	15
Property Crimes - Total 14,512 2,666 3,532 1,369 33.8 1,818 575 1,133	Property Crimes - Total	14.512	2,666	3,532	1.369	33.8	1,818	575	1,133	226

Table 3.3 Police Reported Incidents, by Most Serious Offence, Canada and the Provinces/Territories, 1998 - Continued

By Other   States	NEWFOUNDLAND population: 544,400	Actual Number <sup>1</sup>	Rate <sup>2</sup>	0	ffences Clear	ed	Adults C	harged <sup>4</sup>	Youths C	harged <sup>4</sup>
Proculting		Number					Male	Female	Male	Female
Procuring 1 1	Paydy house									
Other Orbital of the Prostitution Total		1		-	-	-	-	-	-	
Belting house		3	1	2	-	66.7	4	-	-	
Gaming bloose Other Othe	Prostitution - Total	4	1	2	-	50.0	4	-	-	
Other diaming and betting - Total 5 1		1		-	-	-	-	-	-	
Caming and Betting - Total   1   2   5   5   5   5   5   5   5   5   5		-		-	-	-	-	-	-	
Explosives   8		•		-	-	-	-	-	-	
Prohibition weapons 11 2 1 4 4 55.5 1	•		•	1	1	25.0	1			
Other Others								-	-	
Offensive Weapons - Total         126         23         38         22         47.6         24         1         6           Assan         135         25         23         6         215         7         1         1           Ball violations         133         155         539         45         1997         163         18         57         7           Distribing of peace         1.404         228         192         504         49.6         153         18         17         2           Escape custody         29         5         70         1000         12         8         10         2         18         11         2         18         11         2         18         11         2         18         15         2         10         10         2         18         16         15         2         10         10         2         18         10         2         2         10         10         2         2         10         10         2         2         10         10         2         2         10         10         10         10         10         10         10         11         11         10<							-	-	-	
Asson								•		
Ball violations 733 135 539 45 79.7 163 18 57 20 10 10 10 10 10 10 10 10 10 10 10 10 10	·							•		
Counterfeiting currency   84   15   3   3   6   -   -   -     Escape custody   29   5   29   -   100.0   12   -   18     Indecent Acts   76   14   20   19   51.3   15   -   4     Kithapping   10   2   8   -   80.0   7   -   -     Public morals   7   1   2   8   -   80.0   7   -   -     Public morals   7   1   2   8   -   80.0   7   -   -     Public morals   7   1   2   8   -   80.0   7   -   -     Public morals   7   1   2   8   -   80.0   7   -   -     Public morals   7   1   2   8   -   80.0   7   -   -     Public morals   7   1   2   8   -   80.0   7   -   -     Public morals   7   1   2   8   -   80.0   7   -   -     Public morals   7   1   2   8   -   80.0   7   -   -     Public morals   7   1   2   8   -   80.0   7   -   -     Public morals   7   1   2   8   -   80.0   7   -   -     Public morals   7   1   1   1   1   1   1   1     Public morals   7   1   1   1   1   1   1     Public morals   7   1   1   1   1   1   1   1     Public morals   7   1   1   1   1   1   1   1   1     Public morals   7   1   1   1   1   1   1   1   1     Mischlef   7   1   1   1   1   1   1   1   1   1								- 18		1 21
Disturbing the peace   1,404   258   192   504   49.6   15.3   18   17   18   18   17   18   18   19   10   10   10   10   18   10   10   10								-	-	٠.
Indicent Acts   76	Disturbing the peace				504			18		14
Kidnapping					- 10			-		1
Public morals					-			-	4 -	2
Prisoner unlawfully at large Fisch of unlawfu					-			-	-	
Trespass at night								-		1
Mischief Other Criminal Code offences         4,723 bits         868 bits         4,029 bits         650 bits         1,679 bits         1,22 bits         22,3 bits         174 bits         20 bits         1,679 bits         1,22 bits         22,3 bits         174 bits         20 bits         1,570 bits <t< td=""><td></td><td></td><td></td><td></td><td></td><td></td><td></td><td></td><td></td><td>7</td></t<>										7
Other Crimes - Total   12,218   2,244   3,024   2,525   45.4   1,280   153   557   12					650					16
TOTAL CRIMINAL CODE (excluding traffic) 31,594 5,803 8,571 5,261 43.8 4,392 945 1,950 43  Criminal Code Traffic - Total 1,607 295 1,245 50 80.6 988 60  TOTAL CRIMINAL CODE (including traffic) 33,201 6,099 9,816 5,311 45.6 5,380 1,005 1,950 43  Possession	Other Criminal Code offences			1,679	1,232					67
Criminal Code Traffic - Total         1,607         295         1,245         50         80.6         988         60            TOTAL CRIMINAL CODE (including traffic)         33,201         6,099         9,816         5,311         45.6         5,380         1,005         1,950         43           Possession         -	Other Crimes - Total	12,218	2,244	3,024	2,525	45.4	1,280	153	557	131
TOTAL CRIMINAL CODE (including traffic)   33,201   6,099   9,816   5,311   45.6   5,380   1,005   1,950   43	TOTAL CRIMINAL CODE (excluding traffic)	31,594	5,803	8,571	5,261	43.8	4,392	945	1,950	436
Possession	Criminal Code Traffic - Total	1,607	295	1,245	50	80.6	988	60	••	
Tafficking	TOTAL CRIMINAL CODE (including traffic)	33,201	6,099	9,816	5,311	45.6	5,380	1,005	1,950	436
Importation   1		-	-	-	-	-	-	-	-	-
Heroin - Total		1	-	-	-	-	-	-	-	-
Trafficking Importation         12         2         2         -         16.7         2         -<				-	-	-	-	-	-	
Trafficking         12         2         2         -         16.7         2         -	Possession	9	2	-	-	-	-	-	-	-
Cocaine - Total         21         4         2         -         9.5         2         -         -           Possession         52         10         9         3         23.1         16         2         1           Importation         17         3         4         5         52.9         4         -         -           Other Drugs - Total         74         14         15         9         32.4         23         2         1           Possession         532         98         306         85         73.5         241         11         37           Trafficking         173         32         91         15         61.3         85         5         5           Importation         1         -	Trafficking	12	2	2	-	16.7	2	-	-	-
Possession   52   10   9   3   23.1   16   2   1   Trafficking   17   3   4   5   52.9   4       Importation   5   1   2   1   60.0   3       1   60.0   3       1   60.0   3       1   60.0   3       1   60.0   3       1   60.0   3       1   60.0   3       1   60.0   3       1   60.0   3       1   60.0   3   6   6   6   73.5   6   73.5   6   73.5   7		-	-		-	- 0 F	-	-	-	-
Trafficking Importation         17         3         4         5         52.9         4         -         -         Importation         5         1         2         1         60.0         3         -         -         Importation         3         -         -         0         0         0         3         - <t< td=""><td></td><td></td><td></td><td></td><td></td><td></td><td></td><td>-</td><td>-</td><td></td></t<>								-	-	
Importation   1								2	1	
Other Drugs - Total         74         14         15         9         32.4         23         2         1           Possession         532         98         306         85         73.5         241         11         37           Trafficking         173         32         91         15         61.3         85         5         5           Importation         1         -								-	-	-
Trafficking Importation         173         32         91         15         61.3         85         5         5 Importation         1			14		9			2	1	
Importation	Possession	532	98	306	85	73.5	241	11	37	3
Cultivation Cannabis - Total         21         4         8         1         42.9         10         1         -           Cannabis - Total         727         134         405         101         69.6         336         17         42           Controlled Drugs (Trafficking)         -         -         1         -         -         1         -				91	15	61.3	85	5	5	-
Cannabis - Total         727         134         405         101         69.6         336         17         42           Controlled Drugs (Trafficking)         -         -         1         -         -         1         -				- 8	- 1	42.9	- 10	- 1	-	
Possession									42	3
Possession	Controlled Drugs (Trafficking)	-	-	1	-	-	1	-	-	-
Restricted Drugs - Total         -         -         -         -         1         - <td>Possession</td> <td>-</td> <td>-</td> <td>-</td> <td>1</td> <td>-</td> <td>-</td> <td>-</td> <td>-</td> <td>-</td>	Possession	-	-	-	1	-	-	-	-	-
Drugs - Total         823         151         423         111         64.9         362         19         43           Bankruptcy Act         2          - <td></td> <td>-</td> <td>-</td> <td>-</td> <td>-</td> <td>-</td> <td>-</td> <td>-</td> <td>-</td> <td>-</td>		-	-	-	-	-	-	-	-	-
Bankruptcy Act 2	Restricted Drugs - Total	•	•	-	1	-	-	-	-	-
Canada Shipping Act     159     29     35     122     98.7     35     -     -       Customs Act     59     11     -     38     64.4     -     -     -       Excise Act     37     7     11     9     54.1     10     -     -       Immigration Act     1      -     2     200.0     -     -     -       Other     397     73     236     48     71.5     55     3     -       Other Federal Statutes - Total     655     120     282     219     76.5     100     3     -	Drugs - Total	823	151	423	111	64.9	362	19	43	3
Customs Act     59     11     -     38     64.4     -     -     -       Excise Act     37     7     11     9     54.1     10     -     -       Immigration Act     1      -     2     200.0     -     -     -       Other     397     73     236     48     71.5     55     3     -       Other Federal Statutes - Total     655     120     282     219     76.5     100     3     -								-	-	-
Excise Act     37     7     11     9     54.1     10     -     -       Immigration Act     1      -     2     200.0     -     -     -       Other     397     73     236     48     71.5     55     3     -       Other Federal Statutes - Total     655     120     282     219     76.5     100     3     -								-	-	
Other         397         73         236         48         71.5         55         3         -           Other Federal Statutes - Total         655         120         282         219         76.5         100         3         -					9			-	-	
Other Federal Statutes - Total 655 120 282 219 76.5 100 3 -				- 224			-	- o	-	
									-	
	ALL INCIDENTS - TOTAL	34,679	6,370	10,521	5,641	46.6	5,842	1,027	1,993	439

Table 3.3 Police Reported Incidents, by Most Serious Offence, Canada and the Provinces/Territories, 1998 - Continued

PRINCE EDWARD ISLAND	Actual Number <sup>1</sup>	Rate <sup>2</sup>	Ot	fences Cleare	ed	Adults C	harged <sup>4</sup>	Youths C	harged <sup>4</sup>
population: 136,388  Most Serious Offence	Number		By Charge	Other- wise	Clearance Rate <sup>3</sup>	Male	Female	Male	Female
First degree murder	-	-	-	-	-	-	-	-	
Second degree murder Manslaughter	-	-	-	-	-	-	-	-	
Infanticide	-	-	-	-	_	-	-	-	
Homicide - Total	-	-	-	-	-	-	-	-	
Attempted Murder	1	1	1	-	100.0	-	1	-	-
Sexual assault	154	113	65	52	76.0	34	1	8	-
Sexual assault with weapon	1	1	-	-	-	-	-	-	
Aggravated sexual assault	1	1	1	-	100.0	1	-	-	
Sexual Assault - Total	156	114	66	52	75.6	35	1	8	-
Assault	690	506	226	300	76.2	151	25	29	10
Assault with weapon/causing bodily harm	65	48	50	10	92.3	37	2	5	
Aggravated assault	7	- 5	3	2	- 71 /	2	-	- 1	-
Unlawfully causing bodily harm Discharge firearm with intent	3	2	3	-	71.4 100.0	3	-	!	-
Police	16	12	15	1	100.0	9	1	_	
Other peace-public officers	1	1	-	1	100.0	-	-	-	-
Other assaults	14	10	6	6	85.7	3	-	-	-
Non-Sexual Assault - Total	796	584	303	320	78.3	205	28	35	10
Other Sexual Offences	14	10	14	4	128.6	7	1	-	-
Abduction of person < 14	2	1	1	1	100.0	1	-	-	-
Abduction of person < 16	-	-	-	-	-	-	-	-	-
Abduct contravening custody order	1	1	1	-	100.0	-	1	-	-
Abduction no custody order	3	2	2	- 1	100.0	- 1	- 1	-	-
Abduction - Total	3	2	2		100.0	!	'	-	
Robbery with firearms	1	1	1	-	100.0	1	-	-	-
With other offensive weapons Other robbery	13 10	10 7	10 4	2 1	92.3 50.0	6 3	2 2	3 3	1
Robbery - Total	2 <b>4</b>	18	15	3	<b>75.0</b>	10	4	6	1
Crimes of Violence - Total	994	729	401	380	78.6	258	36	49	11
Business premises	224	164	56	29	37.9	52	2	6	
Residence	380	279	59	56	30.3	54	1	22	
Other	96	70	6	19	26.0	5	-	2	-
Breaking and Entering - Total	700	513	121	104	32.1	111	3	30	-
Automobiles	109	80	19	17	33.0	14	-	8	1
Trucks	49	36	11	6	34.7	7	-	3	4
Motorcycles	5	4	1	1	40.0	-	-	1	-
Other Motor Vehicle Theft - Total	18 181	13 133	3 34	7 31	55.6 <b>35.9</b>	2 23	-	1 13	5
		100	01	01		20		10	
Bicycles	2	1	-	1	50.0	-	-	-	
From motor vehicles	20 5	15 4	2	3 2	15.0 80.0	-	-	2	
Shoplifting Other	40	29	3	8	27.5	-	1	-	
Theft Over \$5,000 - Total	67	49	5	14	28.4	-	1	2	-
Bicycles	249	183	3	68	28.5	1	-	4	-
From motor vehicles	709	520	35	123	22.3	18	2	13	
Shoplifting	290	213	127	127	87.6	66	29	32	6
Other	1,007	738	101	259	35.7	49	8	32	1
Theft \$5,000 and Under - Total	2,255	1,653	266	577	37.4	134	39	81	7
	50	37	33	7	80.0	18	2	7	2
Have Stolen Goods - Total									_
Cheques	222	163	103	58	72.5	32	20	3	
Cheques Credit Cards	22	16	5	8	59.1	2	1	2	
Cheques									1 - - 1

Table 3.3 Police Reported Incidents, by Most Serious Offence, Canada and the Provinces/Territories, 1998 - Continued

By Other   Clearance   By Other   Clearance   Mais   Female   Mais   Female   Female   Mais   Mais   Female   Mais   Mais   Female   Mais   Mais   Mais   Female   Mais   Ma	PRINCE EDWARD ISLAND population: 136,388	Actual Number <sup>1</sup>	Rate <sup>2</sup>	0	ffences Cleare	ed	Adults C	harged <sup>4</sup>	Youths C	harged <sup>4</sup>
Friedling flours		Number					Male	Female	Male	Femal
Procuring 1 1 1	Davidu kawa									
Other Crimes - 1		- 1	- 1	-	-	-	-	-	-	
Belling houses		-	-	-	-	-	-	-	-	
Gaming house Offer	Prostitution - Total	1	1	-	-	-	-	-	-	
Other Germing and Betting - Total 1 1		-	-	-	-	-	-	-	-	
Caming and Betting - Total   1   1   1   1   1   1   1   1   1		-	-	-	-	-	-	-	-	
Explosives 5 4 4 . 3 60.0		•	•	-	-	-	-	-	-	
Prohibited wasporss 6 6 4 4 4 - 66.7 1 1 1 - 7 1 1 1 1 1 1 1 1 1 1 1 1 1 1	•				2	60.0				
Restricted waspons 7 5 1 4 4 71.4	Prohibited weapons			4			1	1	-	
Offensive Weapons - Total 37 27 16 12 75.7 7 1 1 1 Aron 30 22 2 7 30.0 1 - 4 Ball violations 37 277 29 5 91.0 8 1 1 3 Ball violations 37 277 29 5 91.0 8 1 1 3 Ball violations 37 277 29 5 91.0 18 1 3 Counterfeiting purency 34 25 1 10 32.4 - 1 - 3 Disturbing the peace 663 486 55 279 50.4 50 4 6 Escape custody 2 1 18 2 11 54.0 0 - 2 - 3 Disturbing the peace 663 486 55 279 50.4 50 4 6 Escape custody 2 1 18 2 11 54.0 0 - 2 - 3 Disturbing the peace 663 486 55 279 50.4 50 4 6 Escape custody 7 2 18 2 11 54.0 0 - 2 - 3 Disturbing the peace 663 486 55 279 50.4 50 4 6 Escape custody 7 2 18 2 11 54.0 0 - 2 - 3 Disturbing the peace 663 486 55 279 50.4 50 4 6 Escape custody 7 2 18 1 54.0 0 0 - 2 - 3 Disturbing the peace 663 486 55 279 50.4 50 0 - 3 Disturbing the peace 663 486 55 279 50.4 50 0 - 3 Disturbing the peace 663 486 55 279 50.4 50 0 - 3 Disturbing the peace 663 486 50 0 0 0 0 0 0 0 0 0 0 0 0 0 0 0 0 0 0	Restricted weapons						-	-	-	
Arcen								- 1	-	
Ball vilolations 37 27 29 5 919 8 1 3 3 1 3 3 1 5 1 3 1 3 1 3 1 3 1 3 1 3	·							•		
Counterfelling currency  34								1		
Escape Custody	Counterfeiting currency	34	25	1	10	32.4	-	1	-	
Indecent Acts   24	Disturbing the peace						50	4	6	
Kidnapping 1 1 1 1 1 1 100.0							2	-	-	
Public morals of 7 5 2 28.6	Kidnapping	1	1		1		-	-	-	
Prisoner unlawfully at large	Public morals			-			-	-	-	
Trespass at night   36								- 1	-	
Other Criminal Code offences         1,496         1,097         381         565         63.2         166         26         16         9           Other Crimines - Total         3,820         2,801         633         1,258         49.5         314         39         60         3           TOTAL CRIMINAL CODE (excluding traffic)         8,561         6,277         1,669         2,471         48.4         918         148         252         3           Criminal Code Traffic - Total         609         447         530         32         92.3         420         39             Criminal Code Traffic - Total         609         447         530         32         92.3         420         39              Possession         1         6,723         2,199         2,503         51.3         1,338         187         252         3           Possession         1         7,70         6,723         2,190         2,503         51.3         1,338         187         252         3           Possession         1         7         7         7         70.0         4         -         -         -         -	Trespass at night							-	1	
Other Crimes - Total   3,820   2,801   633   1,258   49.5   314   39   60   1	Mischief									2
TOTAL CRIMINAL CODE (excluding traffic)   8,561   6,277   1,669   2,471   48.4   918   148   252   3.	Other Criminal Code offences	1,496	1,097	381	565	63.2	166	26	16	
Criminal Code Traffic - Total         609         447         530         32         92.3         420         39             TOTAL CRIMINAL CODE (including traffic)         9,170         6,723         2,199         2,503         51.3         1,338         187         252         3           Possession         1         - <td>Other Crimes - Total</td> <td>3,820</td> <td>2,801</td> <td>633</td> <td>1,258</td> <td>49.5</td> <td>314</td> <td>39</td> <td>60</td> <td>8</td>	Other Crimes - Total	3,820	2,801	633	1,258	49.5	314	39	60	8
TOTAL CRIMINAL CODE (including traffic)   9,170   6,723   2,199   2,503   51.3   1,338   187   252   3.	TOTAL CRIMINAL CODE (excluding traffic)	8,561	6,277	1,669	2,471	48.4	918	148	252	34
Possession	Criminal Code Traffic - Total	609	447	530	32	92.3	420	39		••
Trafficking Importation	TOTAL CRIMINAL CODE (including traffic)	9,170	6,723	2,199	2,503	51.3	1,338	187	252	34
Importation	Possession Trafficking	-	-	-	-	-	-	-	-	-
Heroin - Total		-	-	-	-	-	-	-	-	
Trafficking         9         7         3         2         55.6         1         2         -           Importation         - <td>Heroin - Total</td> <td>-</td> <td>-</td> <td>-</td> <td>-</td> <td>-</td> <td>-</td> <td>-</td> <td>-</td> <td></td>	Heroin - Total	-	-	-	-	-	-	-	-	
Importation   19	Possession	10	7	7	-	70.0	4	-	-	
Cocaine - Total         19         14         10         2         63.2         5         2         -           Possession         11         8         3         -         27.3         2         -         1           Importation         1         1         -         -         -         -         -           Other Drugs - Total         17         12         3         1         23.5         2         -         1           Possession         111         81         77         10         78.4         58         4         10           Trafficking         82         60         29         5         41.5         16         5         -           Importation         1         1         -	Trafficking	9	7	3		55.6	1	2	-	-
Possession   11		- 19	14	10		63.2	5	2	-	
Trafficking         5         4         -         1         20.0         -								_	1	
Other Drugs - Total         17         12         3         1         23.5         2         -         1           Possession         111         81         77         10         78.4         58         4         10           Trafficking         82         60         29         5         41.5         16         5         -           Importation         1         1         1         -         <	Trafficking							-	-	
Possession   111	Importation				<del>-</del>	-	-	-	<del>-</del>	
Trafficking         82         60         29         5         41.5         16         5	·							-		
Importation									10	
Cultivation Cannabis - Total         21         15         2         4         28.6         2         -         -           Cannabis - Total         215         158         108         19         59.1         76         9         10           Controlled Drugs (Trafficking)         -         <				29	5 -	41.5	-	5	-	
Controlled Drugs (Trafficking)         - <th< td=""><td>Cultivation</td><td>21</td><td>15</td><td></td><td></td><td></td><td></td><td>-</td><td>-</td><td></td></th<>	Cultivation	21	15					-	-	
Possession		215	158	108	19	59.1	76	9	10	
Trafficking Restricted Drugs - Total         -	Controlled Drugs (Trafficking)	-	-	-	-	-	-	-	-	
Restricted Drugs - Total         - <td>Possession</td> <td>-</td> <td>-</td> <td>-</td> <td>-</td> <td>-</td> <td>-</td> <td>-</td> <td>-</td> <td>-</td>	Possession	-	-	-	-	-	-	-	-	-
Drugs - Total         251         184         121         22         57.0         83         11         11           Bankruptcy Act         -		-	-	-	-	-	-	-	-	-
Bankruptcy Act										
Canada Shipping Act       88       65       6       75       92.0       5       1       -         Customs Act       3       2       -		251	184	121	22	57.0	83	11	11	
Customs Act     3     2     -     -     -     -     -     -       Excise Act     32     23     4     4     25.0     2     -     -       Immigration Act     -     -     -     -     -     -     -     -     -     -     -       Other     34     25     3     3     17.6     2     -     1       Other Federal Statutes - Total     157     115     13     82     60.5     9     1     -						92 N		- 1	-	
Immigration Act Other         34         25         3         3         17.6         2         -         1           Other Federal Statutes - Total         157         115         13         82         60.5         9         1         -	Customs Act	3	2	-	-	-	-	-	-	
Other         34         25         3         3         17.6         2         -         1           Other Federal Statutes - Total         157         115         13         82         60.5         9         1         -	Excise Act	32	23	4	4	25.0	2	-	-	
		34	25	3	3	17.6	2	-	1	
ALL INCIDENTS - TOTAL 9.578 7.023 2.333 2.607 51.6 1.430 199 263 3.	Other Federal Statutes - Total	157	115	13	82	60.5	9	1	-	
	ALL INCIDENTS - TOTAL	9.578	7.023	2.333	2.607	51.6	1.430	199	263	34

Table 3.3 Police Reported Incidents, by Most Serious Offence, Canada and the Provinces/Territories, 1998 - Continued

population: 934,587  Most Serious Offence  First degree murder Second degree murder	Number <sup>1</sup>		By Charge	Other-	Clearance	Male	Female	Male	Female
			Criaryc	wise	Rate <sup>3</sup>				
	4.7				74.5				
	17 6	2 1	11 6	2	76.5 100.0	8 7	3	4	-
Manslaughter	-	-	-	-	100.0	-	-	-	-
Infanticide	1		1	-	100.0	-	1	-	-
Homicide - Total	24	3	18	2	83.3	15	4	4	-
Attempted Murder	11	1	6	2	72.7	4	3	-	-
Sexual assault	928	99	383	160	58.5	237	5	41	-
Sexual assault with weapon	13	1	9	-	69.2	9	-	2	-
Aggravated sexual assault	10	1	6	1	70.0	5	-	2	-
Sexual Assault - Total	951	102	398	161	58.8	251	5	45	-
Assault	6,502	696	2,499	2,023	69.5	1,835	306	220	86
Assault with weapon/causing bodily harm	706	76	487	66	78.3	363	66	84	23
Aggravated assault	61	7	49	2	83.6	46	7	9	2
Unlawfully causing bodily harm Discharge firearm with intent	152 5	16 1	109 3	24	87.5 60.0	81 2	13 1	16	10
Police	125	13	117	4	96.8	65	22	16	5
Other peace-public officers	9	1	7	1	88.9	5	2	-	-
Other assaults	64	7	28	19	73.4	18	1	-	-
Non-Sexual Assault - Total	7,624	816	3,299	2,139	71.3	2,415	418	345	126
Other Sexual Offences	72	8	28	15	59.7	17	3	1	-
Abduction of person < 14	5	1	1	1	40.0	-	1	-	-
Abduction of person < 16	-	-	-	-	-	-	-	-	-
Abduct contravening custody order	7	1	1	4	71.4	1	-	-	-
Abduction no custody order	3		1	2	100.0	1	-	-	-
Abduction - Total	15	2	3	7	66.7	2	1	-	-
Robbery with firearms	93	10	30	-	32.3	28	-	7	1
With other offensive weapons	118 247	13 26	44 89	2	39.0	33 71	3 13	29 37	1
Other robbery Robbery - Total	458	4 <b>9</b>	163	13 <b>15</b>	41.3 <b>38.9</b>	132	16	<b>73</b>	6 <b>8</b>
Crimes of Violence - Total	9,155	980	3,915	2,341	68.3	2,836	450	468	134
Business premises	2,062	221	280	78	17.4	311	11	123	13
Residence	5,431	581	635	313	17.5	462	54	400	32
Other	1,625	174	166	63	14.1	119	3	124	7
Breaking and Entering - Total	9,118	976	1,081	454	16.8	892	68	647	52
Automobiles	1,665	178	215	94	18.6	149	6	116	17
Trucks	866	93	84	24	12.5	49	1	57	11
Motorcycles Other	98 187	10 20	11 15	8 17	19.4 17.1	5 16	-	6 7	-
Motor Vehicle Theft - Total	2,816	<b>301</b>	325	143	16.6	219	7	186	28
Bicycles	21	2		5	23.8				
From motor vehicles	131	14	6	9	23.6 11.5	3	-	3	-
Shoplifting	30	3	7	10	56.7	4	2	-	2
Other	251	27	39	27	26.3	25	13	5	-
Theft Over \$5,000 - Total	433	46	52	51	23.8	32	15	8	2
Bicycles	1,278	137	29	56	6.7	17	2	9	2
From motor vehicles	7,484	801	217	90	4.1	172	6	103	3
Shoplifting	3,124	334	2,134	528	85.2	1,036	721	363	310
Other Theft \$5,000 and Under - Total	9,902 <b>21,788</b>	1,060 <b>2,331</b>	778 <b>3,158</b>	955 <b>1,629</b>	17.5 <b>22.0</b>	473 <b>1,698</b>	128 <b>857</b>	162 <b>637</b>	42 <b>357</b>
Have Stolen Goods - Total	396	42	270	57	82.6	157	25	44	5
Cheques	1,398	150	507	213	51.5	264	196	9	3
Credit Cards	501	54	173	34	41.3	204 76	45	4	3 1
	1,514	162	709	259	63.9	230	135	23	16
Other									
Fraud - Total	3,413	365	1,389	506	55.5	570	376	36	20

Table 3.3 Police Reported Incidents, by Most Serious Offence, Canada and the Provinces/Territories, 1998 - Continued

NOVA SCOTIA	Actual Number <sup>1</sup>	Rate <sup>2</sup>	0	ffences Clear	ed	Adults C	harged <sup>4</sup>	Youths C	harged <sup>4</sup>
population: 934.587  Most Serious Offence	number .		By Charge	Other- wise	Clearance Rate <sup>3</sup>	Male	Female	Male	Femal
Davidu kawa									
Bawdy house Procuring	6	1	6	-	100.0	- 5	3	-	
Other	180	19	166	10	97.8	57	103	_	11
Prostitution - Total	186	20	172	10	97.8	62	106	-	12
Betting house	-	-	-	-	-	-	-	-	
Gaming house	14	1	7	3	71.4	7	-	-	
Other  Gaming and Betting - Total	15 <b>29</b>	2 <b>3</b>	1 <b>8</b>	3 <b>6</b>	26.7 <b>48.3</b>	1 <b>8</b>	-	2 <b>2</b>	
•							-	2	
Explosives Prohibited weapons	12 56	1 6	1 31	4 16	41.7 83.9	1 21	1	3	
Restricted weapons	35	4	14	2	45.7	8	1	2	
Other	386	41	201	72	70.7	110	11	28	3
Offensive Weapons - Total	489	52	247	94	69.7	140	13	33	3
Arson	422	45	62	31	22.0	29	6	30	1
Bail violations Counterfeiting currency	728 379	78 41	607 8	25 15	86.8 6.1	339 7	36 2	113	23
Disturbing the peace	3,092	331	245	1,298	49.9	194	32	34	10
Escape custody	34	4	32	3	102.9	12	3	13	
Indecent Acts	167	18	31 9	36	40.1	24 9	-	4	2
Kidnapping Public morals	11 21	1 2	3	3	81.8 28.6	3	-	-	
Obstruct peace officer	108	12	104	8	103.7	51	12	6	-
Prisoner unlawfully at large	54	6	39	3	77.8	30	1	-	1
Trespass at night Mischief	250 11,942	27 1,278	21 792	41 1,305	24.8 17.6	13 462	- 51	12 270	26
Other Criminal Code offences	11,942	1,276	3,368	2,677	54.7	1,841	233	436	75
Other Crimes - Total	28,956	3,098	5,748	5,555	39.0	3,224	495	953	160
TOTAL CRIMINAL CODE (excluding traffic)	76,075	8,140	15,938	10,736	35.1	9,628	2,293	2,979	758
Criminal Code Traffic - Total	3,303	353	2,722	162	87.3	2,283	234		
TOTAL CRIMINAL CODE (including traffic)	79,378	8,493	18,660	10,898	37.2	11,911	2,527	2,979	758
Possession	2		-	-	-	-	-	-	-
Trafficking	2 2		-	=	-	=	-	=	-
Importation Heroin - Total	6	1		-	-		-		
Possession	68	7	24	8	47.1	28	3	2	1
Trafficking	154	16	152	4	101.3	144	21	6	
Importation	1		-	-	-	-	-	-	-
Cocaine - Total	223	24	176	12	84.3	172	24	8	1
Possession	94	10	52	11	67.0	9	3	3	
Trafficking Importation	37 19	4 2	17 10	6 1	62.2 57.9	15 7	4 1	5 2	3
Other Drugs - Total	150	16	<b>79</b>	18	64.7	31	8	10	3
Possession	1,033	111	634	181	78.9	491	46	71	7
Trafficking	333	36	227	18	73.6	166	27	19	1
Importation	10	1	1	-	10.0	1	-	-	
Cultivation Cannabis - Total	271 <b>1,647</b>	29 <b>176</b>	68 <b>930</b>	36 <b>235</b>	38.4 <b>70.7</b>	63 <b>721</b>	10 <b>83</b>	1 <b>91</b>	
							03		
Controlled Drugs (Trafficking)	4		4	-	100.0	3	-	1	
Possession Trafficking	-	-	-	-	-	-	-	-	-
Restricted Drugs - Total	-	-	-	-	-	-	-	-	
Drugs - Total	2,030	217	1,189	265	71.6	927	115	110	12
Bankruptcy Act	7	1	2	_	28.6	1	-	_	
Canada Shipping Act	122	13	2	93	77.9	2	-	-	
Customs Act	19	2	3	4	36.8	3	-	-	
Excise Act Immigration Act	67 165	7 18	25 24	5 89	44.8 68.5	17 7	5	1	
Other	274	29	123	98	80.7	44	14	26	18
Other Federal Statutes - Total	654	70	179	289	71.6	74	19	27	18
ALL INCIDENTS - TOTAL	82,062	8,781	20,028	11,452	38.4	12,912	2,661	3,116	788

Table 3.3 Police Reported Incidents, by Most Serious Offence, Canada and the Provinces/Territories, 1998 - Continued

NEW BRUNSWICK	Actual Number <sup>1</sup>	Rate <sup>2</sup>	Ot	fences Cleare	ed	Adults C	harged <sup>4</sup>	Youths C	harged <sup>4</sup>
population: 752,999  Most Serious Offence	Number		By Charge	Other- wise	Clearance Rate <sup>3</sup>	Male	Female	Male	Female
First degree murder	2		2	-	100.0	1	-	- 1	-
Second degree murder Manslaughter	3		3	-	100.0	2	-		-
Infanticide	-	-	-	-	-	_	-	-	
Homicide - Total	5	1	5	-	100.0	3	-	1	-
Attempted Murder	3		4	-	133.3	4	-	-	-
Sexual assault	846	112	330	200	62.6	201	4	36	-
Sexual assault with weapon	14	2	7	3	71.4	6	-	1	-
Aggravated sexual assault	6	1	1	1	33.3	1	-	-	-
Sexual Assault - Total	866	115	338	204	62.6	208	4	37	-
Assault	4,480	595	1,572	1,724	73.6	947	195	209	111
Assault with weapon/causing bodily harm	647	86	326	167	76.2	223	40	52	12
Aggravated assault	34	5	23	4	79.4	18	-	3	-
Unlawfully causing bodily harm	57	8	28	16	77.2	20	4	3	4
Discharge firearm with intent	5 190	1	4	- 10	80.0	2 87	- 14	9	8
Police Other peace-public officers	180 34	24 5	141 28	13 1	85.6 85.3	9	16	11	4
Other assaults	99	13	29	40	69.7	17	_	4	2
Non-Sexual Assault - Total	5,536	735	2,151	1,965	74.3	1,323	255	291	141
Other Sexual Offences	58	8	18	14	55.2	17	-	2	-
Abduction of person < 14	8	1	3	_	37.5	2	1	_	_
Abduction of person < 16	-	-	1	-	-	1	-	-	-
Abduct contravening custody order	5	1	-	5	100.0	-	-	-	-
Abduction no custody order	6	1	2	1	50.0	1	1	-	-
Abduction - Total	19	3	6	6	63.2	4	2	-	-
Robbery with firearms	40	5	16	4	50.0	11	1	6	-
With other offensive weapons	41	5	20	10	73.2	10	2	7	1
Other robbery Robbery - Total	64 <b>145</b>	8 <b>19</b>	24 <b>60</b>	3 <b>17</b>	42.2 <b>53.1</b>	17 <b>38</b>	3 <b>6</b>	4 <b>17</b>	5 <b>6</b>
Crimes of Violence - Total	6,632	881	2,582	2,206	72.2	1,597	267	348	147
Business premises	1,454	193	229	94	22.2	167	5	134	4
Residence	3,101	412	372	263	20.5	236	9	167	20
Other	1,019	135	77	68	14.2	65	-	54	2
Breaking and Entering - Total	5,574	740	678	425	19.8	468	14	355	26
Automobiles	701	93	122	97	31.2	77	2	49	13
Trucks	260	35	50	31	31.2	35	-	23	1
Motorcycles	77	10	14	4	23.4	12	-	9	-
Other Motor Vehicle Theft - Total	261 <b>1,299</b>	35 <b>173</b>	33 <b>219</b>	18 <b>150</b>	19.5 <b>28.4</b>	32 <b>156</b>	1 <b>3</b>	19 <b>100</b>	14
								10	
Bicycles From motor vehicles	197 349	26 46	13 16	27 32	20.3	6 6	- 1	10 7	- 1
Shoplifting	349 157	46 21	16 84	32 39	13.8 78.3	32	23	25	11
Other	486	65	55	55	22.6	39	9	11	5
Theft Over \$5,000 - Total	1,189	158	168	153	27.0	83	33	53	17
Bicycles	891	118	28	57	9.5	11	-	20	-
From motor vehicles	1,988	264	163	79	12.2	110	10	99	1
Shoplifting	1,374	182	817	298	81.1	380	202	195	91
Other Theft \$5,000 and Under - Total	5,743 <b>9,996</b>	763 <b>1,327</b>	668 <b>1,676</b>	871 <b>1,305</b>	26.8 <b>29.8</b>	350 <b>851</b>	100 <b>312</b>	172 <b>486</b>	30 <b>122</b>
, s , s s a la s la s la s la s la s la		66	333	81	83.0	201	19	74	11
Have Stolen Goods - Total	499			0.	55.0	201	.,	, ,	
Have Stolen Goods - Total	499			224	/2.2	202	124	2	1
Cheques	1,141	152	474	236	62.2 45.0	202	134 15	2	
Cheques Credit Cards	1,141 302	152 40	474 108	28	45.0	39	15	3	1 2 3
Cheques	1,141	152	474						

Table 3.3 Police Reported Incidents, by Most Serious Offence, Canada and the Provinces/Territories, 1998 - Continued

NEW BRUNWICK	Actual Number <sup>1</sup>	Rate <sup>2</sup>	0	ffences Cleare	ed	Adults C	harged <sup>4</sup>	Youths C	harged <sup>4</sup>
population: 752,999  Most Serious Offence	Number		By Charge	Other- wise	Clearance Rate <sup>3</sup>	Male	Female	Male	Female
Bawdy house	2		_	1	50.0	_	_	_	_
Procuring	21	3	18	-	85.7	10	7	-	1
Other	6	1	2	2	66.7	1	1	-	-
Prostitution - Total	29	4	20	3	79.3	11	8	-	1
Betting house	-	-	-	-	-	-	-	-	-
Gaming house Other	1	-	3	-	300.0	-	-	-	1
Gaming and Betting - Total	1		3	-	300.0	-	-	-	1
Explosives	7	1	_	_	_	_	-	_	-
Prohibited weapons	44	6	24	6	68.2	13	1	9	-
Restricted weapons	36	5	18	8	72.2	12	-	-	
Other Offensive Weapons - Total	134 <b>221</b>	18 <b>29</b>	62 <b>104</b>	33 <b>47</b>	70.9 <b>68.3</b>	40 <b>65</b>	3 <b>4</b>	2 <b>11</b>	2 <b>2</b>
·	301	40	26	52	25.9	19	4	10	1
Arson Bail violations	224	30	190	27	96.9	108	13	21	13
Counterfeiting currency	302	40	34	17	16.9	11	9	1	-
Disturbing the peace	1,942	258	180	1,066	64.2	122	19	18	5
Escape custody	44	6	33	1	77.3	18	2	5	6
Indecent Acts Kidnapping	145 12	19 2	32 7	46 4	53.8 91.7	24 6	1	6	-
Public morals	16	2	5	3	50.0	3	2	-	
Obstruct peace officer	182	24	138	21	87.4	62	7	6	-
Prisoner unlawfully at large	61	8	51	9	98.4	12	-	29	7
Trespass at night Mischief	226 6,561	30 871	23 679	62 1,039	37.6 26.2	15 272	42	9 218	23
Other Criminal Code offences	8,578	1,139	3,142	2,667	67.7	1,374	222	494	180
Other Crimes - Total	18,845	2,503	4,667	5,064	51.6	2,122	333	828	239
TOTAL CRIMINAL CODE (excluding traffic)	46,658	6,196	11,367	9,883	45.5	5,996	1,238	2,265	582
Criminal Code Traffic - Total	3,533	469	2,735	239	84.2	2,252	209		
TOTAL CRIMINAL CODE (including traffic)	50,191	6,665	14,102	10,122	48.3	8,248	1,447	2,265	582
Possession	2		1	-	50.0	1	-	-	-
Trafficking	1		-	-	-	-	-	-	-
Importation Heroin - Total	3	- 	1	-	33.3	1	-		
Possession	74	10	45	9	73.0	34	8		
Trafficking	102	14	44	11	53.9	30	8	4	-
Importation	4	1	-	-	-	-	-	-	-
Cocaine - Total	180	24	89	20	60.6	64	16	4	-
Possession	266	35	154	30	69.2	116	13	20	2
Trafficking	107	14	47	10	53.3	34	9	9	1
Importation Other Drugs - Total	21 <b>394</b>	3 <b>52</b>	10 <b>211</b>	1 <b>41</b>	52.4 <b>64.0</b>	7 <b>157</b>	22	1 <b>30</b>	3
•	889	118	595				34		7
Possession Trafficking	223	30	111	155 13	84.4 55.6	387 92	7	122 17	2
Importation	4	1	-	-	-	-	-	-	-
Cultivation	292	39	68	52	41.1	68	17	-	1
Cannabis - Total	1,408	187	774	220	70.6	547	58	139	10
Controlled Drugs (Trafficking)	7	1	6	-	85.7	6	-	-	-
Possession	-	-	-	-	-	-	-	-	-
Trafficking	1		-	-	-	-	-	-	-
Restricted Drugs - Total	1		-	-	-	-	-	-	-
Drugs - Total	1,993	265	1,081	281	68.3	775	96	173	13
Bankruptcy Act	5	1	2	-	40.0	2	-	-	-
Canada Shipping Act Customs Act	271 57	36 8	3 3	22 8	9.2 19.3	3 3	2	-	-
Excise Act	290	39	42	9	17.6	33	10	-	-
Immigration Act	73	10	2	39	56.2	2	-	-	-
Other	220	29	49	56	47.7	16	2	6	4
Other Federal Statutes - Total	916	122	101	134	25.7	59	14	6	4
ALL INCIDENTS - TOTAL	53,100	7,052	15,284	10,537	48.6	9,082	1,557	2,444	599

Table 3.3 Police Reported Incidents, by Most Serious Offence, Canada and the Provinces/Territories, 1998 - Continued

QUEBEC population: 7,333,283	Actual Number <sup>1</sup>	Rate <sup>2</sup>	0	ffences Cleare	ed	Adults C	harged <sup>4</sup>	Youths C	harged <sup>4</sup>
Most Serious Offence	Number		By Charge	Other- wise	Clearance Rate <sup>3</sup>	Male	Female	Male	Female
First degree murder	99	1	35	19	54.5	32	3	2	
Second degree murder	27		25	- 19	92.6	32 19	3 4	5	-
Manslaughter	10		9	-	90.0	13	i	1	-
Infanticide	1		1	-	100.0	-	1	-	-
Homicide - Total	137	2	70	19	65.0	64	9	8	-
Attempted Murder	267	4	178	12	71.2	137	18	26	1
Sexual assault	3,065	42	1,318	829	70.0	961	17	140	5
Sexual assault with weapon	103	1	29	15	42.7	23	- 1	4	-
Aggravated sexual assault Sexual Assault - Total	68 <b>3,236</b>	1 <b>44</b>	40 <b>1,387</b>	17 <b>861</b>	83.8 <b>69.5</b>	30 <b>1,014</b>	1 <b>18</b>	3 <b>147</b>	5
Assault	25,003	341	12,926	8,346	85.1	9,480	1,305	1,069	323
Assault with weapon/causing bodily harm	6,335	86	3,637	1,327	78.4	2,719	380	483	78
Aggravated assault	368	5	244	69	85.1	214	23	23	1
Unlawfully causing bodily harm	267	4	185	69	95.1	133	24	29	3
Discharge firearm with intent	69	1	36	11	68.1	25	1	7	-
Police	1,884	26	1,686	119	95.8	1,148	247	88	26
Other peace-public officers Other assaults	185 255	3 3	158 152	21 67	96.8 85.9	105 94	13 18	19 14	2
Non-Sexual Assault - Total	34,366	4 <b>69</b>	19,024	10,029	85.9 <b>84.5</b>	13,918	2,011	1,732	433
Other Sexual Offences	1,037	14	347	268	59.3	247	8	21	-
Abduction of person < 14	22		7	5	54.5	2	4	1	_
Abduction of person < 16	4		1	1	50.0	-	-	-	-
Abduct contravening custody order	48	1	19	19	79.2	7	8	-	-
Abduction no custody order	19		14	3	89.5	6	5	-	-
Abduction - Total	93	1	41	28	74.2	15	17	1	-
Robbery with firearms	1,881	26	484	104	31.3	331	15	57	1
With other offensive weapons	2,263	31	683	84	33.9	457	41	135	10
Other robbery	3,866	53 100	1,077	315	36.0	651	49 105	405	31
Robbery - Total	8,010	109	2,244	503	34.3	1,439	105	597	42
Crimes of Violence - Total	47,146	643	23,291	11,720	74.3	16,834	2,186	2,532	481
Business premises Residence	22,216 73,415	303 1,001	2,280 7,098	818 4,394	13.9 15.7	1,602 4,088	59 250	497 1,824	23 100
Other	2,143	29	1,096	4,394 85	10.4	110	250 4	53	100
Breaking and Entering - Total	97,774	1,333	9,515	5,297	15.1	5,800	313	2,374	123
Automobiles	28,175	384	2,108	757	10.2	1,450	79	616	20
Trucks	15,301	209	888	311	7.8	681	26	149	8
Motorcycles	1,923	26	151	60	11.0	72	1	65	2
Other	1,845	25	174	41	11.7	119	5	29	-
Motor Vehicle Theft - Total	47,244	644	3,321	1,169	9.5	2,322	111	859	30
Bicycles	48	1	4	2	12.5	4	1	_	-
From motor vehicles	1,480	20	54	18	4.9	56	-	5	-
Shoplifting Other	46 4,537	1 62	9 501	5 236	30.4 16.2	7 373	2 59	1 48	3
Theft Over \$5,000 - Total	6,111	83	568	261	13.6	440	<b>62</b>	54	3
Bicycles	17,981	245	547	469	5.7	279	9	184	4
From motor vehicles	43,191	589	1,695	1,284	6.9	812	35	321	18
Shoplifting	16,449	224	9,565	4,524	85.7	5,421	2,901	1,168	728
Other Theft \$5,000 and Under - Total	50,177 <b>127,798</b>	684 <b>1,743</b>	4,426 <b>16,233</b>	3,994 <b>10,271</b>	16.8 <b>20.7</b>	2,624 <b>9,136</b>	493 <b>3,438</b>	621 <b>2,294</b>	89 <b>839</b>
Have Stolen Goods - Total	2,435	33	1,686	441	87.4	1,315	94	181	17
Cheques	5,234 5 152	71 70	2,309	1,212	67.3	1,366	423	36 72	12
Credit Cards Other	5,153 7,072	70 96	1,790 2,433	767 883	49.6 46.9	1,157 1,673	270 346	73 75	20 10
Fraud - Total	17,459	238	6,532	2,862	53.8	4,196	1,039	184	42
Trada Total	.,,,	200	0,552	2,002	00.0	4,170	1,037	104	72

Table 3.3 Police Reported Incidents, by Most Serious Offence, Canada and the Provinces/Territories, 1998 - Continued

QUEBEC population: 7,333,283	Actual Number <sup>1</sup>	Rate <sup>2</sup>	0	ffences Cleare	ed	Adults C	harged <sup>4</sup>	Youths C	harged <sup>4</sup>
Most Serious Offence	Number .		By Charge	Other- wise	Clearance Rate <sup>3</sup>	Male	Female	Male	Female
Bawdy house	167	2	79	8	52.1	109	209	-	-
Procuring	39	1	28	1	74.4	36	31	-	1
Other Prostitution Total	595	8	506	14 <b>23</b>	87.4 <b>79.4</b>	295	337 <b>577</b>	1 <b>1</b>	4 5
Prostitution - Total	801	11	613			440	5//	'	5
Betting house Gaming house	1 11		1 10	- 1	100.0 100.0	2 11	-	1	
Other	25		14	10	96.0	13	4	-	
Gaming and Betting - Total	37	1	25	11	97.3	26	4	1	
Explosives	78	1	15	7	28.2	9	-	6	
Prohibited weapons	216	3	176	32	96.3	130	9	27	6
Restricted weapons Other	128 575	2 8	83 349	15 91	76.6 76.5	77 283	2 9	5 21	1
Offensive Weapons - Total	997	14	623	145	77.0	4 <b>99</b>	20	59	8
Arson	3,806	52	318	266	15.3	185	47	77	7
Bail violations	6,494	89	5,597	726	97.4	3,611	517	308	41
Counterfeiting currency	21,782	297	184	82	1.2	140	28	6	1
Disturbing the peace	575	8	380	113	85.7	242	49	34	1
Escape custody Indecent Acts	650 1,111	9 15	529 310	89 183	95.1 44.4	174 246	3 4	305 10	12
Kidnapping	759	10	399	79	63.0	381	16	55	12
Public morals	60	1	24	10	56.7	21	2	1	
Obstruct peace officer	1,559	21	1,279	134	90.6	920	134	76	10
Prisoner unlawfully at large	1,104	15	1,019	24	94.5	963	51	16	-
Trespass at night Mischief	302 54,649	4 745	140 3,435	67 3,706	68.5 13.1	93 1,836	8 249	27 721	2 33
Other Criminal Code offences	30,409	415	12,934	9,353	73.3	7,854	1,084	799	114
Other Crimes - Total	125,095	1,706	27,809	15,011	34.2	17,631	2,793	2,496	246
TOTAL CRIMINAL CODE (excludin traffic)	471,062	6,424	88,955	47,032	28.9	57,674	10,036	10,974	1,781
Criminal Code Traffic - Total	33,813	461	19,996	2,057	65.2	16,690	1,789	••	
TOTAL CRIMINAL CODE (including traffic)	504,875	6,885	108,951	49,089	31.3	74,364	11,825	10,974	1,781
Possession	35		25	2	77.1	20	2	-	-
Trafficking	72 16	1	50 5	3	73.6 31.3	61 4	10	2	1
Importation Heroin - Total	123	2	8 <b>0</b>	5	69.1	85	12	2	1
Possession	901	12	666	127	88.0	555	93	16	6
Trafficking	2,029	28	1,061	35	54.0	1,241	227	25	9
Importation	75	1	28	4	42.7	26	33	1	
Cocaine - Total	3,005	41	1,755	166	63.9	1,822	353	42	15
Possession	1,032	14	638	243	85.4	456	59	117	23
Trafficking	693	9 2	534	69 97	87.0 88.9	409	75 5	145 5	39
Importation Other Drugs - Total	135 <b>1,860</b>	25	23 <b>1,195</b>	4 <b>09</b>	86.2	11 <b>876</b>	139	2 <b>67</b>	62
Possession	5,263	72	3,187	1,394	87.0	2,386	238	598	75
Trafficking	2,179	30	1,555	1,374	80.4	1,302	154	469	54
Importation	49	1	12	6	36.7	16	3	-	
Cultivation	2,023	28	625	66	34.2	623	113	28	2
Cannabis - Total	9,514	130	5,379	1,662	74.0	4,327	508	1,095	131
Controlled Drugs (Trafficking)	9		6	1	77.8	4	-	2	-
Possession	27		13	15	103.7	9	1	2	-
Trafficking	7		7	4	157.1	7	1	-	
Restricted Drugs - Total	34		20	19	114.7	16	2	2	-
Drugs - Total	14,545	198	8,435	2,262	73.5	7,130	1,014	1,410	209
Bankruptcy Act	103	1	374	31	393.2	23	8	- 10	-
Canada Shipping Act Customs Act	421 326	6 4	372 46	24 150	94.1 60.1	329 52	19 8	12	
Excise Act	375	5	122	45	44.5	118	39	8	1
Immigration Act	155	2	31	22	34.2	40	3	-	
Other	2,469	34	393	827	49.4	115	14	106	13
Other Federal Statutes - Total	3,849	52	1,338	1,099	63.3	677	91	126	14
ALL INCIDENTS - TOTAL	523,269	7,136	118,724	52,449	32.7	82,171	12,930	12,510	2,004

Table 3.3

Police Reported Incidents, by Most Serious Offence, Canada and the Provinces/Territories, 1998 - Continued

ONTARIO	Actual Number <sup>1</sup>	Rate <sup>2</sup>	Offences Cleared			Adults Charged <sup>4</sup>		Youths Charged <sup>4</sup>	
population: 11,411,547  Most Serious Offence	Number		By Charge	Other- wise	Clearance Rate <sup>3</sup>	Male	Female	Male	Female
First decree sounds	0.7	1		10	70.1	40	F		
First degree murder Second degree murder	87 61	1 1	51 55	10 1	70.1 91.8	48 45	5 11	4 9	-
Manslaughter	6		6	-	100.0	6	-	1	-
Infanticide Homicide - Total	1 <b>155</b>	 1	1 <b>113</b>	- 11	100.0 <b>80.0</b>	- 99	1 <b>17</b>	14	-
Attempted Murder	229	2	165	13	77.7	177	17	24	1
Sexual assault	8,814	77	3,896	2,012	67.0	2,861	50	560	10
Sexual assault with weapon	153	1	3,690	2,012	57.5	2,001	-	10	-
Aggravated sexual assault	45		28	5	73.3	24	1	-	-
Sexual Assault - Total	9,012	79	4,004	2,025	66.9	2,968	51	570	10
Assault	64,162	562	29,358	20,324	77.4	21,028	3,851	3,405	1,725
Assault with weapon/causing bodily harm	12,786	112	8,585	1,405	78.1	5,749	1,177	1,390	359
Aggravated assault Unlawfully causing bodily harm	1,073 781	9 7	769 649	30 75	74.5 92.7	577 473	109 51	123 107	37 38
Discharge firearm with intent	36		17	-	47.2	4/3	-	6	-
Police	1,715	15	1,677	42	100.2	1,037	226	80	51
Other peace-public officers	302	3	263	21	94.0	137	28	15	5
Other assaults Non-Sexual Assault - Total	1,294 <b>82,149</b>	11 <b>720</b>	721 <b>42,039</b>	286 <b>22,183</b>	77.8 <b>78.2</b>	434 <b>29,439</b>	64 <b>5,506</b>	56 <b>5,182</b>	11 <b>2,226</b>
Other Sexual Offences	929	8	678	154	89.6	237	3	43	1
Abduction of person < 14	86	1	16	11	31.4	10	5	3	_
Abduction of person < 16	56		8	8	28.6	6	1	1	-
Abduct contravening custody order	103	1	24	46	68.0	11	14	-	-
Abduction no custody order Abduction - Total	88 <b>333</b>	1 <b>3</b>	20 <b>68</b>	22 <b>87</b>	47.7 <b>46.5</b>	3 <b>30</b>	3 <b>23</b>	2 <b>6</b>	-
									_
Robbery with firearms With other offensive weapons	1,731 4,333	15 38	433 1,172	55 160	28.2 30.7	316 771	24 76	127 544	10 58
Other robbery	3,088	27	925	211	36.8	569	53	463	71
Robbery - Total	9,152	80	2,530	426	32.3	1,656	153	1,134	139
Crimes of Violence - Total	101,959	893	49,597	24,899	73.1	34,606	5,770	6,973	2,377
Business premises	27,698	243	2,473	1,886	15.7	2,021	89	857	76
Residence	61,687	541	6,461	4,905	18.4	3,598	287	2,695	337
Other Breaking and Entering - Total	11,741 <b>101,126</b>	103 <b>886</b>	1,042 <b>9,976</b>	730 <b>7,521</b>	15.1 <b>17.3</b>	564 <b>6,183</b>	19 <b>395</b>	383 <b>3,935</b>	23 <b>436</b>
-									
Automobiles Trucks	30,563 15,902	268 139	2,435 958	2,024 640	14.6 10.0	1,268 495	155 33	1,025 403	180 72
Motorcycles	1,038	9	71	52	11.8	30	1	31	-
Other	2,869	25	240	150	13.6	145	6	87	9
Motor Vehicle Theft - Total	50,372	441	3,704	2,866	13.0	1,938	195	1,546	261
Bicycles	103	_1	-	. 7	6.8		-	-	-
From motor vehicles Shoplifting	3,107	27	84	214	9.6	56	1	40 4	2
Other	107 5,250	1 46	34 583	4 384	35.5 18.4	27 430	13 118	4 66	1 12
Theft Over \$5,000 - Total	8,567	75	701	609	15.3	513	132	110	15
Bicycles	26,158	229	468	1,138	6.1	156	11	268	12
From motor vehicles	90,602	794	2,310	3,622	6.5	920	43	809	37
Shoplifting	27,451	241	16,551	7,427	87.3	8,290	5,877	3,250	2,649
Other Theft \$5,000 and Under - Total	92,142 <b>236,353</b>	807 <b>2,071</b>	7,276 <b>26,605</b>	8,702 <b>20,889</b>	17.3 <b>20.1</b>	3,379 <b>12,745</b>	1,044 <b>6,975</b>	1,592 <b>5,919</b>	499 <b>3,197</b>
Have Stolen Goods - Total	12,815	112	11,590	741	96.2	5,862	1,168	2,156	476
Cheques	12,102	106	5,390	3,010	69.4	1,859	1,044	96	56
Credit Cards	5,940	52	2,743	597	56.2	1,127	386	166	82
Other Fraud - Total	13,637 <b>31,679</b>	120 <b>278</b>	5,631 <b>13,764</b>	2,936 <b>6,543</b>	62.8 <b>64.1</b>	2,829 <b>5,815</b>	1,598 <b>3,028</b>	205 <b>467</b>	99 <b>237</b>
			-						
Property Crimes - Total	440,912	3,864	66,340	39,169	23.9	33,056	11,893	14,133	4,622

Table 3.3 Police Reported Incidents, by Most Serious Offence, Canada and the Provinces/Territories, 1998 - Continued

ONTARIO population: 11,411,547	Actual Number <sup>1</sup>	Rate <sup>2</sup>	Offences Cleared			Adults Charged <sup>4</sup>		Youths Charged <sup>4</sup>	
Most Serious Offence	Number		By Charge	Other- wise	Clearance Rate <sup>3</sup>	Male	Female	Male	Female
Bawdy house	116	1	87		75.0	84	208		;
Procuring	112	1	95	_	84.8	58	40	_	3
Other	3,044	27	2,849	169	99.1	1,537	1,431	14	53
Prostitution - Total	3,272	29	3,031	169	97.8	1,679	1,679	14	59
Betting house	11		7	-	63.6	65	10	-	
Gaming house	116	1	85	5	77.6	142	91	-	1
Other	122	1	83	21	85.2	73	89	1	
Gaming and Betting - Total	249	2	175	26	80.7	280	190	1	1
Explosives	219	2	47	52	45.2	30	2	13	2
Prohibited weapons	1,005	9	688	222	90.5	461	69	106	
Restricted weapons	865 5,023	8	405	148 1,090	63.9	319	37 120	27	20
Other Offensive Weapons - Total	5,023 <b>7,112</b>	44 <b>62</b>	2,514 <b>3,654</b>	1,090 1,512	71.7 <b>72.6</b>	1,431 <b>2,241</b>	138 <b>246</b>	516 <b>662</b>	38 <b>48</b>
•									
Arson Bail violations	3,437 32,148	30 282	356 29,492	375 1,548	21.3 96.6	160 15,846	37 3,234	152 3,078	22 1,081
Counterfeiting currency	9,745	262 85	29,492 552	283	8.6	332	5,234 58	3,076 71	1,06
Disturbing the peace	12,390	109	1,973	4,507	52.3	1,379	214	168	48
Escape custody	1,316	12	803	66	66.0	244	32	368	138
Indecent Acts	3,021	26	666	588	41.5	495	97	40	4
Kidnapping	616	5	476	23	81.0	305	19	30	19
Public morals	231	2	68	37	45.5	55	21	1	
Obstruct peace officer	2,245	20	2,108	114	99.0	1,056	223	143	47
Prisoner unlawfully at large	463	4	384	43	92.2	227	21	112	27
Trespass at night Mischief	1,610 106,538	14 934	367 8,882	277 9,542	40.0 17.3	183 4,221	8 603	64 1,972	5 258
Other Criminal Code offences	73,859	647	25,908	20,252	62.5	12,233	2,183	2,363	893
Other Crimes - Total	258,252	2,263	78,895	39,362	45.8	40,936	8,865	9,239	2,671
TOTAL CRIMINAL CODE (excluding traffic)	801,123	7,020	194,832	103,430	37.2	108,598	26,528	30,345	9,670
Criminal Code Traffic - Total	49,307	432	27,473	913	57.2 57.6	22,862	2,508	30,343	7,070
TOTAL CRIMINAL CODE (including traffic)	850,430	7,452	222,305	104,343	38.4	131,460	29,036	30,345	9,670
Possession	105	1	92	10	97.1	83	19		
Trafficking	105	i	89	6	90.5	88	21	1	1
Importation	21		6	6	57.1	10	4	-	
Heroin - Total	231	2	187	22	90.5	181	44	1	1
Possession	1,886	17	1,680	128	95.9	1,315	310	57	16
Trafficking	1,482	13	1,340	44	93.4	1,282	268	47	16
Importation	162	1	102	29	80.9	71	58	-	1
Cocaine - Total	3,530	31	3,122	201	94.1	2,668	636	104	33
Possession	1,219	11	719	203	75.6	396	61	70	15
Trafficking	435	4	244	42	65.7	196	52	17	5
Importation	348	3	78	93	49.1	82	19	1	
Other Drugs - Total	2,002	18	1,041	338	68.9	674	132	88	20
Possession	13,320	117	9,332	2,946	92.2	6,988	723	1,449	185
Trafficking	2,067	18	1,514	323	88.9	1,165	269	195	20
Importation	841	7	95	600	82.6	78	39	1	1
Cultivation Cannabis - Total	1,909 <b>18,137</b>	17 <b>159</b>	687 <b>11,628</b>	240 <b>4,109</b>	48.6 <b>86.8</b>	589 <b>8,820</b>	168 <b>1,199</b>	19 <b>1,664</b>	5 <b>211</b>
Controlled Drugs (Trafficking)	190	2	158	6	86.3	101	20	19	5
Possession	83	1	60	12	86.7	30	4	3	1
Trafficking	22		16	2	81.8	8	1	1	
Restricted Drugs - Total	105	1	76	14	85.7	38	5	4	1
Drugs - Total	24,195	212	16,212	4,690	86.4	12,482	2,036	1,880	271
Bankruptcy Act	59	1	17	21	64.4	12	7	-	-
Canada Shipping Act	837	7	467	319	93.9	298	12	5	1
Customs Act Excise Act	162 298	1 3	23 84	72 124	58.6 69.8	22 105	8 20	3	1
Immigration Act	298 704	6	329	124	62.5	280	48	3 1	
Other	8,255	72	3,093	3,405	78.7	1,290	228	796	342
Other Federal Statutes - Total	10,316	90	4,013	4,053	78.2	2,007	323	805	344
ALL INCIDENTS - TOTAL	884,940	7,755	242,530	113,085	40.2	145,949	31,395	33,030	10,285
	*	•	*	•		•	*	•	

Table 3.3 Police Reported Incidents, by Most Serious Offence, Canada and the Provinces/Territories, 1998 - Continued

MANITOBA population: 1,138,872	Actual Number <sup>1</sup>	Rate <sup>2</sup>	Offences Cleared			Adults Charged <sup>4</sup>		Youths Charged <sup>4</sup>	
Most Serious Offence	Number '		By Charge	Other- wise	Clearance Rate <sup>3</sup>	Male	Female	Male	Female
most serious offence			- Charge	WISC	Nate				
First degree murder	8	1	6	1	87.5	6	-	-	
Second degree murder Manslaughter	17 8	1 1	14 7	1	88.2 87.5	15 6	4	2 2	
Infanticide	-	-	-	-	-	-	-	-	-
Homicide - Total	33	3	27	2	87.9	27	4	4	-
Attempted Murder	28	2	24	-	85.7	24	2	2	1
Sexual assault	1,226	108	626	179	65.7	450	7	71	7
Sexual assault with weapon Aggravated sexual assault	53 8	5 1	22 5	5 2	50.9 87.5	20 5	2	6	1
Sexual Assault - Total	1,287	113	653	186	65.2	475	9	77	8
Assault	10,839	952	5,679	2,199	72.7	3,879	926	382	252
Assault with weapon/causing bodily harm	3,037	267	2,081	358	80.3	1,505	409	200	97
Aggravated assault	208	18	164	10	83.7	134	28	24	10
Unlawfully causing bodily harm Discharge firearm with intent	31 26	3 2	19 10	3	71.0 38.5	10 7	4	3 4	2
Police	272	24	242	12	93.4	137	35	15	13
Other peace-public officers	34	3	25	6	91.2	21	1	3	2
Other assaults Non-Sexual Assault - Total	298 <b>14,745</b>	26 <b>1,295</b>	125 <b>8,345</b>	38 <b>2,626</b>	54.7 <b>74.4</b>	70 <b>5,763</b>	8 <b>1,411</b>	13 <b>644</b>	4 381
Other Sexual Offences	320	28	181	30	65.9	111	3	33	3
									J
Abduction of person < 14 Abduction of person < 16	21 3	2	6 1	2	38.1 33.3	3	2	1	-
Abduct contravening custody order	27	2	5	9	51.9	4	4	-	-
Abduction no custody order	10	1	2	2	40.0	1	1	-	-
Abduction - Total	61	5	14	13	44.3	8	7	1	-
Robbery with firearms	206	18	87	3	43.7	62	4	32	2
With other offensive weapons Other robbery	618 997	54 88	236 285	5 22	39.0 30.8	130 166	19 27	91 126	26 54
Robbery - Total	1,821	160	608	30	35.0	358	50	249	82
Crimes of Violence - Total	18,295	1,606	9,852	2,887	69.6	6,766	1,486	1,010	475
Business premises	3,716	326	662	135	21.4	371	23	328	25
Residence	10,006	879	1,278	426	17.0	685	92	555	110
Other Breaking and Entering - Total	2,301 <b>16,023</b>	202 <b>1,407</b>	225 <b>2,165</b>	71 <b>632</b>	12.9 <b>17.5</b>	89 <b>1,145</b>	7 <b>122</b>	143 <b>1,026</b>	15 <b>150</b>
•									
Automobiles Trucks	6,839 2,960	601 260	882 353	181 57	15.5 13.9	244 114	47 8	446 108	119 18
Motorcycles	78	7	9	4	16.7	5	1	4	-
Other	662	58	83	59	21.5	34	1	68	10
Motor Vehicle Theft - Total	10,539	925	1,327	301	15.4	397	57	626	147
Bicycles	141	12	1	19	14.2	-	-	1	-
From motor vehicles Shoplifting	435 82	38 7	8 23	20 28	6.4 62.2	6 13	4	3 8	1
Other	391	34	62	27	22.8	35	17	8	4
Theft Over \$5,000 - Total	1,049	92	94	94	17.9	54	21	20	8
Bicycles	3,073	270	99	172	8.8	37	2	64	3
From motor vehicles	9,620 2,750	845	279	74 552	3.7	129	700	93 521	1 501
Shoplifting Other	3,759 10,115	330 888	2,412 972	553 928	78.9 18.8	1,039 479	798 157	521 270	591 80
Theft \$5,000 and Under - Total	26,567	2,333	3,762	1,727	20.7	1,684	961	948	675
Have Stolen Goods - Total	732	64	565	54	84.6	301	48	126	29
Cheques	1,794	158	1,173	170	74.9	367	223	19	14
Credit Cards	334 1,724	29 151	167 870	19 200	55.7 62.1	79 402	42 185	11 40	2 33
Othor									44
Other Fraud - Total	3,852	338	2,210	389	67.5	848	450	70	49

Table 3.3 Police Reported Incidents, by Most Serious Offence, Canada and the Provinces/Territories, 1998 - Continued

MANITOBA population: 1,138,872	Actual Number <sup>1</sup>	Rate <sup>2</sup>	Offences Cleared			Adults Charged <sup>4</sup>		Youths Charged <sup>4</sup>	
Most Serious Offence			By Charge	Other- wise	Clearance Rate <sup>3</sup>	Male	Female	Male	Female
Bawdy house	2		1	1	100.0	_	_	_	
Procuring	8	1	5	1	75.0	4	-	-	1
Other	134	12	86	33	8.88	40	69	1	12
Prostitution - Total	144	13	92	35	88.2	44	69	1	13
Betting house	-	-	-	-	-	-	-	-	-
Gaming house	2		-	-	-	-	-	-	-
Other	14	1 <b>1</b>	3	3 <b>3</b>	42.9	3	3	-	-
Gaming and Betting - Total	16		3		37.5	3	3	-	-
Explosives	30	3	4	8	40.0	2	-	1	
Prohibited weapons Restricted weapons	134 95	12 8	109 35	13 27	91.0 65.3	79 26	7 1	21 2	5
Other	811	71	431	139	70.3	275	18	86	8
Offensive Weapons - Total	1,070	94	579	187	71.6	382	26	110	13
Arson	669	59	124	66	28.4	43	18	39	9
Bail violations	4,747	417	4,659	110	100.5	2,206	476	485	247
Counterfeiting currency	555	49	43	8	9.2	29	4	9	2
Disturbing the peace	3,921	344	182	1,872	52.4	121	20	27	4
Escape custody	60 25.7	5 21	55 41	3	96.7	29	1	16	4
Indecent Acts Kidnapping	357 43	31 4	61 30	29 2	25.2 74.4	44 30	1	6 5	-
Public morals	32	3	6	3	28.1	4	-	-	
Obstruct peace officer	134	12	116	6	91.0	53	7	12	2
Prisoner unlawfully at large	152	13	140	4	94.7	85	5	22	12
Trespass at night	252	22	28	61	35.3	10	1	13	-
Mischief Other Criminal Code offences	21,339 10,337	1,874 908	1,451 4,288	2,147 2,222	16.9 63.0	574 2,181	100 415	457 347	68 170
Other Crimes - Total	43,828	3,848	11,857	6,758	42.5	5,838	1,146	1,549	544
TOTAL CRIMINAL CODE (excluding traffic)	120,885	10,614	31,832	12,842	37.0	17,033	4,291	5,375	2,077
Criminal Code Traffic - Total	5,135	451	3,848	208	79.0	3,177	503	••	
TOTAL CRIMINAL CODE (including traffic)	126,020	11,065	35,680	13,050	38.7	20,210	4,794	5,375	2,077
Possession	4		1	1	50.0	1	-	-	-
Trafficking Importation	1		1	-	100.0	1	-	-	-
Heroin - Total	5	-	2	1	60.0	2	-	-	
		11					22	1	
Possession Trafficking	123 128	11 11	105 119	2 1	87.0 93.8	89 102	23 31	1 2	4
Importation	1		-		75.0	-	-	-	
Cocaine - Total	252	22	224	3	90.1	191	54	3	5
Possession	83	7	33	14	56.6	21	5	2	1
Trafficking	45	4	15	7	48.9	13	1	4	1
Importation	13	1	2	2	30.8	2	-	-	-
Other Drugs - Total	141	12	50	23	51.8	36	6	6	2
Possession	1,049	92	761	123	84.3	556	112	112	30
Trafficking	267	23	139	12	56.6	118	43	14	1
Importation	6	1	2	1	50.0	2	1	-	-
Cultivation Cannabis - Total	237 <b>1,559</b>	21 <b>137</b>	133 <b>1,035</b>	7 <b>143</b>	59.1 <b>75.6</b>	142 <b>818</b>	34 <b>190</b>	4 130	2 <b>33</b>
							170	130	33
Controlled Drugs (Trafficking)	2		1	-	50.0	2	-	-	-
Possession	5		4	-	80.0	4	1	-	-
Trafficking	1		-	-	-	-	-	-	-
Restricted Drugs - Total	6	1	4	-	66.7	4	1	-	-
Drugs - Total	1,965	173	1,316	170	75.6	1,053	251	139	40
Bankruptcy Act	4		4	-	100.0	3	-	-	-
Canada Shipping Act	19	2	4	7	57.9	4	-	-	-
Customs Act Excise Act	67 25	6 2	4 19	21 7	37.3 104.0	4 18	1 3	=	-
Excise Act Immigration Act	25 53	2 5	7	16	43.4	18 4	3	-	-
Other	3,043	267	1,143	1,031	71.4	346	82	478	206
Other Federal Statutes - Total	3,211	282	1,181	1,082	70.5	379	89	478	206
ALL INCIDENTS - TOTAL	131,196	11,520	38,177	14,302	40.0	21,642	5,134	5,992	2,323
	, . , 0	, 5 = 5	,	.,,502		, ~	5,.51	-1.,-	_,02.

Table 3.3

Police Reported Incidents, by Most Serious Offence, Canada and the Provinces/Territories, 1998 - Continued

SASKATCHEWAN population: 1,024,387	Actual Number <sup>1</sup>	Rate <sup>2</sup>	0:	ffences Clear	ed	Adults C	harged <sup>4</sup>	Youths C	harged <sup>4</sup>
Most Serious Offence	Number		By Charge	Other- wise	Clearance Rate <sup>3</sup>	Male	Female	Male	Female
			9-						
First degree murder	11	1	9	1	90.9	11	2	3	
Second degree murder	17	2	17	-	100.0	14	5	2	
Manslaughter Infanticide	4		3	-	75.0	3	-	-	
Homicide - Total	32	3	29	1	93.8	28	7	5	
Attempted Murder	52	5	38	_	73.1	27	6	2	,
Sexual assault	1,441	141	578	184	52.9	367	8	88	2
Sexual assault with weapon	37	4	22	184	52.9 70.3	367 15	8 1	3	•
Aggravated sexual assault	27	3	16	6	81.5	15	1	-	
Sexual Assault - Total	1,505	147	616	194	53.8	397	10	91	2
Assault	9,904	967	4,280	3,034	73.8	2,936	592	374	272
Assault with weapon/causing bodily harm	2,391	233	1,447	291	72.7	979	204	148	77
Aggravated assault	204	20	163	6	82.8	114	26	15	5
Unlawfully causing bodily harm	441	43	272	63	76.0	207	43	16	12
Discharge firearm with intent	10	1	3	2	50.0	1	-	-	
Police	263	26	240	15	97.0	131	48	15	14
Other peace-public officers	43	4	40	1	95.3	21	5	6	1
Other assaults Non-Sexual Assault - Total	209 <b>13,465</b>	20 <b>1,314</b>	77 <b>6,522</b>	82 <b>3,494</b>	76.1 <b>74.4</b>	32 <b>4,421</b>	7 <b>925</b>	10 <b>584</b>	383
Other Sexual Offences	153	15	61	17	51.0	29	1	5	
Abduction of person < 14	26	3	1	10	42.3	1			
Abduction of person < 16	20 1		-	-	42.3	-	-	-	
Abduct contravening custody order	35	3	8	10	51.4	1	4	-	
Abduction no custody order	6	1	-	2	33.3	-	-	-	
Abduction - Total	68	7	9	22	45.6	2	4	-	-
Robbery with firearms	95	9	38	5	45.3	29	5	3	2
With other offensive weapons	239	23	114	6	50.2	82	14	53	15
Other robbery	656	64	187	18	31.3	104	17	86	67
Robbery - Total	990	97	339	29	37.2	215	36	142	84
Crimes of Violence - Total	16,265	1,588	7,614	3,757	69.9	5,119	989	829	469
Business premises	4,281	418	732	165	21.0	485	16	566	77
Residence	10,969	1,071	1,510	618	19.4	917	87	851	135
Other	2,563	250	305	171	18.6	221	5	235	26
Breaking and Entering - Total	17,813	1,739	2,547	954	19.7	1,623	108	1,652	238
Automobiles	4,784	467	639	261	18.8	261	45	362	93
Trucks	1,837	179	297	182	26.1	166	21	125	28
Motorcycles	135	13	18	11	21.5	9	-	14	1
Other Motor Vehicle Theft - Total	507 <b>7,263</b>	49 <b>709</b>	65 <b>1,019</b>	64 <b>518</b>	25.4 <b>21.2</b>	32 <b>468</b>	66	50 <b>551</b>	130 130
D' de		40	,	0.7	00.7	0		2	
Bicycles From motor vehicles	126 407	12	9 52	27 26	28.6 19.4	2	2	3 24	1
Shoplifting	407 51	40 5	53 15	20 21	70.6	22 4	2	24 5	5
Other	372	36	63	35	26.3	27	12	10	3
Theft Over \$5,000 - Total	956	93	140	109	26.0	55	16	42	13
Bicycles	2,490	243	57	192	10.0	17	3	37	
From motor vehicles	9,717	949	408	206	6.3	187	9	184	3
Shoplifting	3,786	370	2,028	1,225	85.9	931	668	389	312
Other	13,141	1,283	1,464	1,504	22.6	572	140	337	100
Theft \$5,000 and Under - Total	29,134	2,844	3,957	3,127	24.3	1,707	820	947	415
Have Stolen Goods - Total	2,134	208	1,699	142	86.3	996	126	497	117
Cheques	2,152	210	1,207	359	72.8	432	182	34	8
Credit Cards	419	41	138	32	40.6	55	34	16	Ę
Other Fraud - Total	2,416 <b>4,987</b>	236 <b>487</b>	1,103 <b>2,448</b>	293 <b>684</b>	57.8 <b>62.8</b>	457 <b>944</b>	205 <b>421</b>	39 <b>89</b>	29 <b>42</b>
Property Crimes - Total	62,287	6,080	11,810	5,534	27.8	5,793	1,557	3,778	955

Table 3.3 Police Reported Incidents, by Most Serious Offence, Canada and the Provinces/Territories, 1998 - Continued

SASKATCHEWAN population: 1,024,387	Actual Number <sup>1</sup>	Rate <sup>2</sup>	0	ffences Cleare	ed	Adults C	harged <sup>4</sup>	Youths C	harged <sup>4</sup>
Most Serious Offence	Number		By Charge	Other- wise	Clearance Rate <sup>3</sup>	Male	Female	Male	Female
Bawdy house	2			1	50.0	_			
Procuring	54	5	42	i	79.6	32	8	-	2
Other	270	26	238	6	90.4	70	147	-	26
Prostitution - Total	326	32	280	8	88.3	102	155	-	28
Betting house	1		-	-	-	-	-	-	
Gaming house	3		-	1	33.3	-	-	-	
Other Gaming and Betting - Total	5 <b>9</b>	1	4 <b>4</b>	2 <b>3</b>	120.0 <b>77.8</b>	1 <b>1</b>	-	-	
							-	•	
Explosives Prohibited weapons	19 93	2 9	4 48	3 18	36.8 71.0	3 23	- 1	- 7	1
Restricted weapons	92	9	44	14	63.0	21	2	1	
Other	656	64	365	118	73.6	175	24	61	13
Offensive Weapons - Total	860	84	461	153	71.4	222	27	69	14
Arson	343	33	43	56	28.9	21	4	19	1
Bail violations	8,581	838	8,581	144	101.7	3,913	1,121	973	596
Counterfeiting currency	168 5,014	16 489	27 298	2 026	20.2 66.3	16 184	4 63	1 38	1 12
Disturbing the peace Escape custody	5,014 357	489 35	298 335	3,026 7	95.8	184 96	63 4	38 209	13
Indecent Acts	164	16	59	30	54.3	43	1	5	
Kidnapping	74	7	48	-	64.9	38	4	2	2
Public morals	30	3	7	8	50.0	7	-	-	-
Obstruct peace officer	978 550	95 54	887 357	51 162	95.9 94.4	389 187	123 20	82 100	48 17
Prisoner unlawfully at large Trespass at night	335	33	52	99	45.1	31	20 -	16	
Mischief	17,255	1,684	2,041	2,268	25.0	929	185	629	102
Other Criminal Code offences	13,460	1,314	6,287	3,640	73.8	2,892	651	644	235
Other Crimes - Total	48,504	4,735	19,767	9,662	60.7	9,071	2,362	2,787	1,069
TOTAL CRIMINAL CODE (excluding traffic)	127,056	12,403	39,191	18,953	45.8	19,983	4,908	7,394	2,493
Criminal Code Traffic - Total	13,016	1,271	9,404	417	75.5	5,383	978		
TOTAL CRIMINAL CODE (including traffic)	140,072	13,674	48,595	19,370	48.5	25,366	5,886	7,394	2,493
Possession	11	1	1	2	27.3	1	1	-	-
Trafficking	5		7	-	140.0	9	7	-	-
Importation Heroin - Total	16	2	8	2	62.5	10	8	-	-
Possession Trafficking	27 203	3 20	16 174	1 3	63.0 87.2	13 103	1 25	2	- 1
Importation	16	20	-	16	100.0	-	-	-	
Cocaine - Total	246	24	190	20	85.4	116	26	2	1
Possession	242	24	129	38	69.0	55	23	13	4
Trafficking	166	16	122	7	77.7	68	29	10	3
Importation	13	1	9	5	107.7	7	-	2	-
Other Drugs - Total	421	41	260	50	73.6	130	52	25	7
Possession	1,092	107	796	185	89.8	532	82	104	12
Trafficking	444 1	43	322	22	77.5 100.0	199 1	48	15	4
Importation Cultivation	122	12	1 51	6	46.7	55	26	-	
Cannabis - Total	1,659	162	1,170	213	83.4	787	156	119	16
Controlled Drugs (Trafficking)	4		3	_	75.0	1	_	_	
Possession	4		4		100.0	5	2		
Trafficking	4 -		-	-	100.0	- -	-	-	-
Restricted Drugs - Total	4		4	-	100.0	5	2	-	-
Drugs - Total	2,350	229	1,635	285	81.7	1,049	244	146	24
Bankruptcy Act	9	1	1	-	11.1		1		
Canada Shipping Act	340	33	14	213	66.8	13	-	-	-
Customs Act	36	4	2	15 9	47.2 26.1	2 2	-	-	-
Evoico Act	36	4 5	4 9	20	36.1 60.4	7	-	-	
	48					•			
Excise Act Immigration Act Other	48 2,731	267	1,459	474	70.8	469	125	397	157
Immigration Act			1,459 <b>1,489</b>	731	70.8	469 <b>493</b>	125 126	397 <b>397</b>	157 <b>157</b>

Table 3.3 Police Reported Incidents, by Most Serious Offence, Canada and the Provinces/Territories, 1998 - Continued

ALBERTA population: 2,914,918	Actual Number <sup>1</sup>	Rate <sup>2</sup>	0	ffences Clear	ed	Adults C	harged <sup>4</sup>	Youths C	Charged <sup>4</sup>
Most Serious Offence	Number		By Charge	Other- wise	Clearance Rate <sup>3</sup>	Male	Female	Male	Female
First degree murder	10	1	1/	2	04.7	1/	2	2	1
First degree murder Second degree murder	19 34	1 1	16 31	2 2	94.7 97.1	16 24	3 3	2 8	1
Manslaughter	10		9	-	90.0	8	1	-	
Infanticide	1		-	-	-	-	-	-	-
Homicide - Total	64	2	56	4	93.8	48	7	10	1
Attempted Murder	34	1	21	3	70.6	12	5	8	-
Sexual assault	2,829	97	1,161	545	60.3	747	5	160	3
Sexual assault with weapon	59	2	38	4	71.2	28	-	8	-
Aggravated sexual assault Sexual Assault - Total	23 <b>2,911</b>	1 <b>100</b>	17 <b>1,216</b>	3 <b>552</b>	87.0 <b>60.7</b>	17 <b>792</b>	1 <b>6</b>	168	3
Sexual Assault - Iulai	2,711	100	1,210	332	00.7	172	U	100	J
Assault	19,998	686	9,119	6,706	79.1	6,270	1,114	742	407
Assault with weapon/causing bodily harm	3,860	132	2,722	397	80.8	1,863	376	389	96
Aggravated assault	356	12	275	15	81.5	213	33	30	1
Unlawfully causing bodily harm Discharge firearm with intent	416 17	14 1	305 14	46	84.4 82.4	215 4	30 1	28 1	13
Police	572	20	545	12	97.4	339	93	37	16
Other peace-public officers	136	5	134	1	99.3	120	10	7	8
Other assaults	320	11	173	95	83.8	89	15	15	5
Non-Sexual Assault - Total	25,675	881	13,287	7,272	80.1	9,113	1,672	1,249	546
Other Sexual Offences	266	9	187	39	85.0	63	1	7	-
Abduction of person < 14	26	1	6	7	50.0	2	2	-	-
Abduction of person < 16	10		4	-	40.0	4	1	-	-
Abduct contravening custody order	31	1	15	12	87.1	6	10	-	-
Abduction no custody order	28	1	11	7	64.3	12	-	-	-
Abduction - Total	95	3	36	26	65.3	24	13	-	-
Robbery with firearms	396	14	175	23	50.0	135	4	37	4
With other offensive weapons	858	29	317	18	39.0	202	23	137	17
Other robbery	1,306	45	398	30	32.8	276	33	201	48
Robbery - Total	2,560	88	890	71	37.5	613	60	375	69
Crimes of Violence - Total	31,605	1,084	15,693	7,967	74.9	10,665	1,764	1,817	619
Business premises	10,481	360	1,172	542	16.4	927	30	480	35
Residence	14,529	498	2,297	1,001	22.7	1,343	118	1,027	168
Other Breaking and Entering - Total	4,851 <b>29,861</b>	166 <b>1,024</b>	396 <b>3,865</b>	212 <b>1,755</b>	12.5 <b>18.8</b>	243 <b>2,513</b>	9 <b>157</b>	208 <b>1,715</b>	14 <b>217</b>
breaking and Entering - Total	27,001	1,024			10.0				
Automobiles	8,315	285	993	557	18.6	537	48	419	77
Trucks Motorcycles	5,675 395	195 14	658 42	439 26	19.3 17.2	409 20	41	228 16	53
Other	1,134	39	97	79	15.5	74	2	37	6
Motor Vehicle Theft - Total	15,519	532	1,790	1,101	18.6	1,040	91	700	136
Bicycles	107	4	4	22	24.3	2	-	2	-
From motor vehicles	742	25	43	26	9.3	25	2	20	2
Shoplifting	114	4	41	41	71.9	23	6	7	4
Other Theft Over \$5,000 - Total	1,402 <b>2,365</b>	48 <b>81</b>	261 <b>349</b>	99 <b>188</b>	25.7 <b>22.7</b>	161 <b>211</b>	72 <b>80</b>	27 <b>56</b>	6 <b>12</b>
Bicycles From motor vehicles	6,848 31,152	235	118	327 675	6.5 6.2	41 700	2 38	61 407	5 25
Shoplifting	31,152 11,657	1,069 400	1,241 6,219	675 3,859	86.5	3,434	38 1,588	407 1,018	35 630
Other	28,102	964	3,000	3,002	21.4	1,420	406	661	158
Theft \$5,000 and Under - Total	77,759	2,668	10,578	7,863	23.7	5,595	2,034	2,147	828
Have Stolen Goods - Total	3,805	131	3,276	319	94.5	1,767	286	622	149
Cheques	5,214	179	2,467	923	65.0	760	365	68	19
Credit Cards	2,585	89	1,087	190	49.4	445	151	65	41
Other Fraud - Total	6,363 <b>14,162</b>	218 <b>486</b>	3,039 <b>6,593</b>	1,078 <b>2,191</b>	64.7 <b>62.0</b>	1,343 <b>2,548</b>	425 <b>941</b>	106 <b>239</b>	71 <b>131</b>
Property Crimes - Total	143,471	4,922	26,451	13,417	27.8	13,674	3,589	5,479	1,473

Table 3.3 Police Reported Incidents, by Most Serious Offence, Canada and the Provinces/Territories, 1998 - Continued

ALBERTA population: 2,914,918	Actual Number <sup>1</sup>	Rate <sup>2</sup>	0	ffences Clear	ed	Adults C	harged <sup>4</sup>	Youths 0	Charged <sup>4</sup>
Most Serious Offence	Number		By Charge	Other- wise	Clearance Rate <sup>3</sup>	Male	Female	Male	Female
Bawdy house	17	1	15	_	88.2	9	34	_	_
Procuring	98	3	106	26	134.7	31	11	1	1
Other	594	20	379	198	97.1	181	189	2	34
Prostitution - Total	709	24	500	224	102.1	221	234	3	35
Betting house	-	-	-	-	-	-	-	-	-
Gaming house	2 40	1	10	1 2	50.0 30.0	- 9	- 1	-	-
Other Gaming and Betting - Total	40 <b>42</b>	1	10 10	3	31.0	9	1		-
Explosives	68	2	15	16	45.6	7	_	5	_
Prohibited weapons	307	11	182	100	91.9	124	14	28	2
Restricted weapons	90	3	76	16	102.2	37	4	9	-
Other Offensive Weapons - Total	1,480 <b>1,945</b>	51 <b>67</b>	954 <b>1,227</b>	309 <b>441</b>	85.3 <b>85.8</b>	461 <b>629</b>	36 <b>54</b>	173 <b>215</b>	13 <b>15</b>
•									
Arson Bail violations	1,023 11,889	35 408	159 13,738	127 178	28.0 117.0	76 6,176	20 1,460	50 1,221	13 539
Counterfeiting currency	1,482	51	33	30	4.3	18	9	5	-
Disturbing the peace	11,360	390	727	6,484	63.5	539	100	66	24
Escape custody	170	6	168	10	104.7	103	13	17	2
Indecent Acts	601 191	21 7	150 152	85 8	39.1 83.8	234 113	4 7	11 15	- 1
Kidnapping Public morals	46	2	18	8 5	50.0	113	-	15	
Obstruct peace officer	1,715	59	1,654	56	99.7	824	228	86	62
Prisoner unlawfully at large	689	24	692	12	102.2	455	67	101	28
Trespass at night	433	15	95	111	47.6	51	3	21	1
Mischief Other Criminal Code offences	38,601 17,632	1,324 605	3,703 6,120	3,972 6,095	19.9 69.3	1,717 2,541	228 455	845 599	129 181
Other Crimes - Total	88,528	3,037	29,146	17,841	53.1	13,717	2,883	3,256	1,030
							-	<u> </u>	
TOTAL CRIMINAL CODE (excludes traffic) Criminal Code Traffic - Total	263,604 15,321	9,043 526	71,290 14,302	39,225 423	41.9 96.1	38,056 10,066	8,236 1,293	10,552	3,122
	278,925	9,569	85,592	39,648	44.9	48,122	9,529	10,552	3,122
TOTAL CRIMINAL CODE (including traffic)		<u> </u>		-		-	9,329	10,552	3,122
Possession Trafficking	13 18	 1	10 11	2	92.3 61.1	9 17	3	1	-
Importation	3		1	-	33.3	1	-	-	-
Heroin - Total	34	1	22	2	70.6	27	3	1	-
Possession	294	10	254	26	95.2	193	52	17	9
Trafficking	791	27	661	46	89.4	541	100	98	22
Importation	7		-	2	28.6	-	-	-	-
Cocaine - Total	1,092	37	915	74	90.6	734	152	115	31
Possession	244	8	213	27	98.4	114	27	6	5
Trafficking Importation	252 23	9 1	171 7	10 8	71.8 65.2	120 4	46	23	7
Other Drugs - Total	51 <b>9</b>	18	391	45	84.0	238	73	29	12
Possession	2,520	86	1,844	456	91.3	1,365	140	200	24
Trafficking	883	30	556	430	68.3	485	126	43	13
Importation	6		4	1	83.3	3	-	-	-
Cultivation	279	10	123	26	53.4	123	35	3	2
Cannabis - Total	3,688	127	2,527	530	82.9	1,976	301	246	39
Controlled Drugs (Trafficking)	1		2	-	200.0	-	2	-	-
Possession	1		2	-	200.0	1	1	-	-
Trafficking Restricted Drugs - Total	- 1	-	1 <b>3</b>	-	300.0	1	- 1	1 <b>1</b>	-
Drugs - Total	5,335	183	3,860	651	84.6	2,976	532	392	82
								372	02
Bankruptcy Act Canada Shipping Act	38 24	1 1	32	19 12	134.2 50.0	5	1	-	-
Customs Act	86	3	2	56	67.4	-	-	-	-
Excise Act	39	1	14	7	53.8	6	1	-	-
Immigration Act	400	14	47	258	76.3	37	7	-	-
Other	3,205	110	1,296	605	59.3	258	75	585	200
Other Federal Statutes - Total	3,792	130	1,391	957	61.9	306	84	585	200
ALL INCIDENTS - TOTAL	288,052	9,882	90,843	41,256	45.9	51,404	10,145	11,529	3,404
		· · · · · · · · · · · · · · · · · · ·	· · · · · · · · · · · · · · · · · · ·	·		·			

Table 3.3 Police Reported Incidents, by Most Serious Offence, Canada and the Provinces/Territories, 1998 - Continued

Most Serious Offence  First degree murder Second degree murder Manslaughter Infanticide Homicide - Total  Attempted Murder  Sexual assault Sexual assault with weapon Aggravated sexual assault Sexual Assault - Total  Assault Assault with weapon/causing bodily harm Aggravated assault Unlawfully causing bodily harm Discharge firearm with intent Police Other peace-public officers Other assaults Non-Sexual Assault - Total  Other Sexual Offences  Abduction of person < 14 Abduction of person < 16 Abduct contravening custody order Abduction - Total  Robbery with firearms	36 42 12 90 109 4,282 82 27 4,391 35,228 6,538 247 34	1 1 2 2 3 107 2 1	By Charge  13 31 12 - 56 81 1,847	Otherwise  2 2 2 - 4	Clearance Rate <sup>3</sup> 41.7 78.6 100.0 - 66.7	20 37 13 - 70	Female  1 4 1 -	Male - 2 3	Female - - -
Second degree murder Manslaughter Infanticide Homicide - Total  Attempted Murder  Sexual assault Sexual assault with weapon Aggravated sexual assault Sexual Assault - Total  Assault Assault with weapon/causing bodily harm Aggravated assault Unlawfully causing bodily harm Discharge firearm with intent Police Other peace-public officers Other assaults Non-Sexual Assault - Total  Other Sexual Offences  Abduction of person < 14 Abduction of person < 16 Abduct contravening custody order Abduction - Total	42 12 90 109 4,282 82 27 4,391 35,228 6,538 247	1  2 3 107 2 1	13 31 12 - 56 81 1,847	2 - - 4	78.6 100.0 - <b>66.7</b>	37 13	4 1 -	3	- - -
Second degree murder Manslaughter Infanticide Homicide - Total  Attempted Murder  Sexual assault Sexual assault with weapon Aggravated sexual assault Sexual Assault - Total  Assault Assault with weapon/causing bodily harm Aggravated assault Unlawfully causing bodily harm Discharge firearm with intent Police Other peace-public officers Other assaults Non-Sexual Assault - Total  Other Sexual Offences  Abduction of person < 14 Abduction of person < 16 Abduct contravening custody order Abduction - Total	42 12 90 109 4,282 82 27 4,391 35,228 6,538 247	1  2 3 107 2 1	31 12 - 56 81 1,847	2 - - 4	78.6 100.0 - <b>66.7</b>	37 13	4 1 -	3	-
Manslaughter Infanticide Homicide - Total  Attempted Murder  Sexual assault Sexual assault with weapon Aggravated sexual assault Sexual Assault - Total  Assault Assault with weapon/causing bodily harm Aggravated assault Unlawfully causing bodily harm Discharge firearm with intent Police Other peace-public officers Other assaults Non-Sexual Assault - Total  Other Sexual Offences  Abduction of person < 14 Abduction of person < 16 Abduct contravening custody order Abduction - Total	12 90 109 4,282 82 27 4,391 35,228 6,538 247	 2 3 107 2 1	12 56 81 1,847	4	100.0 - <b>66.7</b>	13	1 -	3	-
Attempted Murder  Sexual assault Sexual assault with weapon Aggravated sexual assault Sexual Assault - Total  Assault Assault with weapon/causing bodily harm Aggravated assault Unlawfully causing bodily harm Discharge firearm with intent Police Other peace-public officers Other peace-public officers Other Sexual Assault - Total  Other Sexual Offences  Abduction of person < 14 Abduction of person < 16 Abduct contravening custody order Abduction no custody order Abduction - Total	109 4,282 82 27 4,391 35,228 6,538 247	3 107 2 1	<b>81</b> 1,847			70	-	-	
Sexual assault Sexual assault with weapon Aggravated sexual assault Sexual Assault - Total  Assault Assault with weapon/causing bodily harm Aggravated assault Unlawfully causing bodily harm Discharge firearm with intent Police Other peace-public officers Other assaults Non-Sexual Assault - Total  Other Sexual Offences  Abduction of person < 14 Abduction of person < 16 Abduct contravening custody order Abduction - Total	4,282 82 27 <b>4,391</b> 35,228 6,538 247	107 2 1	1,847	4			6	5	-
Sexual assault with weapon Aggravated sexual assault Sexual Assault - Total  Assault Assault with weapon/causing bodily harm Aggravated assault Unlawfully causing bodily harm Discharge firearm with intent Police Other peace-public officers Other assaults Non-Sexual Assault - Total  Other Sexual Offences  Abduction of person < 14 Abduction of person < 16 Abduct contravening custody order Abduction - Total	82 27 <b>4,391</b> 35,228 6,538 247	2 1			78.0	86	11	9	-
Sexual assault with weapon Aggravated sexual assault Sexual Assault - Total  Assault Assault with weapon/causing bodily harm Aggravated assault Unlawfully causing bodily harm Discharge firearm with intent Police Other peace-public officers Other assaults Non-Sexual Assault - Total  Other Sexual Offences  Abduction of person < 14 Abduction of person < 16 Abduct contravening custody order Abduction - Total	82 27 <b>4,391</b> 35,228 6,538 247	2 1		567	56.4	1,291	25	194	17
Sexual Assault - Total  Assault Assault with weapon/causing bodily harm Aggravated assault Unlawfully causing bodily harm Discharge firearm with intent Police Other peace-public officers Other assaults Non-Sexual Assault - Total  Other Sexual Offences  Abduction of person < 14 Abduction of person < 16 Abduct contravening custody order Abduction - Total	<b>4,391</b> 35,228 6,538 247		41	4	54.9	39	-	=	1
Assault Assault with weapon/causing bodily harm Aggravated assault Unlawfully causing bodily harm Discharge firearm with intent Police Other peace-public officers Other assaults Non-Sexual Assault - Total Other Sexual Offences  Abduction of person < 14 Abduction of person < 16 Abduct contravening custody order Abduction - Total	35,228 6,538 247	110	31	1	118.5	24	1	1	-
Assault with weapon/causing bodily harm Aggravated assault Unlawfully causing bodily harm Discharge firearm with intent Police Other peace-public officers Other assaults Non-Sexual Assault - Total Other Sexual Offences  Abduction of person < 14 Abduction of person < 16 Abduct contravening custody order Abduction - Total	6,538 247		1,919	572	56.7	1,354	26	195	18
Aggravated assault Unlawfully causing bodily harm Discharge firearm with intent Police Other peace-public officers Other assaults Non-Sexual Assault - Total Other Sexual Offences  Abduction of person < 14 Abduction of person < 16 Abduct contravening custody order Abduction - Total	247	879	13,255	12,939	74.4	9,855	1,510	924	515
Uniawfully causing bodily harm Discharge firearm with intent Police Other peace-public officers Other assaults Non-Sexual Assault - Total Other Sexual Offences Abduction of person < 14 Abduction of person < 16 Abduct contravening custody order Abduction - Total		163	3,649	954	70.4	2,674	420	439	148
Discharge firearm with intent Police Other peace-public officers Other assaults Non-Sexual Assault - Total Other Sexual Offences Abduction of person < 14 Abduction of person < 16 Abduct contravening custody order Abduction - Total	34	6	186	6	77.7	133	29	19	4
Police Other peace-public officers Other assaults Non-Sexual Assault - Total Other Sexual Offences Abduction of person < 14 Abduction of person < 16 Abduct contravening custody order Abduction no custody order Abduction - Total	20	1	19	5	70.6	12	2	1	-
Other peace-public officers Other assaults Non-Sexual Assault - Total Other Sexual Offences Abduction of person < 14 Abduction of person < 16 Abduct contravening custody order Abduction - Total	20 767	 19	10 641	3 112	65.0 98.2	4 428	- 98	5 38	21
Other assaults Non-Sexual Assault - Total Other Sexual Offences Abduction of person < 14 Abduction of person < 16 Abduct contravening custody order Abduction no custody order Abduction - Total	85	2	70	7	90.6	41	12	1	5
Other Sexual Offences  Abduction of person < 14 Abduction of person < 16 Abduct contravening custody order Abduction no custody order Abduction - Total	92	2	25	44	75.0	14	-	4	-
Abduction of person < 14 Abduction of person < 16 Abduct contravening custody order Abduction no custody order Abduction - Total	43,011	1,073	17,855	14,070	74.2	13,161	2,071	1,431	693
Abduction of person < 16 Abduct contravening custody order Abduction no custody order Abduction - Total	520	13	275	102	72.5	116	2	23	-
Abduct contravening custody order Abduction no custody order <b>Abduction - Total</b>	48	1	13	6	39.6	6	6	-	-
Abduction no custody order Abduction - Total	8		2	1	37.5	1	1	-	-
Abduction - Total	43 12	1	23 3	14 5	86.0 66.7	11 2	11 1	-	-
Robbery with firearms	111	3	41	26	60.4	20	19	-	-
	889	22	296	16	35.1	278	9	41	5
With other offensive weapons	1,790	45	450	34	27.0	349	37	146	21
Other robbery	2,990	75	716	106	27.5	527	56	239	65
Robbery - Total	5,669	141	1,462	156	28.5	1,154	102	426	91
Crimes of Violence - Total	53,901	1,344	21,689	14,934	67.9	15,961	2,237	2,089	802
Business premises	17,996	449	1,247	427	9.3	1,157	58	414	31
Residence Other	37,745 9,716	941 242	2,687 367	1,521 279	11.1 6.6	1,838 314	169 19	1,199 178	122 5
Breaking and Entering - Total	65,457	1,632	4,301	2,227	10.0	3,309	246	1,791	158
Automobiles	20,209	504	977	625	7.9	725	52	372	75
Trucks	7,309	182	337	241	7.9	272	20	105	25
Motorcycles	966	24	32	32	6.6	24	1	11	-
Other Motor Vehicle Theft - Total	834 <b>29,318</b>	21 <b>731</b>	55 <b>1,401</b>	44 <b>942</b>	11.9 <b>8.0</b>	41 <b>1,062</b>	11 <b>84</b>	30 <b>518</b>	6 <b>106</b>
Bicycles	132	3	2	8	7.6	2	_	2	
From motor vehicles	745	19	15	18	4.4	18	-	3	1
Shoplifting	104	3	30	25	52.9	17	5	6	6
Other Theft Over \$5,000 - Total	1,602 <b>2,583</b>	40 <b>64</b>	260 <b>307</b>	111 <b>162</b>	23.2 <b>18.2</b>	168 <b>205</b>	45 <b>50</b>	16 <b>27</b>	4 <b>11</b>
Bicycles From motor vehicles	8,956 89,363	223 2,229	111 1,571	345 742	5.1 2.6	61 1,293	5 80	49 398	28 28
Shoplifting	89,363 21,475	2,229 536	1,571	4,800	2.6 81.7	1,293 8,234	3,220	398 1,451	1,126
Other	51,122	1,275	2,572	4,828	14.5	1,573	395	547	1,120
Theft \$5,000 and Under - Total	170,916	4,262	16,990	10,715	16.2	11,161	3,700	2,445	1,305
Have Stolen Goods - Total	5,599	140	3,479	915	78.5	2,540	325	509	104
Cheques	3,341	83	1,365	625	59.6	427	164	12	16
Credit Cards		78 107	1,091	344	46.1	414	164	52	35
Other Fraud - Total	3,110	107	2 5 2 2						
Property Crimes - Total	3,110 7,492 <b>13,943</b>	187 <b>348</b>	2,593 <b>5,049</b>	1,437 <b>2,406</b>	53.8 <b>53.5</b>	1,087 <b>1,928</b>	412 <b>740</b>	79 <b>143</b>	39 <b>90</b>

Table 3.3 Police Reported Incidents, by Most Serious Offence, Canada and the Provinces/Territories, 1998 - Continued

Bay   Other   Charge   Wate   Charge   Wate   Rate   Female   Male   Female   Male	BRITISH COLUMBIA population: 4,009,922	Actual Number <sup>1</sup>	Rate <sup>2</sup>	0	ffences Clear	ed	Adults C	harged <sup>4</sup>	Youths C	Charged <sup>4</sup>
Procuring 146 1 28 6 73,9 14 10 10 10 10 10 10 10 10 10 10 10 10 10	•	Number					Male	Female	Male	Female
Procuring	Bawdy house	19		4	5	47.4	3	7	_	1
Other fortal fortal									-	1
Rething house 3 - 3 - 3 - 3 - 3 - 5 - 5 - 5 - 5 - 5 -		441	11		35	82.1	80	241	-	15
Garning house 10 3 30,0 1 1 1 10ther 39 1 7,7 13 513, 34 1 1 10ther 39 1 7,7 13 513, 34 1 1 10ther 39 1 7,7 13 513, 34 1 1 10ther 39 1 7,7 13 513, 34 1 1 10ther 39 1 7,7 13 513, 34 1 1 7 Prohibited weapons 705 5 10 44 29,3 14 7,7 Prohibited weapons 1,047 26 28 8 569 7,79 179 14 38 testificid weapons 1,047 26 28 8 569 7,79 179 14 38 testificid weapons 1,047 26 1,049 1	Prostitution - Total	506	13	359	46	80.0	97	258	-	17
Standard	Betting house			-	-	-	-	-	-	-
Caming and Betting - Total   52									-	-
Explosites:  1047 26 288 5-99 179 14 293 14 - 7 Prohibited wappons 1047 26 288 5-99 179 179 14 38 Restricted wappons 1046 7 133 86 140 98 5 6 9 Restricted wappons 1046 7 133 86 140 98 5 6 9 Restricted wappons 1047 26 179 8865 76,5 476 23 112 Offensive Wappons - Total 1 3,697 92 1,199 1,561 74.7 767 42 166 Restricted wappons 1048 179 1,561 74.7 767 42 166 Restricted wappons 1048 179 1,561 74.7 767 42 166 Restricted wappons 1048 179 224 129 69 6 5 7 Restricted wappons 1048 179 245 113.5 2.683 316 392 Restricted wappons 1048 179 245 113.5 2.683 316 392 Restricted wappons 1058 179 189 189 189 189 189 189 189 189 189 18									-	-
Princhibelide wasponss   1,047   26   268   569   79.9   17.9   14   38   38   34.0   98   5.9   9   9   9   17.9   14   38   38   34.0   98   5.9   9   9   9   9   9   9   9   9   9	•							2	-	
Restricted weaponrs	Programme and the second secon							- 14		-
Other Offensive Weapons - Total 3,897 92 1,199 1,561 7,79 8,65 7,65 4,76 23 112 0 106 offensive Weapons - Total 3,897 92 1,199 1,561 7,77 7,67 42 166 of Ascon 2,713 6,88 127 224 12.9 6,9 6 5,7 1,60 1,70 1,70 1,70 1,70 1,70 1,70 1,70 1,7										6
Offensive Weapons - Total 3,697 92 1,199 1,561 74,7 767 42 166 Arson 2,113 68 127 224 1,29 69 6 57 Ball violations 6,535 163 6,992 425 113,5 2,683 316 392 Disturbing currency 5,244 131 140 107 4.7 87 133 26 Disturbing the peace 2,22,32 554 485 13,584 63,3 347 660 54 Disturbing the peace 2,22,32 554 485 13,584 63,3 347 660 54 Disturbing the peace 3,14 8 215 65 89.2 139 11 59 Indecent Acts 4,488 36 165 323 33.7 140 6 6 6 Disturbing the peace 1,488 36 165 323 33.7 140 6 6 6 Public moral Acts 4,488 36 165 323 33.7 140 6 6 6 Public moral Control 1,27 3 3 13 29 467 26 11 1 6 Disturbing the peace 1,27 3 3 1 29 467 26 11 1 6 Disturbing the peace 1,27 3 3 1 29 467 26 11 1 6 Disturbing the peace 1,27 3 3 1 29 467 26 1 1 1 6 Disturbing the peace 1,27 3 3 1 1 29 467 26 1 1 1 6 Disturbing the peace 1,27 3 3 1 1 2 1 1 1 1 1 1 1 1 1 6 Disturbing the peace 1,27 3 3 1 1 1 1 1 1 1 1 1 1 1 1 1 1 1 1 1									-	13
Ball violations	Offensive Weapons - Total	3,697	92	1,199	1,561	74.7	767	42	166	19
Ball violations 6.535 163 6.992 425 113.5 2.683 316 392 Counterfeiting currency 5.244 131 140 107 4.7 87 13 26 Disturbing the peace 2.22.32 554 485 13.584 63.3 347 60 54 54 55 20 Disturbing the peace 2.22.32 554 485 13.584 63.3 347 60 54 54 55 55 50 Disturbing the peace 2.22.32 554 485 13.584 63.3 347 60 54 54 55 55 50 Disturbing the peace 3.23.22 554 485 13.584 63.3 347 60 54 54 55 55 50 Disturbing the peace 3.23.22 554 485 13.584 63.3 347 60 54 54 55 55 2 B23 Disturbing the peace 3.23.22 554 485 13.584 63.3 347 60 54 54 54 54 54 54 54 54 54 54 54 54 54	Arson	2.713	68	127	224	12.9	69	6	57	14
Disturbing the peace 22,232 554 485 13,584 63,3 347 60 54 SEcape Custody 314 8 215 65 89.2 139 111 59 Indecent Acts 1,448 36 165 323 33.7 140 6 6 6 Kidnapping 180 4 101 9 61.1 70 111 6 Public morals 127 3 31 29 47.2 26 1 Obstruct peace officer unlawfully at large 127 3 2 1015 210 96.7 730 74 58 Pistomer unlawfully at large 138 9 3 11 39 11 180 19 3 2 2 1 10 15 210 96.7 730 74 58 10 10 19 10 10 10 10 10 10 10 10 10 10 10 10 10										150
Scape Lustody	Counterfeiting currency									3
Indecent Arch										14
Kidnapping 180 4 101 9 61.1 70 11 6 PUBLIC MICHAEL PROBLEM TO A STATE OF THE PUBLIC MORE AND ASSESSION 1.47 2 6 1										3
Public morials										1
Obstruct peace officer         1,267         32         1,015         210         %6.7         730         74         58           Prisoner unlawfully all arge         348         9         316         38         101.7         183         19         38           Trespass at night         1,375         34         117         294         29.9         86         3         42           Mischief         58,378         1,466         2,44         56,36         13.8         1,416         142         718           Other Criminal Code offences         40,728         1,016         9,526         15,671         61.9         4,840         645         543           Other Criminal Code offences         486,861         12,141         76,428         70,536         30.2         47,851         8,91         9,687           TOTAL CRIMINAL CODE (including traffic)         500,722         12,487         87,164         71,992         31.8         56,397         10,170         9,687           Possession         440         11         256         137         89.3         196         50         9           Trafficking         440         11         370         88         2         397									6	4
Prisoner unlawfully at large Trespass at Injuly Tre									- 50	21
Trespass at night Mischeler 58.378   1,156   2,141   5,636   13.8   1,416   142   718   Other Criminal Code offences	•									5
Mischief Other Criminal Code offences 40,788 1,1456 2,414 5,636 13,8 1,416 142 718 00ther Criminal Code offences 40,728 1,016 9,526 15,677 61,9 4,840 645 543 00ther Criminal Code offences 40,728 1,016 9,526 15,677 61,9 4,840 645 543 00ther Criminal Code (Controlled) 145,144 3,620 23,212 38,235 42,3 11,685 1,609 2,165 100ther Criminal Code Traffic - Total 13,861 346 10,736 1,456 88.0 8,546 1,179 9,687 100ther Criminal Code Traffic - Total 13,861 346 10,736 1,456 88.0 8,546 1,179 100ther Criminal Code Traffic - Total 13,861 346 10,736 1,456 88.0 8,546 1,179 9.687 100ther Criminal Code Traffic - Total 13,861 346 10,736 1,456 88.0 8,546 1,179 9.687 100ther Criminal Code Traffic - Total 13,861 346 10,736 1,456 88.0 8,546 1,179 9.687 100ther Criminal Code Traffic - Total 13,861 346 10,736 1,456 88.0 8,546 1,179 9.687 100ther Criminal Code Traffic - Total 140 11 256 13,7 89.3 196 50 9 9 1747 100ther Criminal Code Traffic - Total 13,861 340 111 370 18 88.2 397 91 21 100ther Criminal Code Traffic - Total 894 22 626 156 87.5 595 141 30 10ther Criminal Code Traffic - Total 894 22 626 156 87.5 595 141 30 10ther Criminal Code Traffic - Total 894 22 626 156 87.5 595 141 30 10ther Criminal Code Traffic - Total 3,570 89 2,421 490 81.5 2,306 435 72 10ther Criminal Code Traffic - Total 3,570 89 2,421 490 81.5 2,306 435 72 10ther Criminal Code Traffic - Total 5,57 13 198 169 69.6 166 18 10 10 10ther Criminal Code Traffic - Total 1,099 27 667 113 71.0 715 124 60 10ther Criminal Code Traffic - Total 12,373 309 3,066 6,263 75.4 2,869 539 348 10 10 10 10 10 10 10 10 10 10 10 10 10										2
Other Crimes - Total         145,144         3,620         23,212         38,235         42.3         11,685         1,609         2,165           TOTAL CRIMINAL CODE (excludes traffic)         486,861         12,141         76,428         70,536         30.2         47,851         8,991         9,687           Criminal Code Traffic - Total         13,861         346         10,736         1,456         88.0         8,546         1,179            TOTAL CRIMINAL CODE (including traffic)         500,722         12,487         87,164         71,992         31.8         56,397         10,170         9,687           Possession         440         11         256         137         89.3         196         50         9           Trafficking         440         11         370         18         88.2         397         91         21           Importation         14         -         -         1         7,1         2         -         -           Heroin - Total         894         22         626         156         87.5         595         141         30           Possession         1,447         36         816         432         86.2         667 <td< td=""><td></td><td></td><td></td><td></td><td></td><td></td><td></td><td></td><td></td><td>107</td></td<>										107
TOTAL CRIMINAL CODE (excludes traffic)	Other Criminal Code offences	40,728	1,016	9,526	15,671	61.9	4,840	645	543	164
Criminal Code Traffic - Total         13,861         346         10,736         1,456         88.0         8,546         1,179            TOTAL CRIMINAL CODE (including traffic)         500,722         12,487         87,164         71,992         31.8         56,397         10,170         9,687           Possession         440         11         370         18         88.2         397         91         21           Importation         14	Other Crimes - Total	145,144	3,620	23,212	38,235	42.3	11,685	1,609	2,165	524
TOTAL CRIMINAL CODE (including traffic)   S00,722   12,487   87,164   71,992   31.8   56,397   10,170   9,687     Possession	TOTAL CRIMINAL CODE (excludes traffic)	486,861	12,141	76,428	70,536	30.2	47,851	8,991	9,687	3,100
Possession	Criminal Code Traffic - Total	13,861	346	10,736	1,456	88.0	8,546	1,179	••	
Trafficking May 440 11 370 18 88.2 397 91 21 Importation 144 1 7.1 2 1   Heroin - Total 894 22 626 156 87.5 595 141 30   Possession 1,447 36 816 432 86.2 667 134 28   Trafficking 2,079 52 1,600 55 79.6 1,633 300 44   Importation 44 1 5 5 3 18.2 66 1   Trafficking 1,447 36 89 2,421 490 81.5 2,306 435 72   Possession 250 6 80 105 74.0 64 4   Trafficking 182 5 98 31 70.9 83 11 5   Trafficking 182 5 98 31 70.9 83 11 5   Trafficking 182 5 98 31 70.9 83 11 5   Trafficking 182 5 98 31 70.9 83 11 5   Trafficking 182 5 98 31 70.9 83 11 5   Trafficking 182 5 98 31 70.9 83 11 5   Trafficking 182 5 98 31 70.9 83 11 5   Trafficking 182 5 98 31 70.9 83 11 5   Trafficking 195 100 100 100 100 100 100 100 100 100 10	TOTAL CRIMINAL CODE (including traffic)	500,722	12,487	87,164	71,992	31.8	56,397	10,170	9,687	3,100
Importation   14	Possession	440	11	256	137	89.3	196	50	9	11
Heroin - Total   R94   22   626   156   R7.5   595   141   30   Possession   1,447   36   816   432   86.2   667   134   28   Trafficking   2,079   52   1,600   55   79.6   1,633   300   44   Trafficking   44   1   5   3   18.2   6   11   7   Trafficking   72   72   72   73   74.0   74.				370				91	21	8
Possession								-	-	-
Trafficking         2,079         52         1,600         55         79.6         1,633         300         44           Importation         44         1         5         3         18.2         6         1         -           Cocaine - Total         3,570         89         2,421         490         81.5         2,306         435         72           Possession         250         6         80         105         74.0         64         4         5           Trafficking         182         5         98         31         70.9         83         11         5           Importation         95         2         20         33         55.8         19         3         -           Other Drugs - Total         527         13         198         169         69.6         166         18         10           Possession         8,848         221         1,650         5,575         81.7         1,221         136         275           Trafficking         1,099         27         667         113         71.0         715         124         60           Importation         79         2         7	Heroin - lotal	894	22	626	156	87.5	595	141	30	19
Importation										20
Cocaine - Total         3,570         89         2,421         490         81.5         2,306         435         72           Possession         250         6         80         105         74.0         64         4         5           Trafficking         182         5         98         31         70.9         83         11         5           Importation         95         2         20         33         55.8         19         3         -           Other Drugs - Total         527         13         198         169         69.6         166         18         10           Possession         8,848         221         1,650         5,575         81.7         1,221         136         275           Irafficking         1,099         27         667         113         71.0         715         124         460           Importation         79         2         7         38         57.0         6         2									44	39
Possession   250   6   80   105   74.0   64   4   5     Trafficking   182   5   98   31   70.9   83   11   5     Importation   95   2   20   33   55.8   19   3   - 1     Other Drugs - Total   527   13   198   169   69.6   166   18   10     Possession   8.848   221   1.650   5.575   81.7   1.221   136   275     Trafficking   1.099   27   667   113   71.0   715   124   60     Importation   79   2   7   38   57.0   6   2   - 1     Cultivation   2.347   59   742   537   54.5   927   277   13     Cannabis - Total   12.373   309   3.066   6.263   75.4   2.869   539   348     Controlled Drugs (Trafficking)   -   -   -   -   -   -   -   -   -     Possession   -   -   -   -   -   -   -   -   -     Restricted Drugs - Total   17.364   433   6.311   7.078   77.1   5.936   1.133   460     Drugs - Total   17.364   433   6.311   7.078   77.1   5.936   1.133   460     Bankruptcy Act   10     4   1   50.0   3   -   -     Canada Shipping Act   2.074   52   666   1.811   90.5   55   -   -     Canada Shipping Act   2.373   8   11   70   24.3   11   2   -     Excise Act   231   6   23   117   60.6   16   8   -     Immigration Act   569   14   80   238   55.9   62   11   1     Other Federal Statutes - Total   7.902   197   2.742   3.566   79.8   455   52   823	•								- 72	- 59
Trafficking         182         5         98         31         70.9         83         11         5           Importation         95         2         20         33         55.8         19         3         -           Other Drugs - Total         527         13         198         169         69.6         166         18         10           Possession         8,848         221         1,650         5,575         81.7         1,221         136         275           Trafficking         1,099         27         667         113         71.0         715         124         60           Importation         79         2         7         38         57.0         6         2										
Importation Other Drugs - Total         95 527         13 198         169 69.6         166 188         10           Possession         8,848 221 1,650 5,575 81.7         1,221 136 275 124 60 186 189 199 27 667 113 71.0         715 124 60 186 199 199 199 199 199 199 199 199 199 19										3
Other Drugs - Total         527         13         198         169         69.6         166         18         10           Possession         8,848         221         1,650         5,575         81.7         1,221         136         275           Trafficking         1,099         27         667         113         71.0         715         124         60           Importation         79         2         7         38         57.0         6         2         -           Cultivation         2,347         59         742         537         54.5         927         277         13           Cannabis - Total         12,373         309         3,066         6,263         75.4         2,869         539         348           Controlled Drugs (Trafficking)         -									5	6 1
Possession   8,848   221   1,650   5,575   81.7   1,221   136   275     Trafficking   1,099   27   667   113   71.0   715   124   60     Importation   79   2   7   38   57.0   6   2   -     Cultivation   2,347   59   742   537   54.5   927   277   13     Cannabis - Total   12,373   309   3,066   6,263   75.4   2,869   539   348     Controlled Drugs (Trafficking)   -                                     Possession   -									10	10
Trafficking         1,099         27         667         113         71.0         715         124         60           Importation         79         2         7         38         57.0         6         2         -           Cultivation         2,347         59         742         537         54.5         927         277         13           Cannabis - Total         12,373         309         3,066         6,263         75.4         2,869         539         348           Controlled Drugs (Trafficking)         - </td <td>•</td> <td></td> <td></td> <td></td> <td></td> <td></td> <td></td> <td></td> <td></td> <td></td>	•									
Importation         79         2         7         38         57.0         6         2         -           Cultivation         2,347         59         742         537         54.5         927         277         13           Cannabis - Total         12,373         309         3,066         6,263         75.4         2,869         539         348           Controlled Drugs (Trafficking)         -										27 8
Cultivation         2,347         59         742         537         54.5         927         277         13           Cannabis - Total         12,373         309         3,066         6,263         75.4         2,869         539         348           Controlled Drugs (Trafficking)         -									-	0
Cannabis - Total         12,373         309         3,066         6,263         75.4         2,869         539         348           Controlled Drugs (Trafficking)         -									13	9
Possession										44
Possession	Controlled Drugs (Trafficking)	_	-	-	_	-	_	-	-	_
Trafficking Restricted Drugs - Total         -	* '									
Part		-	-	-	-		-	-	-	-
Bankruptcy Act 10 4 1 50.0 3 Canada Shipping Act 2,074 52 66 1,811 90.5 55 Customs Act 333 8 11 70 24.3 11 2 - Excise Act 231 6 23 117 60.6 16 8 Immigration Act 569 14 80 238 55.9 62 11 1 0ther 4,685 117 2,558 1,329 83.0 308 31 822  Other Federal Statutes - Total 7,902 197 2,742 3,566 79.8 455 52 823	3	-	-	-	-	-	-	-	-	-
Canada Śnipping Act     2,074     52     66     1,811     90.5     55     -     -       Customs Act     333     8     11     70     24.3     11     2     -       Excise Act     231     6     23     117     60.6     16     8     -       Immigration Act     569     14     80     238     55.9     62     11     1       Other     4,685     117     2,558     1,329     83.0     308     31     822       Other Federal Statutes - Total     7,902     197     2,742     3,566     79.8     455     52     823	Drugs - Total	17,364	433	6,311	7,078	77.1	5,936	1,133	460	132
Canada Shipping Act     2,074     52     66     1,811     90.5     55     -     -       Customs Act     333     8     11     70     24.3     11     2     -       Excise Act     231     6     23     117     60.6     16     8     -       Immigration Act     569     14     80     238     55.9     62     11     1       Other     4,685     117     2,558     1,329     83.0     308     31     822       Other Federal Statutes - Total     7,902     197     2,742     3,566     79.8     455     52     823	Bankruptcy Act	10		4	1	50.0	3	_	_	-
Customs Act     333     8     11     70     24.3     11     2     -       Excise Act     231     6     23     117     60.6     16     8     -       Immigration Act     569     14     80     238     55.9     62     11     1       Other     4,685     117     2,558     1,329     83.0     308     31     822       Other Federal Statutes - Total     7,902     197     2,742     3,566     79.8     455     52     823								-	-	-
Immigration Act     569     14     80     238     55.9     62     11     1       Other     4,685     117     2,558     1,329     83.0     308     31     822       Other Federal Statutes - Total     7,902     197     2,742     3,566     79.8     455     52     823		333		11	70				-	-
Other         4,685         117         2,558         1,329         83.0         308         31         822           Other Federal Statutes - Total         7,902         197         2,742         3,566         79.8         455         52         823									-	-
Other Federal Statutes - Total 7,902 197 2,742 3,566 79.8 455 52 823										
	Uiner	4,685	117	2,558	1,329	83.0	308	31	822	273
ALL INCIDENTS - TOTAL 525, 988 13, 117 96, 217 82, 636 34, 0 62, 788 11, 355 10, 970	Other Federal Statutes - Total	7,902	197	2,742	3,566	79.8	455	52	823	273
	ALL INCIDENTS - TOTAL	525,988	13,117	96,217	82,636	34.0	62,788	11,355	10,970	3,505

Table 3.3

Police Reported Incidents, by Most Serious Offence, Canada and the Provinces/Territories, 1998 - Continued

By Other   Chearing   Water   State   Female   Meale   Female   Female   Meale   Female   Meale   Female   State   S	YUKON population: 31,651	Actual Number <sup>1</sup>	Rate <sup>2</sup>	0	ffences Clear	ed	Adults C	harged <sup>4</sup>	Youths C	harged <sup>4</sup>
Second diagnee murder  2	Most Serious Offence	Number					Male	Female	Male	Female
Second diagnee murder  2	FF:t de-mes assertes	1	2	1		100.0	1			
Manslaghler					-			1	-	-
Infantaciós Infant		-				-			_	-
Attempted Murder    106   335   33   14   44.3   24   - 7   7   7   7   7   7   7   7   7	Infanticide	-	-	-	-	-	-	-	-	-
Sexual assault with weapon 1 106 335 33 114 44.3 24 - 7 Sexual assault with weapon 1 3 - 1 100.0	Homicide - Total	3	9	3	-	100.0	2	1	-	-
Sexual assault with weapon 1 3 - 1 100.0	Attempted Murder	-	-	-	-	-	-	-	-	-
Assault	Sexual assault	106	335	33	14		24	-	7	-
Sexual Assault   107   338   33   15   44.9   24   - 7   7   7   8   8   3   3   3   5   44.9   24   - 7   7   8   8   8   8   8   8   8   8	Sexual assault with weapon	1	3	-		100.0	-	-	-	
Assault Min wespon/causing bodily harm 83 262 54 12 79.5 41 6 6 6 Assault with wespon/causing bodily harm 83 262 54 12 79.5 41 6 6 6 Assault with wespon/causing bodily harm 83 262 54 12 79.5 41 6 6 6 Assault with wespon/causing bodily harm 83 262 54 12 79.5 41 6 6 6 Assault with wespon/causing bodily harm 18 57 9 3 667 7 1 Assault with wespon/causing bodily harm 18 57 9 3 667 7 1 Assault with wespon/causing bodily harm 18 57 9 3 667 7 1 Assault with wespon/causing bodily harm 18 57 9 3 667 7 1 Assault with wespon/causing bodily harm 18 57 9 3 667 7 1 Assault with wespon/causing bodily harm 18 57 9 3 667 7 1 Assault with wespon/causing bodily harm 18 57 9 3 667 7 1 1 Assault with wespon/causing bodily harm 18 57 9 3 667 7 1 1 Assault with wespon/causing bodily harm 18 57 9 3 667 7 1 1 Assault with wespon/causing bodily harm 18 57 9 3 667 7 1 1 Assault with wespon/causing bodily harm 18 57 9 3 667 7 1 1 Assault with wespon/causing bodily harm 18 57 9 3 667 7 1 1 Assault with wespon/causing bodily harm 18 57 9 3 667 7 1 1 Assault with wespon/causing bodily harm 18 57 9 3 667 7 1 1 Assault with wespon/causing bodily harm 18 57 9 3 667 7 1 1 Assault with wespon/causing bodily harm 18 57 9 3 667 7 1 1 Assault with wespon/causing bodily harm 18 57 9 3 667 7 1 1 1 Assault with wespon/causing bodily harm 18 57 9 5 25 2 4 2 1 1 1 1 1 1 1 1 1 1 1 1 1 1 1 1 1		107	-			-	-	-	-	
Assaul with weapon/causing bodily harm  83	Sexual Assault - Iotal	107	338	33	15	44.9	24	•	,	-
Aggravated assault influsivatily causing bodily harm is 57 9 9 3 66.7 7 1 1 - Discharge frearm with intent is 57 9 9 3 66.7 7 1 1 - Discharge frearm with intent is 57 9 9 3 66.7 7 1 1 - Discharge frearm with intent is 57 9 3 66.7 7 1 1 - Discharge frearm with intent is 57 9 3 1 1 100.0 1 1 1 1 Discharge frearm with intent is 57 9 3 1 1 100.0 1 1 1 1 Discharge frearm with intent is 57 3 1 8 1 1 1 100.0 1 1 1 Discharge frearm with intent is 57 3 8 6 1 1 1 3 3 2 1 1 Discharge frearm with intent is 57 3 8 8 1 1 1 2 3 5 2 7 Discharge frearm with intent is 57 3 8 8 1 1 1 2 3 5 2 7 Discharge frearm with intent is 57 3 8 8 1 1 1 2 3 5 2 7 Discharge frearm with intent is 57 3 8 8 1 1 1 2 3 5 2 7 Discharge frearm with intent is 57 3 8 8 1 1 1 2 3 5 2 7 Discharge frearm with intent is 57 3 8 8 1 1 1 2 3 5 2 7 Discharge frearm with intent is 57 3 8 8 1 1 1 2 3 5 2 7 Discharge frearm with intent is 57 3 8 8 1 1 1 2 3 5 2 7 Discharge frearm with intent is 57 3 8 8 1 1 1 2 3 2 2 - 2 Discharge frearm with intent is 57 3 3 8 1 1 2 3 3 3	Assault									4
Unificativity causing bodily harm   18   57   9   3   66.7   7   1   -								6	6	1
Discharge finearm with infented 1								- 1	-	-
Police of the peace public officers								!	-	-
Other passes   18	Police				_			3		2
Non-Sexual Assault - Total 790	Other peace-public officers				1			-		-
## Abduction of person < 14  ## Abduction of person < 14  ## Abduction of person < 16  ## Abduction of a control of the control o	Other assaults		57					-	-	-
Abduction of person < 14 1 3	Non-Sexual Assault - Total	790	2,496	323	277	75.9	235	45	27	7
Abduction of person < 16 Abduction of person < 16 Abduction or custody order Abduction no custody order Abduction Total  The first many and the first many	Other Sexual Offences	4	13	1	-	25.0	1	-	-	-
Abduct contravening custody order Abduct contravening custody order	Abduction of person < 14	1	3	-	-	-	-	-	-	-
Abduction no custody order  Robbery with firearms  1 3 9 - 1 33.3	Abduction of person < 16	-	-	-	-	-	-	-	-	-
Abduction - Total 3 9 - 1 33.3		2	6	-	1	50.0	-	-	-	-
Robbery with firearms		-	-	-	-	-	-	-	-	-
With other offensive weapons  1 3 2 - 200.0 4 - 2 Other robbery 10 32 4 1 50.0 4 2 - 2 Robbery - Total 12 38 6 1 58.3 8 2 2  Crimes of Violence - Total 919 2,904 366 294 71.8 270 48 36  Business premises 186 588 32 11 23.1 25 - 28 Residence 357 1,128 58 38 26,9 14 1 48 1.0 Other 65 205 8 6 21.5 3 - 6 Breaking and Entering - Total 608 1,921 98 55 25.2 42 1 82 11 Automobiles 73 231 12 16 38.4 4 1 5 5 11 Automobiles 57 180 5 12 29.8 2 - 3 3 Motorcycles 18 57 - 1 1 5.6 1 Other 65 205 5 5 11 24.6 5 1 2 Other 65 205 5 5 11 24.6 5 1 2  With other 4 5 205 5 5 11 24.6 5 1 2  Bicycles 16 51 - 3 18.8	Adduction - Iotal	3	9	-	'	33.3	-	•	-	-
Other robbery Robbery Total 12 38 6 1 58.3 8 2 2 Crimes of Violence - Total 919 2,904 366 294 71.8 270 48 36  Business premises 186 38 32 11 23.1 25 - 28 Residence 357 1,128 58 38 26.9 14 1 4 1 48 1. Other 65 205 8 6 21.5 3 - 6 Breaking and Entering - Total 608 1,921 98 55 25.2 42 1 82 1! Automobiles 73 231 12 16 38.4 4 1 5 5 25.2 Automobiles 75 180 5 12 29.8 2 - 3 Motorcycles 18 57 - 1 5.6 3 Motorcycles 18 57 - 1 5.6 0 Motor Vehicle Theft - Total 213 673 22 40 29.1 11 2 10 2  Motor Vehicle Theft - Total 81 57 - 3 18.8 0  Bicycles 16 51 - 3 18.8 0  Bicycles 16 52 4 76.2 4 4 3 3  Other 35 111 4 5 5 25.7 3 1 - 5  Bicycles 191 603 5 16 11.0 1 - 5  From motor vehicles 191 603 5 16 11.0 1 - 5  From motor vehicles 191 603 5 16 11.0 1 - 5  From motor vehicles 191 603 5 16 11.0 1 - 5  From motor vehicles 191 603 5 16 11.0 1 - 5  From motor vehicles 191 603 5 16 11.0 1 - 5  From motor vehicles 191 603 5 16 11.0 1 - 5  From motor vehicles 191 603 5 16 11.0 1 - 5  From motor vehicles 227 717 8 14 99 2 2 4  Bicycles 191 603 5 16 11.0 1 - 5  From motor vehicles 227 717 8 14 99 2 2 4  Bicycles 191 603 5 16 11.0 1 - 5  From motor vehicles 227 717 8 14 99 2 2 4  Bicycles 191 603 5 16 11.0 1 - 5  From motor vehicles 228 88 8 8 10 64.3 6 3 - 2  Credit Cards 11,137 3,592 124 188 27.4 50 20 42 11  Have Stolen Goods - Total 126 398 38 80 60.3 23 14 3	Robbery with firearms			-	-	-	-	-	-	-
Robbery - Total 12 38 6 1 58.3 8 2 2 Crimes of Violence - Total 919 2,904 366 294 71.8 270 48 36 Business premises 186 588 32 11 23.1 25 - 28 Residence 357 1.128 58 38 26.9 14 1 48 1.00 ther 65 205 8 6 205 8 6 21.5 3 - 6 Breaking and Entering - Total 608 1,921 98 55 25.2 42 1 82 1 Automobiles 73 231 12 16 38.4 4 1 5 12 Automobiles 73 231 12 16 38.4 4 1 5 15 Trucks 57 180 5 12 29.8 2 - 3 Motorcycles 18 57 - 1 5.6 0 Other 65 205 5 11 24.6 5 1 2 Motor Vehicle Theft - Total 213 673 22 40 29.1 11 2 10 Bicycles 16 65 205 5 11 24.6 5 1 2 Bicycles 16 6 12 4 76.2 4 4 3 Other 35 111 4 5 5.7 7 5 3 Bicycles 191 603 5 16 14 34.5 7 5 3 Bicycles 191 603 5 16 14 34.5 7 5 3 Bicycles 191 603 5 16 14 34.5 7 5 3 Bicycles 191 603 5 16 11.0 1 - 5 Theft Over \$5,000 - Total 87 275 16 14 9.7 2 2 4 Bicycles 193 439 67 55 8.8 32 12 15 15 Bicycles 191 603 5 16 11.0 1 - 5 From motor vehicles 227 717 8 14 9.7 2 2 4 Bicycles 191 603 5 16 11.0 1 - 5 From motor vehicles 139 439 67 55 8.8 32 12 15 15 Bicycles 191 603 5 16 11.0 1 - 5 From motor vehicles 139 439 67 55 8.8 32 12 15 15 Bicycles 191 603 5 16 11.0 1 - 5 From motor vehicles 139 439 67 55 8.8 32 12 15 15 Bicycles 191 603 5 16 11.0 1 - 5 From motor vehicles 139 439 67 55 8.8 32 12 15 15 Bicycles 191 603 5 16 11.0 1 - 5 From motor vehicles 227 717 8 14 9.7 2 2 4 Bicycles 191 603 5 16 11.0 1 - 5 From motor vehicles 227 717 8 14 9.7 2 2 4 Bicycles 139 439 67 55 8.8 32 12 15 15 Bicycles 139 439 67 55 8.8 32 12 15 15 Bicycles 139 439 67 55 8.8 32 12 15 15 Bicycles 28 88 8 8 10 64.3 6 3 - 2 Credit Cards 17 54 8 3 6 6.4 5 1 9 Cheques 28 88 8 8 10 64.3 6 3 - 2 Credit Cards 17 54 8 3 6 6.3 23 14 3 3								- 2	2	-
Business premises	Robbery - Total								2	-
Residence 01	Crimes of Violence - Total	919	2,904	366	294	71.8	270	48	36	7
Residence 01	Business premises	186	588	32	11	23.1	25	-	28	3
Breaking and Entering - Total 608 1,921 98 55 25.2 42 1 82 1!  Automobiles 73 231 12 16 38.4 4 1 5 5 12 29.8 2 - 3 Motorcycles 18 57 180 5 12 29.8 2 - 3 Motorcycles 18 57 - 1 5.6	Residence							1		12
Automobiles 73 231 12 16 38.4 4 1 5 5 17 17 18 14 5 17 18 14 18 5 17 18 18 57 18 18 57 18 18 57 18 18 57 18 18 57 18 18 57 18 18 57 18 18 57 18 18 57 18 18 57 18 18 57 18 18 57 18 18 57 18 18 57 18 18 18 18 18 18 18 18 18 18 18 18 18	Other	65	205	8	6	21.5		-	6	-
Trucks 57 180 5 12 29.8 2 - 3 Motorcycles 18 57 - 180 5 12 29.8 2 - 3 Motorcycles 18 57 - 1 5.6	Breaking and Entering - Total	608	1,921	98	55	25.2	42	1	82	15
Motorcycles         18         57         -         1         5.6         -         -         -         -         Other         65         205         5         11         24.6         5         1         2         2         Description         10         2         10         10         11         2         10         10         11         12         12         12         12         12         12         12         12         12         12         12         12         12         12         12         12 <th< td=""><td>Automobiles</td><td></td><td></td><td>12</td><td></td><td></td><td></td><td>1</td><td>5</td><td>3</td></th<>	Automobiles			12				1	5	3
Other         65         205         5         11         24.6         5         1         2           Motor Vehicle Theft - Total         213         673         22         40         29.1         11         2         10           Bicycles         16         51         -         3         18.8         -	Trucks			5			2	-	3	1
Motor Vehicle Theft - Total         213         673         22         40         29.1         11         2         10           Bicycles         16         51         -         3         18.8         - <t< td=""><td></td><td></td><td></td><td>-</td><td></td><td></td><td>-</td><td>-</td><td>-</td><td>-</td></t<>				-			-	-	-	-
From motor vehicles  15	Motor Vehicle Theft - Total									4
From motor vehicles  15	Dievelee	14	E1		2	10.0				
Shoplifting Other       21       66       12       4       76.2       4       4       3 Other         Theft Over \$5,000 - Total       87       275       16       14       34.5       7       5       3         Bicycles       191       603       5       16       11.0       1       -       5         From motor vehicles       227       717       8       14       9.7       2       2       4         Shoplifting       139       439       67       55       87.8       32       12       15       13         Other       580       1,832       44       103       25.3       15       6       18       1         Theft \$5,000 and Under - Total       1,137       3,592       124       188       27.4       50       20       42       1!         Have Stolen Goods - Total       39       123       18       4       56.4       5       1       9         Cheques       28       88       8       10       64.3       6       3       -         Credit Cards       17       54       8       3       64.7       8       3       2				-			-	-	-	-
Other       35       111       4       5       25.7       3       1       -         Theft Over \$5,000 - Total       87       275       16       14       34.5       7       5       3         Bicycles       191       603       5       16       11.0       1       -       5         From motor vehicles       227       717       8       14       9.7       2       2       4         Shoplifting       139       439       67       55       87.8       32       12       15       15         Other       580       1,832       44       103       25.3       15       6       18       .         Theft \$5,000 and Under - Total       1,137       3,592       124       188       27.4       50       20       42       19         Have Stolen Goods - Total       39       123       18       4       56.4       5       1       9         Cheques       28       88       8       10       64.3       6       3       -         Credit Cards       17       54       8       3       64.7       8       3       2         Other									3	1
Bicycles 191 603 5 16 11.0 1 - 5 From motor vehicles 227 717 8 14 9.7 2 2 4 Shoplifting 139 439 67 55 87.8 32 12 15 1: Other 580 1,832 44 103 25.3 15 6 18 Theft \$5,000 and Under - Total 1,137 3,592 124 188 27.4 50 20 42 1!  Have Stolen Goods - Total 39 123 18 4 56.4 5 1 9 Cheques 28 88 8 10 64.3 6 3 - Credit Cards 17 54 8 3 64.7 8 3 2 Other 81 256 22 25 58.0 9 8 1 Fraud - Total 126 398 38 38 60.3 23 14 3	Other								-	-
From motor vehicles 227 717 8 14 9.7 2 2 4 Shoplifting 139 439 67 55 87.8 32 12 15 13 15 15 15 15 15 15 15 15 15 15 15 15 15	Theft Over \$5,000 - Total	87	275	16	14	34.5	7	5	3	1
Shoplifting       139       439       67       55       87.8       32       12       15       12         Other       580       1,832       44       103       25.3       15       6       18          Theft \$5,000 and Under - Total       1,137       3,592       124       188       27.4       50       20       42       1!         Have Stolen Goods - Total       39       123       18       4       56.4       5       1       9          Cheques       28       88       8       10       64.3       6       3       -         Credit Cards       17       54       8       3       64.7       8       3       2         Other       81       256       22       25       58.0       9       8       1          Fraud - Total       126       398       38       38       60.3       23       14       3	Bicycles				16			-	5	-
Other         580         1,832         44         103         25.3         15         6         18         7           Theft \$5,000 and Under - Total         1,137         3,592         124         188         27.4         50         20         42         11           Have Stolen Goods - Total         39         123         18         4         56.4         5         1         9         5           Cheques         28         88         8         10         64.3         6         3         -         -         Credit Cards         17         54         8         3         64.7         8         3         2         Other         81         256         22         25         58.0         9         8         1         1           Fraud - Total         126         398         38         38         60.3         23         14         3	From motor vehicles									1
Theft \$5,000 and Under - Total       1,137       3,592       124       188       27.4       50       20       42       1!         Have Stolen Goods - Total       39       123       18       4       56.4       5       1       9       3         Cheques       28       88       8       10       64.3       6       3       -         Credit Cards       17       54       8       3       64.7       8       3       2         Other       81       256       22       25       58.0       9       8       1       3         Fraud - Total       126       398       38       38       60.3       23       14       3	Shoplifting									12
Have Stolen Goods - Total 39 123 18 4 56.4 5 1 9  Cheques 28 88 8 10 64.3 6 3  Credit Cards 17 54 8 3 64.7 8 3 2  Other 81 256 22 25 58.0 9 8 1  Fraud - Total 126 398 38 38 60.3 23 14 3										2 <b>15</b>
Cheques       28       88       8       10       64.3       6       3       -         Credit Cards       17       54       8       3       64.7       8       3       2         Other       81       256       22       25       58.0       9       8       1       :         Fraud - Total       126       398       38       38       60.3       23       14       3       :	Have Stolen Goods - Total									3
Credit Cards     17     54     8     3     64.7     8     3     2       Other     81     256     22     25     58.0     9     8     1     :       Fraud - Total     126     398     38     38     60.3     23     14     3     :										
Other       81       256       22       25       58.0       9       8       1         Fraud - Total       126       398       38       38       60.3       23       14       3									2	-
Fraud - Total 126 398 38 38 60.3 23 14 3										3
Property Crimes - Total 2,210 6,982 316 339 29.6 138 43 149 4	Fraud - Total									3
	Property Crimes - Total	2,210	6,982	316	339	29.6	138	43	149	41

Table 3.3 Police Reported Incidents, by Most Serious Offence, Canada and the Provinces/Territories, 1998 - Continued

YUKON population: 31,651	Actual Number <sup>1</sup>	Rate <sup>2</sup>	Of	ffences Cleare	ed	Adults C	harged <sup>4</sup>	Youths C	harged <sup>4</sup>
Most Serious Offence	Number		By Charge	Other- wise	Clearance Rate <sup>3</sup>	Male	Female	Male	Female
Bawdy house	_	_	_	_	_	_	_	_	
Procuring	1	3	-	-	-	-	-	-	-
Other	1	3	-	-	-	-	-	-	-
Prostitution - Total	2	6	-	-	-	-	-	-	-
Betting house	-	-	-	-	-	-	-	-	-
Gaming house	-	-	-	-	-	-	-	-	
Other Gaming and Betting - Total	-	-	-	-	-	-	-	-	-
o o	-	2	_	_	-	_	_	-	_
Explosives Prohibited weapons	1 6	3 19	3	2	83.3	2	- 1	-	
Restricted weapons	10	32	6	1	70.0	5	-	-	
Other	24	76	10	5	62.5	8	-	-	
Offensive Weapons - Total	41	130	19	8	65.9	15	1	-	
Arson	32	101	4	11	46.9	4	1	-	
Bail violations	156	493	118	14	84.6	66	4	10	1
Counterfeiting currency	6	19	-		-		-	-	
Disturbing the peace	576	1,820	24	290	54.5	22	1	-	1
Escape custody Indecent Acts	8 5	25 16	8	2	100.0 40.0	3	1	2	1
Kidnapping	ິນ -	-	-	_	40.0	-	-	-	-
Public morals	2	6	-	1	50.0	-	-	-	-
Obstruct peace officer	16	51	8	3	68.8	3	2	1	-
Prisoner unlawfully at large	17	54	10	1	64.7	6	-	1	3
Trespass at night	10	32	1	3	40.0	-	- 11	3	- 8
Mischief Other Criminal Code offences	785 920	2,480 2,907	84 270	167 385	32.0 71.2	38 162	11 34	31 28	13
Other Crimes - Total	2,576	8,139	546	885	55.6	319	55	76	27
TOTAL CRIMINAL CODE (excludes traffic)	5,705	18,025	1,228	1,518	48.1	727	146	261	75
Criminal Code Traffic - Total	376	1,188	310	24	88.8	234	52	••	
TOTAL CRIMINAL CODE (including traffic)	6,081	19,213	1,538	1,542	50.6	961	198	261	75
Possession Trafficking	1 2	3 6	- 1	-	- 50.0	- 1	-	-	-
Importation	_	-		-	50.0		-	-	_
Heroin - Total	3	9	1	-	33.3	1	-	-	-
Possession	4	13	2	2	100.0	1	1	_	
Trafficking	26	82	5	1	23.1	5	-	-	
Importation	-	-	-	-	-	-	-	-	-
Cocaine - Total	30	95	7	3	33.3	6	1	-	-
Possession	1	3	-	-	-	-	-	-	-
Trafficking	1	3	-	-	-	-	-	-	
Importation	-	-	-	-	-	-	-	-	
Other Drugs - Total	2	6	-	-	-	•	-	-	
Possession	63	199	18	33	81.0	13	1	3	
Trafficking Importation	14	44	9	2	78.6	8	2	-	
Cultivation	9	28	6	1	- 77.8	5	2	-	
Cannabis - Total	86	272	33	36	80.2	26	5	3	-
Controlled Drugs (Trafficking)	_	_	_	_	_		_		
- · · · · · · · · · · · · · · · · · · ·	_	-	-	-			_	-	
Possession Trafficking	-	-	-	-	-	-	-	-	-
Restricted Drugs - Total	-		-	-	-	-	-	-	-
Drugs - Total	121	382	41	39	66.1	33	6	3	
								s	
Bankruptcy Act Canada Shipping Act	26	82	-	24	92.3	-	-	-	
Canada Snipping Act Customs Act	26 64	82 202	2	24 13	92.3 23.4	4	-	-	
Excise Act	12	38	10	2	100.0	-	-	- -	-
EXCISE ACI	43	136	14	21	81.4	9	1	-	
Immigration Act						_			
Immigration Act Other	63	199	29	12	65.1	1		19	4
Immigration Act		199 <b>657</b>	29 <b>55</b>	12 <b>72</b>	65.1 <b>61.1</b>	1 14	1	19 <b>19</b>	4

Table 3.3 Police Reported Incidents, by Most Serious Offence, Canada and the Provinces/Territories, 1998 - Continued

NORTHWEST TERRITORIES	Actual Number <sup>1</sup>	Rate <sup>2</sup>	Ot	ffences Clear	ed	Adults C	harged <sup>4</sup>	Youths C	harged <sup>4</sup>
(including Nunavut) population: 67,468 Most Serious Offence	Number		By Charge	Other- wise	Clearance Rate <sup>3</sup>	Male	Female	Male	Female
First degree murder	3	4	-	3	100.0	-	-	-	
Second degree murder Manslaughter	2	3	1	- 1	100.0	1	-	1	
Infanticide Homicide - Total	- 5	7	- 1	4	100.0	- 1	-	- 1	
Attempted Murder	4	6	4	-	100.0	4	1	1	-
Sexual assault	450	667	214	46	57.8	174	-	23	
Sexual assault with weapon	9	13	5	2	77.8	4	-	-	
Aggravated sexual assault Sexual Assault - Total	2 <b>461</b>	3 <b>683</b>	1 <b>220</b>	1 <b>49</b>	100.0 <b>58.4</b>	178	-	1 <b>24</b>	
Assault	2,566	3,803	1,061	888	76.0	794	124	36	39
Assault with weapon/causing bodily harm	271	402	178	48	83.4	136	32	7	Ę
Aggravated assault	30	44	19	2	70.0	15	3	2	
Unlawfully causing bodily harm	127	188	101	9	86.6	85	10	4	4
Discharge firearm with intent	3	4	1	2	100.0	1	-	-	3
Police Other peace-public officers	64 7	95 10	55 5	8 1	98.4 85.7	25 2	11 1	2	3
Other assaults	38	56	18	10	73.7	12	4	-	
Non-Sexual Assault - Total	3,106	4,604	1,438	968	77.5	1,070	185	51	51
Other Sexual Offences	18	27	10	3	72.2	9	-	1	
Abduction of person < 14	1	1	-	1	100.0	-	-	-	-
Abduction of person < 16	1	1	-	-	-	-	-	-	
Abduct contravening custody order Abduction no custody order	1	- 1	- 1	-	100.0	-	-	-	
Abduction - Total	3	4	1	1	<b>66.7</b>	-	-	-	
Robbery with firearms	6	9	3	1	66.7	3	-	-	-
With other offensive weapons	7	10	6	1	100.0	6	-	-	
Other robbery Robbery - Total	24 <b>37</b>	36 <b>55</b>	15 <b>24</b>	4 <b>6</b>	79.2 <b>81.1</b>	13 <b>22</b>	1 <b>1</b>	4 <b>4</b>	
Crimes of Violence - Total	3,634	5,386	1,698	1,031	75.1	1,284	187	82	51
Business premises	792	1,174	160	66	28.5	121	9	167	23
Residence	653	968	164	96	39.8	137	16	69	17
Other  Breaking and Entering - Total	198 <b>1,643</b>	293 <b>2,435</b>	43 <b>367</b>	28 <b>190</b>	35.9 <b>33.9</b>	20 <b>278</b>	25	45 <b>281</b>	3 43
Automobiles	81	120	16	15	38.3	6	1	7	3
Trucks	66	98	17	9	39.4	13	2	5	1
Motorcycles	11	16	3	1	36.4	-	-	2	
Other Motor Vehicle Theft - Total	233 <b>391</b>	345 <b>580</b>	60 <b>96</b>	38 <b>63</b>	42.1 <b>40.7</b>	34 <b>53</b>	2 <b>5</b>	56 <b>70</b>	10
Bicycles	38	56	1	9	26.3	1	_	_	
From motor vehicles	48	71	2	1	6.3	-	-	2	
Shoplifting	64	95	19	35	84.4	7	-	12	2
Other Theft Over \$5,000 - Total	52 <b>202</b>	77 <b>299</b>	11 <b>33</b>	6 <b>51</b>	32.7 <b>41.6</b>	8 <b>16</b>	3 <b>3</b>	1 <b>15</b>	2
Bicycles	307	455	9	30	12.7	4	-	6	
From motor vehicles	307 118	455 175	5	12	14.4	-	-	9	
Shoplifting	186	276	62	96	84.9	31	13	15	7
Other	1,112	1,648	98	276	33.6	54	11	33	4
Theft \$5,000 and Under - Total	1,723	2,554	174	414	34.1	89	24	63	11
Have Stolen Goods - Total	38	56	19	11	78.9	5	1	6	3
Cheques Credit Cards	45 12	67 18	10 1	5 1	33.3 16.7	9 1	1	1	
	12 144	213	51	32	57.6	26	13	1	
Other									·
Other Fraud - Total	201	298	62	38	49.8	36	14	2	6

Table 3.3 Police Reported Incidents, by Most Serious Offence, Canada and the Provinces/Territories, 1998 - Concluded

(including Nunavut) population: 67,468 Most Serious Offence  Bawdy house Procuring Other Prostitution - Total  Betting house Gaming house Other Gaming and Betting - Total  Explosives Prohibited weapons Restricted weapons Other Offensive Weapons - Total  Arson Bail violations Counterfeiting currency Disturbing the peace Escape custody Indecent Acts Kidnapping Public morals Obstruct peace officer Prisoner unlawfully at large Trespass at night Mischief Other Criminal Code offences  Other Criminal Code Traffic - Total  TOTAL CRIMINAL CODE (including traffic)  Possession Trafficking Importation Heroin - Total  Possession Trafficking Importation Cocaine - Total  Possession Trafficking Importation Other Drugs - Total  Possession Trafficking Importation Other Drugs - Total	Number <sup>1</sup> 3 2 - 5 - 2 3 10 6 121 140 41 179 6 1,826 26 7 4 4 51 42 22 3,699 1,811 7,865 15,697 654	4 3 -7 7 -3 3 4 15 9 179 208 61 265 9 2,706 39 10 6 6 6 76 6 62 33 5,483 2,684 11,657 23,266 969	By Charge	Other-wise  3	Clearance Rate <sup>3</sup> 100.0	Male	Female	Male	- 2 1 - - - 1 1 -
Procuring Other Prostitution - Total  Betting house Gaming house Other Gaming and Betting - Total  Explosives Prohibited weapons Restricted weapons Other Offensive Weapons - Total  Arson Bail violations Counterfeiting currency Disturbing the peace Escape custody Indecent Acts Kidnapping Public morals Obstruct peace officer Prisoner unlawfully at large Trespass at night Mischief Other Criminal Code offences  Other Criminal Code Traffic - Total  TOTAL CRIMINAL CODE (excludes traffic) Criminal Code Traffic - Total  TOTAL CRIMINAL CODE (including traffic) Possession Trafficking Importation Heroin - Total Possession Trafficking Importation Cocaine - Total Possession Trafficking Importation Other Drugs - Total Possession Trafficking Importation Other Drugs - Total Possession Trafficking Importation Other Drugs - Total	2 - 5 - 2 2 3 10 6 121 140 41 179 6 1,826 26 7 4 4 4 51 42 22 3,699 1,811 7,865	3 -7 -3 3 -3 3 4 15 9 179 208 61 265 9 2,706 39 10 6 6 76 62 33 5,483 2,684 11,657 23,266 969	4 4 4 63 72 3 142 - 83 20 3 2 2 2 2 4 29 3 274 591 1,248	3 3 - - - 3 3 1 33 37 14 27 1 1,086 2 2 1 1 1 11 6 1,778 743	60.0 - - - 33.3 70.0 83.3 79.3 77.9 41.5 94.4 16.7 64.0 84.6 71.4 75.0 75.0 68.6 95.2 40.9 55.5 73.7	2 4 46 53 3 70 - 58 10 2 1 1 15 14 3 3 144 309	3 4 - 9 - 13 - - - 3 2 - 3 9 5 1	5 1 8 - 8 9 1 1 - 1 1 - 29	- 2 1 - - - 1 1 - 10
Other Prostitution - Total Betting house Gaming house Other Gaming and Betting - Total Explosives Prohibited weapons Restricted weapons Other Offensive Weapons - Total Arson Bail violations Counterfeiting currency Disturbing the peace Escape custody Indecent Acts Kidnapping Public morals Obstruct peace officer Prisoner unlawfully at large Trespass at night Mischief Other Crimes - Total  TOTAL CRIMINAL CODE (excludes traffic) Criminal Code Traffic - Total  TOTAL CRIMINAL CODE (including traffic) Possession Trafficking Importation Heroin - Total Possession Trafficking Importation Cocaine - Total Possession Trafficking Importation Other Drugs - Total Possession Trafficking Importation Other Drugs - Total Possession Trafficking Importation Other Drugs - Total Possession Trafficking Importation	5 - 2 2 3 10 6 121 140 41 179 6 1,826 26 7 4 4 4 51 42 22 3,699 1,811 7,865 15,697 654	7 7 3 3 4 15 9 179 208 61 265 9 2,706 39 10 6 6 76 62 33 5,483 2,684 11,657 23,266 969	4 4 4 63 72 3 142 - 83 20 3 2 2 2 2 4 29 3 274 591 1,248	3 1 33 37 14 27 1 1,086 2 2 1 1 1 11 6 1,778 743	33.3 70.0 83.3 77.9 41.5 94.4 16.7 64.0 84.6 71.4 75.0 75.0 68.6 95.2 40.9 55.5 73.7	2 4 46 53 3 70 - 58 10 2 1 1 15 14 3 3 144 309	3 4 - 9 - 13 - - - 3 2 - 3 9 5 1	5 1 8 - 8 9 1 1 - 1 1 - 29	- 2 1 - - 1 1 -
Prostitution - Total Betting house Gaming house Other Gaming and Betting - Total Explosives Prohibited weapons Restricted weapons Other Offensive Weapons - Total Arson Bail violations Counterfeiting currency Disturbing the peace Escape custody Indecent Acts Kidnapping Public morals Obstruct peace officer Prisoner unlawfully at large Irrespass at night Wischief Other Crimes - Total  FOTAL CRIMINAL CODE (excludes traffic) Criminal Code Traffic - Total  FOTAL CRIMINAL CODE (including traffic) Possession Irrafficking Importation Cocaine - Total Possession Irrafficking Irrafficking Importation Cocaine - Total Possession Irrafficking Irraff	2 2 3 10 6 121 140 41 179 6 1,826 26 7 4 4 51 42 22 3,699 1,811 7,865	7 - 3 - 3 - 3 4 15 9 179 208 61 265 9 2,706 39 10 6 6 6 76 62 333 5,483 2,684 11,657 23,266 969	4 4 4 63 72 3 142 - 83 20 3 2 2 2 2 4 29 3 274 591 1,248	3 1 33 37 14 27 1 1,086 2 2 1 1 1 11 6 1,778 743	33.3 70.0 83.3 77.9 41.5 94.4 16.7 64.0 84.6 71.4 75.0 75.0 68.6 95.2 40.9 55.5 73.7	2 4 46 53 3 70 - 58 10 2 1 1 15 14 3 3 144 309	3 4 - 9 - 13 - - - 3 2 - 3 9 5 1	5 1 8 - 8 9 1 1 - 1 1 - 29	- 2 1 - - - 1 1 - 10
Gaming house Other Gaming and Betting - Total Explosives Prohibited weapons Restricted weapons Other Offensive Weapons - Total Arson Bail violations Counterfeiting currency Disturbing the peace Escape custody Indecent Acts Kidnapping Public morals Obstruct peace officer Prisoner unlawfully at large Irrespass at night Wischief Other Crimes - Total ITOTAL CRIMINAL CODE (excludes traffic) Criminal Code Traffic - Total ITOTAL CRIMINAL CODE (including traffic) Possession Irrafficking Importation Heroin - Total Possession Irrafficking Irrafficking Importation Cocaine - Total Possession Irrafficking Irr	3 10 6 121 140 41 179 6 1,826 26 7 4 4 51 42 22 3,699 1,811 7,865	3 4 15 9 179 208 61 265 9 2,706 39 10 6 6 6 76 6 62 33 5,483 2,684 11,657 23,266 969	4 4 4 63 72 3 142 - 83 20 3 2 2 2 2 4 29 3 274 591 1,248	1 33 37 14 27 1 1,086 2 2 1 1 11 11 6 1,778 743	33.3 70.0 83.3 79.3 77.9 41.5 94.4 16.7 64.0 84.6 71.4 75.0 75.0 75.0 68.6 95.2 40.9 55.5 73.7	2 4 46 53 3 70 - 58 10 2 1 1 15 14 3 3 144 309	3 4 - 9 - 13 - - - 3 2 - 3 9 5 1	5 1 8 - 8 9 1 1 - 1 1 - 29	1 - - 1 1 - 10
Other Gaming and Betting - Total Explosives Prohibited weapons Restricted weapons Other Offensive Weapons - Total Arson Bail violations Counterfeiting currency Disturbing the peace Escape custody Indecent Acts Actionapping Public morals Distruct peace officer Orisoner unlawfully at large Irrespass at night Mischief Other Criminal Code offences  Other Criminal Code Traffic - Total  FOTAL CRIMINAL CODE (excludes traffic) Criminal Code Traffic - Total  FOTAL CRIMINAL CODE (including traffic) Possession Trafficking Importation Heroin - Total Possession Trafficking Importation Cocaine - Total Possession Trafficking Importation Other Drugs - Total Possession Trafficking Importation	3 10 6 121 140 41 179 6 1,826 26 7 4 4 51 42 22 3,699 1,811 7,865	3 4 15 9 179 208 61 265 9 2,706 39 10 6 6 6 76 6 62 33 5,483 2,684 11,657 23,266 969	4 4 4 63 72 3 142 - 83 20 3 2 2 2 2 4 29 3 274 591 1,248	1 33 37 14 27 1 1,086 2 2 1 1 11 11 6 1,778 743	33.3 70.0 83.3 79.3 77.9 41.5 94.4 16.7 64.0 84.6 71.4 75.0 75.0 75.0 68.6 95.2 40.9 55.5 73.7	2 4 46 53 3 70 - 58 10 2 1 1 15 14 3 3 144 309	3 4 - 9 - 13 - - - 3 2 - 3 9 5 1	5 1 8 - 8 9 1 1 - 1 1 - 29	- 2 1 - - - 1 1 - 10
Explosives Prohibited weapons Restricted weapons Other Offensive Weapons - Total Arson Bail violations Counterfeiting currency Disturbing the peace Escape custody Indecent Acts (idnapping Public morals Obstruct peace officer Prisoner unlawfully at large Irespass at night Mischief Other Criminal Code offences Other Criminal Code Traffic - Total  FOTAL CRIMINAL CODE (excludes traffic) Criminal Code Traffic - Total  FOTAL CRIMINAL CODE (including traffic) Possession Irafficking Importation Cocaine - Total Possession Irafficking Importation Irafficking Importation	3 10 6 121 140 41 179 6 1,826 26 7 4 4 4 51 42 22 3,699 1,811 7,865	4 15 9 179 208 61 265 9 2,706 39 10 6 6 6 76 62 33 5,483 2,684 11,657 23,266 969	4 4 4 63 72 3 142 - 83 20 3 2 2 2 2 4 29 3 274 591 1,248	1 33 37 14 27 1 1,086 2 2 1 1 11 11 6 1,778 743	33.3 70.0 83.3 79.3 77.9 41.5 94.4 16.7 64.0 84.6 71.4 75.0 75.0 75.0 68.6 95.2 40.9 55.5 73.7	2 4 46 53 3 70 - 58 10 2 1 1 15 14 3 3 144 309	3 4 - 9 - 13 - - - 3 2 - 3 9 5 1	5 1 8 - 8 9 1 1 - 1 1 - 29	- 2 1 - - - 1 1 - 10
Explosives Prohibited weapons Perchibited weapons - Total Perchibited weapons	3 10 6 121 140 41 179 6 1,826 26 7 4 4 4 51 42 22 3,699 1,811 7,865	4 15 9 179 208 61 265 9 2,706 39 10 6 6 6 76 62 33 5,483 2,684 11,657 23,266 969	4 4 4 63 72 3 142 - 83 20 3 2 2 2 2 4 29 3 274 591 1,248	1 33 37 14 27 1 1,086 2 2 1 1 11 11 6 1,778 743	70.0 83.3 77.9 41.5 94.4 16.7 64.0 84.6 71.4 75.0 75.0 68.6 95.2 40.9 55.5 73.7	2 4 46 53 3 70 - 58 10 2 1 1 15 14 3 3 144 309	3 4 - 9 - 13 - - - 3 2 - 3 9 5 1	5 1 8 - 8 9 1 1 - 1 1 - 29	- 2 1 - - 1 1 -
Prohibited weapons Restricted weapons Other Offensive Weapons - Total Arson Bail violations Counterfeiting currency Disturbing the peace Escape custody Indecent Acts (idnapping Public morals Obstruct peace officer Prisoner unlawfully at large Irespass at night Wischief Other Crimes - Total FOTAL CRIMINAL CODE (excludes traffic) Criminal Code Traffic - Total FOTAL CRIMINAL CODE (including traffic) Possession Trafficking Importation Peossession Trafficking Irafficking Importation Cocaine - Total Possession Trafficking Irafficking Importation Cocaine - Total Possession Trafficking Importation Cocaine - Total Possession Trafficking Irafficking Importation Cocaine - Total Possession Trafficking Irafficking Irafficking Importation Cocaine - Total Possession Trafficking Irafficking	10 6 121 140 41 179 6 1,826 26 7 4 4 51 42 22 3,699 1,811 7,865	15 9 179 208 61 265 9 2,706 39 10 6 6 76 62 33 5,483 2,684 11,657 23,266 969	4 4 4 63 72 3 142 - 83 20 3 2 2 2 2 4 29 3 274 591 1,248	1 33 37 14 27 1 1,086 2 2 1 1 11 11 6 1,778 743	70.0 83.3 77.9 41.5 94.4 16.7 64.0 84.6 71.4 75.0 75.0 68.6 95.2 40.9 55.5 73.7	2 4 46 53 3 70 - 58 10 2 1 1 15 14 3 3 144 309	3 4 - 9 - 13 - - - 3 2 - 3 9 5 1	5 1 8 - 8 9 1 1 - 1 1 - 29	- 2 1 - - - 1 1 - 10
Other Offensive Weapons - Total Arson Bail violations Counterfeiting currency Disturbing the peace Escape custody Indecent Acts Kidnapping Public morals Obstruct peace officer Prisoner unlawfully at large Trespass at night Mischief Other Criminal Code offences Other Criminal Code offences Other Criminal Code (excludes traffic) Criminal Code Traffic - Total TOTAL CRIMINAL CODE (including traffic) Possession Trafficking Importation Heroin - Total Possession Trafficking Importation Cocaine - Total Possession Trafficking Importation Other Drugs - Total Possession Trafficking Importation	121 140 41 179 6 1,826 26 7 4 4 51 42 22 3,699 1,811 7,865 15,697 654	179 208 61 265 9 2,706 39 10 6 6 6 76 62 33 5,483 2,684 11,657 23,266 969	63 72 3 142 - 83 20 3 2 2 2 24 29 3 274 591 1,248	33 37 14 27 1 1,086 2 2 1 1 11 11 6 1,778 743 3,723	79.3 77.9 41.5 94.4 16.7 64.0 84.6 71.4 75.0 75.0 68.6 95.2 40.9 55.5 73.7	46 53 3 70 - 58 10 2 1 1 15 14 3 144 309	4 - 9 - 13 - - 3 2 - 3 3 5 5	5 1 8 - 8 9 1 1 - 1 1 - 29	- 2 1 - - - 1 1 - 10
Offensive Weapons - Total Arson Bail violations Counterfeiting currency Disturbing the peace Escape custody Indecent Acts Aidnapping Public morals Distruct peace officer Prisoner unlawfully at large Irespass at night Mischief Other Criminal Code offences  Other Criminal Code offences  Other Criminal Code (excludes traffic) Criminal Code Traffic - Total  FOTAL CRIMINAL CODE (including traffic) Possession Trafficking Importation Heroin - Total  Possession Trafficking Importation Cocaine - Total  Possession Trafficking Importation Cocaine - Total  Possession Trafficking Importation Ditter Drugs - Total  Possession Trafficking Importation	140 41 179 6 1,826 26 7 4 4 51 42 22 3,699 1,811 7,865 15,697 654	208 61 265 9 2,706 39 10 6 6 6 76 62 33 5,483 2,684  11,657  23,266 969	72 3 142 - 83 20 3 2 2 2 4 29 3 274 591 1,248	37 14 27 1 1,086 2 2 1 1 1 11 11 6 1,778 743	77.9 41.5 94.4 16.7 64.0 84.6 71.4 75.0 75.0 68.6 95.2 40.9 55.5 73.7	53 3 70 - 58 10 2 1 15 14 3 144 309	4 - 9 - 13 - - 3 2 - 3 3 5 5	5 1 8 - 8 9 1 1 - 1 1 - 29	- 2 1 - - - 1 1 - 10
Bail violations Counterfeiting currency Disturbing the peace Escape custody Indecent Acts Actionapping Public morals Disturct peace officer Prisoner unlawfully at large Irespass at night Wischief Dither Criminal Code offences  Other Crimes - Total  TOTAL CRIMINAL CODE (excludes traffic) Criminal Code Traffic - Total  TOTAL CRIMINAL CODE (including traffic) Possession Trafficking Importation Heroin - Total  Possession Trafficking Importation Cocaine - Total  Possession Trafficking Importation Cocaine - Total  Possession Trafficking Importation Cocaine - Total  Possession Trafficking Importation Other Drugs - Total  Possession Trafficking Importation Other Drugs - Total  Possession Trafficking Importation Other Drugs - Total  Possession Trafficking Importation	179 6 1,826 26 7 4 4 51 42 22 3,699 1,811 7,865 15,697 654	265 9 2,706 39 10 6 6 6 76 62 33 5,483 2,684 11,657 23,266 969	142 - 83 20 3 2 2 2 24 29 3 274 591 1,248	27 1,086 2 2 1 1 11 11 6 1,778 743	94.4 16.7 64.0 84.6 71.4 75.0 75.0 68.6 95.2 40.9 55.5 73.7	70 58 10 2 1 1 15 14 3 144 309	13 - - - 3 2 - 39 51	8 - 8 9 1 - 1 1 - 29	- 2 1 - - 1 1 -
Counterfeiting currency Disturbing the peace Escape custody Indecent Acts (Idnapping Public morals Distruct peace officer Perisoner unlawfully at large Irespass at night Wischief Other Crimes - Total  TOTAL CRIMINAL CODE (excludes traffic) Criminal Code Traffic - Total  TOTAL CRIMINAL CODE (including traffic) Possession Trafficking Importation Peossession Trafficking Importation Cocaine - Total Possession Trafficking Importation	6 1,826 26 7 4 4 51 42 22 3,699 1,811 7,865 15,697 654	9 2,706 39 10 6 6 6 76 62 33 5,483 2,684 11,657 23,266 969	83 20 3 2 2 2 24 29 3 274 591 1,248	1 1,086 2 2 1 1 1 11 6 1,778 743	16.7 64.0 84.6 71.4 75.0 75.0 68.6 95.2 40.9 55.5 73.7	58 10 2 1 1 15 14 3 144 309	13 - - - 3 2 - 39 51	- 8 9 1 - 1 - 11 - 29	- 2 1 - - - 1 1 - 10
Disturbing the peace Escape custody Indecent Acts Kidnapping Public morals Distruct peace officer Prisoner unlawfully at large Trespass at night Mischief Other Criminal Code offences  Other Crimes - Total  TOTAL CRIMINAL CODE (excludes traffic) Criminal Code Traffic - Total  TOTAL CRIMINAL CODE (including traffic) Possession Trafficking Importation Heroin - Total Possession Trafficking Importation Cocaine - Total Possession Trafficking Importation Cocoine - Total Possession Trafficking Importation Cocoine - Total Possession Trafficking Importation Other Drugs - Total Possession Trafficking Importation Trafficking Importation Trafficking Importation Trafficking Importation Trafficking Importation	1,826 26 7 4 4 51 42 22 3,699 1,811 7,865 15,697 654	2,706 39 10 6 6 76 62 33 5,483 2,684 11,657 23,266 969	83 20 3 2 2 2 24 29 3 274 591 1,248	1,086 2 2 1 1 11 11 6 1,778 743	64.0 84.6 71.4 75.0 75.0 68.6 95.2 40.9 55.5 73.7	10 2 1 1 15 14 3 144 309	- - - 3 2 - 39 51	9 1 - 1 - 11 - 29	- - 1 1 - 10
Escape custody Indecent Acts (idnapping Public morals Distruct peace officer Prisoner unlawfully at large Trespass at night Wischief Dither Criminal Code offences  Dither Crimes - Total  TOTAL CRIMINAL CODE (excludes traffic) Criminal Code Traffic - Total  TOTAL CRIMINAL CODE (including traffic)  Possession Trafficking Importation Personal Procession Trafficking Importation Cocaine - Total  Possession Trafficking Importation  Possession Trafficking Importation  Possession Trafficking Importation	26 7 4 4 51 42 22 3,699 1,811 7,865 15,697 654	39 10 6 6 76 62 33 5,483 2,684 11,657 23,266 969	20 3 2 2 24 29 3 274 591 1,248	2 2 1 1 11 11 6 1,778 743 3,723	84.6 71.4 75.0 75.0 68.6 95.2 40.9 55.5 73.7	10 2 1 1 15 14 3 144 309	- - - 3 2 - 39 51	9 1 - 1 - 11 - 29	1 - - 1 1 -
Actionapping Public morals Dibstruct peace officer Prisoner unlawfully at large Trespass at night Wischief Other Criminal Code offences  Other Crimes - Total  TOTAL CRIMINAL CODE (excludes traffic) Criminal Code Traffic - Total  TOTAL CRIMINAL CODE (including traffic)  Possession Trafficking Importation Peroin - Total  Possession Trafficking Importation Cocaine - Total  Possession Trafficking Importation	4 4 51 42 22 3,699 1,811 7,865 15,697 654	6 6 6 76 62 33 5,483 2,684 11,657 23,266 969	2 2 24 29 3 274 591 1,248	1 1 11 11 6 1,778 743 3,723	75.0 75.0 68.6 95.2 40.9 55.5 73.7	1 15 14 3 144 309	2 - 39 51	1 1 - 11 - 29	1 - 10
Public morals Obstruct peace officer Prisoner unlawfully at large Trespass at night Mischief Other Criminal Code offences Other Crimes - Total TOTAL CRIMINAL CODE (excludes traffic) Criminal Code Traffic - Total TOTAL CRIMINAL CODE (including traffic) Possession Trafficking Importation Heroin - Total Possession Trafficking Importation Cocaine - Total Possession Trafficking Importation Cocaine - Total Possession Trafficking Importation Cocaine - Total Possession Trafficking Importation Other Drugs - Total Possession Trafficking Importation Trafficking Importation Trafficking Importation Trafficking Importation	4 51 42 22 3,699 1,811 7,865 15,697 654	6 76 62 33 5,483 2,684 11,657 23,266 969	2 24 29 3 274 591 1,248 3,697	1 11 11 6 1,778 743 3,723	75.0 68.6 95.2 40.9 55.5 73.7	1 15 14 3 144 309	2 - 39 51	- 11 - 29	1 - 10
Obstruct peace officer Prisoner unlawfully at large Trespass at night Mischief Other Criminal Code offences  Other Crimes - Total  TOTAL CRIMINAL CODE (excludes traffic)  Criminal Code Traffic - Total  TOTAL CRIMINAL CODE (including traffic)  Possession Trafficking Importation Heroin - Total  Possession Trafficking Importation Cocaine - Total  Possession Trafficking Importation Cocaine - Total  Possession Trafficking Importation Cocaine - Total  Possession Trafficking Importation Other Drugs - Total  Possession Trafficking Importation Other Drugs - Total  Possession Trafficking Importation Other Drugs - Total  Possession Trafficking Importation	51 42 22 3,699 1,811 7,865 15,697 654	76 62 33 5,483 2,684 11,657 23,266 969	24 29 3 274 591 1,248 3,697	11 11 6 1,778 743 3,723	68.6 95.2 40.9 55.5 73.7	15 14 3 144 309	2 - 39 51	- 11 - 29	1 - 10
Trespass at night Mischief Other Criminal Code offences Other Crimes - Total  TOTAL CRIMINAL CODE (excludes traffic) Criminal Code Traffic - Total  TOTAL CRIMINAL CODE (including traffic) Possession Trafficking Importation Heroin - Total Possession Trafficking Importation Cocaine - Total Possession Trafficking Importation Other Drugs - Total Possession Trafficking Importation Other Drugs - Total Possession Trafficking Importation Other Drugs - Total Possession Trafficking Importation	22 3,699 1,811 <b>7,865</b> <b>15,697</b> <b>654</b>	33 5,483 2,684 11,657 23,266 969	3 274 591 1,248 3,697	6 1,778 743 <b>3,723</b>	40.9 55.5 73.7	3 144 309	39 51	- 29	- 10
Mischief Other Criminal Code offences  Other Crimes - Total  TOTAL CRIMINAL CODE (excludes traffic) Criminal Code Traffic - Total  TOTAL CRIMINAL CODE (including traffic)  Possession Trafficking Importation Heroin - Total Possession Trafficking Importation Cocaine - Total Possession Trafficking Importation Cocaine - Total Possession Trafficking Importation Other Drugs - Total Possession Trafficking Importation Other Drugs - Total Possession Trafficking Importation Other Drugs - Total Possession Trafficking Importation	3,699 1,811 <b>7,865</b> <b>15,697</b> <b>654</b>	5,483 2,684 11,657 23,266 969	274 591 1,248 3,697	1,778 743 <b>3,723</b>	55.5 73.7	144 309	51		
Other Criminal Code offences  Other Crimes - Total  TOTAL CRIMINAL CODE (excludes traffic)  Criminal Code Traffic - Total  TOTAL CRIMINAL CODE (including traffic)  Possession Trafficking Importation Heroin - Total  Possession Trafficking Importation Cocaine - Total  Possession Trafficking Importation Cocaine - Total  Possession Trafficking Importation Other Drugs - Total  Possession Trafficking Importation Other Drugs - Total  Possession Trafficking Importation	7,865 15,697 654	2,684 11,657 23,266 969	591 1,248 3,697	743 3,723	73.7	309	51		
TOTAL CRIMINAL CODE (excludes traffic)  Criminal Code Traffic - Total  TOTAL CRIMINAL CODE (including traffic)  Possession Trafficking Importation Heroin - Total  Possession Trafficking Importation Cocaine - Total  Possession Trafficking Importation Other Drugs - Total  Possession Trafficking Importation Other Drugs - Total  Possession Trafficking Importation Other Drugs - Total  Possession Trafficking Importation	15,697 654	23,266 969	3,697	· ·	63.2	683	121		34
Criminal Code Traffic - Total  TOTAL CRIMINAL CODE (including traffic)  Possession Trafficking Importation Heroin - Total  Possession Trafficking Importation Cocaine - Total  Possession Trafficking Importation Other Drugs - Total  Possession Trafficking Importation Other Trafficking Importation Other Trafficking Importation Other Drugs - Total  Possession Trafficking Importation	654	969		F F21				124	53
Possession Trafficking Importation Possession Trafficking Importation Heroin - Total Possession Trafficking Importation Cocaine - Total Possession Trafficking Importation Cocaine - Total Possession Trafficking Importation Other Drugs - Total Possession Trafficking Importation Other Drugs - Total Importation Trafficking Importation			404	5,521	58.7	2,444	380	643	179
Possession Trafficking Importation Heroin - Total Possession Trafficking Importation Cocaine - Total Possession Trafficking Importation Other Drugs - Total Possession Trafficking Importation Other Drugs - Total Possession Trafficking Importation	16,351			70	72.5	311	60		
Trafficking Importation Heroin - Total Possession Trafficking Importation Cocaine - Total Possession Trafficking Importation Other Drugs - Total Possession Trafficking Importation Trafficking Importation		24,235	4,101	5,591	59.3	2,755	440	643	179
Importation Heroin - Total Possession Trafficking Importation Cocaine - Total Possession Trafficking Importation Other Drugs - Total Possession Trafficking Importation Other Drugs - Total Possession Trafficking Importation	-	- 1	-	-	100.0	-	-	-	-
Heroin - Total  Possession Trafficking Importation Cocaine - Total  Possession Trafficking Importation Other Drugs - Total  Possession Trafficking Importation	1 -	1 -	1	-	100.0	1 -	-	-	-
Trafficking Importation Cocaine - Total Possession Trafficking Importation Other Drugs - Total Possession Trafficking Importation	1	1	1	-	100.0	1	-	-	-
Importation Cocaine - Total Possession Trafficking Importation Other Drugs - Total Possession Trafficking Importation	10	15	3	3	60.0	2	2	-	-
Cocaine - Total  Possession Trafficking Importation Other Drugs - Total Possession Trafficking Importation	6	9	2	2	66.7	1	1	-	-
Possession Trafficking Importation Other Drugs - Total Possession Trafficking Importation	16	24	5	5	62.5	3	3	-	-
Trafficking Importation <b>Other Drugs - Total</b> Possession Trafficking Importation	5	7	_	2	40.0	_	_	_	_
Other Drugs - Total Possession Trafficking Importation	2	3	1	-	50.0	2	-	-	-
Possession Trafficking Importation	1	1	-	-	- 27 E	-	-	-	-
Trafficking Importation	8	12	1	2	37.5	2	-	-	-
Importation	187 105	277 156	92 61	45 8	73.3 65.7	65 50	13 10	5 4	1 1
Cultivation	-	-	1	-	-	-	1	-	-
Cannabis - Total	4 <b>296</b>	6	3	-	75.0	1	1	1	-
	290	439	157	53	70.9	116	25	10	2
Controlled Drugs (Trafficking)	-	-	-	-	-	-	-	-	-
Possession Trafficking	-	-	-	-	-	-	-	-	-
Restricted Drugs - Total	-	-	-	-	-	-	-	-	-
Drugs - Total	321	476	164	60	69.8	122	28	10	2
Bankruptcy Act	1	1	-	-	-	-	-	-	-
Canada Shipping Act		1	-	-	-	-	-	-	-
Customs Act Excise Act	1	9	-	2	28.6	-	-	-	-
Immigration Act		10			- · <del>-</del>	-	<del>-</del>	-	-
Other	1 6 7 -	-	-	-	<u>.</u>		2	-	-
Other Federal Statutes - Total	1 6	10 - 159	- 17	- 24	38.3	11	3		
ALL INCIDENTS - TOTAL	1 6 7 -	-	17 17	-	38.3 35.2	11 11	3	-	

- Sources: Uniform Crime Reporting Survey, Canadian Centre for Justice Statistics.

  Statistics Canada, Census and Demographic Division, Population Estimates Section.

  To produce the \*actual number\* of incidents, unfounded incidents are subtracted from the number of reported incidents.
- In produce the "actual number" of incidents, unfounded incidents are subtracted from the number of reported incidents.
   Rates are calculated on the basis of 100,000 population. The population estimates come from the Annual Demographic Statistics, 1998 report, produced by Statistics Canada, Demography Division. Population as of July 1, updated postcensal estimates for 1998. Due to rounding, figures may not add exactly to totals.
   "Clearance rate" is the number of incidents cleared by charge and cleared otherwise in the reporting period, divided by the actual number of incidents in the reporting period. Since a criminal incident may be solved several months or years after it was first reported to the UCR Survey, it is possible for the number of incidents cleared to be greater than the total number of actual incidents. In these cases, the clearance rate will be greater than 100%.
   The "persons charged" category includes the number of people charged or recommended for charges by police according to the most serious offence. Please refer to section 6.28 of this report for more detail. Please note that all persons charged with traffic offences are grouped under "adults charged" as information on age for this offence is not available.

Table 3.4 Criminal Code Traffic Incidents, Canada and the Provinces/Territories, 1998

Actual	Rate <sup>2</sup>		Offences Cleared		Persons	Charged <sup>3</sup>
Number		By Charge	Otherwise	Clearance Rate	Male	Female
143		122	17	97.2	89	14
						110 7,365
5,281	17	5,119	75	98.4	3,298	461
160	1	150	4	96.3	84	15
87,385	288	77,965	4,109	93.9	62,622	7,965
153 546	1	143	19 21	105.9	113	40 40
						232
39,085	129	2,753	1,489	10.9	1,809	306
7,574	25	7,329	96	98.0	5,414	352
140,536	464	93,630	6,075	70.9	73,209	8,903
,	1	4	1	02.2	2	
						-
1,253	230	947	52	79.7	818	55
95	17	84	2	90.5	57	2
						- 57
						-
						1
100	18	12	9	21.0	10	1
79	15	73	1	93.7	58	-
1,608	295	1,170	74	77.4	985	59
1	1	-	=	-	-	-
					202	- 25
			-			6
-	-	-	-	-	-	-
500	367	439	23	92.4	366	31
1	1	1	2	300.0	1	-
-	- 10	- 10	-	- 07 E	- 1E	- 1
		9				3
67	49	62	1	94.0	35	4
609	447	530	32	92.3	420	39
2		4	-	200.0	2	
						188
						32
24	3	22	-	91.7	14	3
2,892	309	2,413	138	88.2	2,061	223
5	1	8	-	160.0	4	-
						-
121	13	101	11	92.6	74	4
104	11	3/	11	133	23	1
104 170	11 18	34 154	11 1	43.3 91.2	23 113	1 6
	143 1,067 80,734 5,281 160 87,385 153 546 5,793 39,085 7,574 140,536  6 13 1,253 95 7 1,374 4 3 48 100 79 1,608  1 2 405 92 - 500 1 - 24 17 67 609	143 1,067 4 80,734 266 5,281 17 160 1  87,385 288  153 1 546 2 5,793 19 39,085 129 7,574 25  140,536 464  6 1 13 2 1,253 230 95 17 7 1  1,374 252  4 1 3 1 48 9 100 18 79 15  1,608 295  1,608 295  1,608 295  1 1 1 2 1 405 297 92 67 500 367  1 1 2 1 405 297 92 67 500 367  1 1 2 1 405 297 92 67 500 367  1 1 2 1 405 49 609 447	Number         By Charge           143          122           1,067         4         1,011           80,734         266         71,563           5,281         17         5,119           160         1         150           87,385         288         77,965           153         1         143           546         2         536           5,793         19         4,904           39,085         129         2,753           7,574         25         7,329           140,536         464         93,630           6         1         4           13         2         4           13         2         9           1,253         230         947           95         17         84           7         1         5           1,374         252         1,049           4         1         1         1           3         1         3         1           48         9         32           1000         18         12           79	Number         By Charge         Otherwise           143          122         17           1,067         4         1,011         46           80,734         266         71,563         3,967           5,281         17         5,119         75           160         1         150         4           87,385         288         77,965         4,109           153         1         143         19           546         2         536         21           5,793         19         4,904         341           39,085         129         2,753         1,489           7,574         25         7,329         96           140,536         464         93,630         6,075           6         1         4         1           13         2         9         -           1,253         230         947         52           95         17         84         2           7         1         1         3         3           4         1         1         3         -           48         9         32	Number   By Charge   Otherwise   Clearance   Rate	Number   By Charge   Otherwise   Clearance Rate   Male

Table 3.4 Criminal Code Traffic Incidents, Canada and the Provinces/Territories, 1998 - Continued

	Actual	Rate <sup>2</sup>		Offences Cleared		Persons (	Charged <sup>3</sup>
	Number		By Charge	Otherwise	Clearance Rate	Male	Femal
New Brunswick							
Impaired driving - causing death	21	3	6	4	47.6	5	
Impaired driving - causing bodily harm	21	3	16	1	81.0	13	2
Impaired operation or over 80 mg.	2,768	368	2,144	190	84.3	1,767	167
Fail/refuse to provide breath sample Fail/refuse to provide blood sample	361 26	48 3	345 21	12 1	98.9 84.6	293 15	29
Impaired Driving <sup>1</sup> - TOTAL	3,197	425	2,532	208	85.7	2,093	200
Dangerous operation - causing death Dangerous operation - causing bodily harm	12 2	2	6	5	91.7 150.0	3 2	1
Dangerous operation  Dangerous operation	86	11	49	9	67.4	42	
Fail to stop or remain	113	15	21	9	26.5	15	2
Driving while prohibited	123	16	124	8	107.3	97	ě
CRIMINAL CODE TRAFFIC - TOTAL	3,533	469	2,735	239	84.2	2,252	209
Quebec							
Impaired driving - causing death	28		28	5	117.9	25	1
Impaired driving - causing bodily harm	382	5	338	33	97.1	292	34
Impaired operation or over 80 mg. Fail/refuse to provide breath sample	18,972 665	259 9	17,329 651	1,027 22	96.8 101.2	14,800 501	1,594
Fail/refuse to provide bload sample	25		19	2	84.0	15	77 2
Impaired Driving <sup>1</sup> - TOTAL	20,072	274	18,365	1,089	96.9	15,633	1,708
Dangerous operation - causing death	24		20	5	104.2	18	-
Dangerous operation - causing bodily harm	86 640	1 9	72 414	12 88	97.7 78.4	53 220	4 15
Dangerous operation Fail to stop or remain	12,202	166	343	822	9.5	212	46
Driving while prohibited	789	11	782	41	104.3	554	16
CRIMINAL CODE TRAFFIC - TOTAL	33,813	461	19,996	2,057	65.2	16,690	1,789
Ontario							
Impaired driving - causing death	21		19	-	90.5	11	3
Impaired driving - causing bodily harm	189	2	185	1	98.4	160	13
Impaired operation or over 80 mg.	19,814	174	19,141	552	99.4	16,551	1,916
Fail/refuse to provide breath sample Fail/refuse to provide blood sample	1,602 11	14 	1,584 11	14 -	99.8 100.0	1,290 6	170 3
Impaired Driving <sup>1</sup> - TOTAL	21,637	190	20,940	567	99.4	18,018	2,105
Dangerous operation - causing death	28		26	1	96.4	25	2
Dangerous operation - causing bodily harm	187	2	182	-	97.3	132	13
Dangerous operation	2,461	22	2,297	70	96.2	1,496	127 139
Fail to stop or remain Driving while prohibited	22,311 2,683	196 24	1,376 2,652	264 11	7.4 99.3	889 2,302	122
CRIMINAL CODE TRAFFIC - TOTAL	49,307	432	27,473	913	57.6	22,862	2,508
Manitoba							
Impaired driving - causing death	9	1	8	-	88.9	5	3
Impaired driving - causing bodily harm	69	6	63	1	92.8	48	9
Impaired operation or over 80 mg. Fail/refuse to provide breath sample	4,233 348	372 31	3,094 339	186 2	77.5 98.0	2,626 255	413
Fail/refuse to provide blood sample	12	1	11	-	98.0 91.7	255 7	50 1
Impaired Driving <sup>1</sup> - TOTAL	4,671	410	3,515	189	79.3	2,941	476
impaired briving - TOTAL		1	5	-	62.5	4	
Dangerous operation - causing death	8			_	04.	_	-
Dangerous operation - causing death Dangerous operation - causing bodily harm	18	2	14	3	94.4 75.4	8 52	
Dangerous operation - causing death Dangerous operation - causing bodily harm Dangerous operation	18 134	2 12	14 89	12	75.4	53	
Dangerous operation - causing death Dangerous operation - causing bodily harm	18	2	14				2 12 - 13

Table 3.4 Criminal Code Traffic Incidents, Canada and the Provinces/Territories, 1998 - Continued

	Actual	Rate <sup>2</sup>		Offences Cleared		Persons (	Charged <sup>3</sup>
	Number		By Charge	Otherwise	Clearance Rate	Male	Female
Saskatchewan Impaired driving - causing death Impaired driving - causing bodily harm Impaired operation or over 80 mg. Fail/refuse to provide breath sample Fail/refuse to provide blood sample	15 111 9,023 338 8	1 11 881 33 1	10 97 7,327 311 10	4 3 297 3	93.3 90.1 84.5 92.9 125.0	8 66 4,254 144 3	1 15 821 19 2
Impaired Driving <sup>1</sup> - TOTAL	9,495	927	7,755	307	84.9	4,475	858
Dangerous operation - causing death Dangerous operation - causing bodily Dangerous operation Fail to stop or remain Driving while prohibited	9 38 470 1,918 1,086	1 4 46 187 106	6 35 329 258 1,021	43 62 5	66.7 92.1 79.1 16.7 94.5	3 28 171 139 567	1 4 9 34 72
CRIMINAL CODE TRAFFIC - TOTAL	13,016	1,271	9,404	417	75.5	5,383	978
Alberta Impaired driving - causing death Impaired driving - causing bodily harm Impaired operation or over 80 mg. Fail/refuse to provide breath sample Fail/refuse to provide blood sample	19 146 11,797 562 17	1 5 405 19 1	15 157 10,940 552 19	1 1 364 6	84.2 108.2 95.8 99.3 111.8	11 85 8,325 211 11	1 16 1,105 40 2
Impaired Driving <sup>1</sup> - TOTAL	12,541	430	11,683	372	96.1	8,643	1,164
Dangerous operation - causing death Dangerous operation - causing bodily Dangerous operation Fail to stop or remain Driving while prohibited	29 131 1,090 313 1,217	1 4 37 11 42	31 136 1,018 240 1,194	1 2 35 9 4	110.3 105.3 96.6 79.6 98.4	24 52 496 112 739	1 9 41 23 55
CRIMINAL CODE TRAFFIC - TOTAL	15,321	526	14,302	423	96.1	10,066	1,293
British Columbia Impaired driving - causing death Impaired driving - causing bodily harm Impaired operation or over 80 mg. Fail/refuse to provide breath sample Fail/refuse to provide blood sample	20 99 9,110 784 28	 2 227 20 1	28 110 7,686 746 30	1 4 1,056 12	145.0 115.2 96.0 96.7 107.1	19 78 6,759 124 8	4 18 981 29 -
Impaired Driving <sup>1</sup> - TOTAL	10,041	250	8,600	1,073	96.3	6,988	1,032
Dangerous operation - causing death Dangerous operation - causing bodily Dangerous operation Fail to stop or remain Driving while prohibited	33 68 706 1,945 1,068	1 2 18 49 27	39 78 553 433 1,033	2 3 61 295 22	124.2 119.1 87.0 37.4 98.8	30 49 323 388 768	3 7 22 57 58
CRIMINAL CODE TRAFFIC - TOTAL	13,861	346	10,736	1,456	88.0	8,546	1,179
Yukon Impaired driving - causing death Impaired driving - causing bodily harm Impaired operation or over 80 mg. Fail/refuse to provide breath sample Fail/refuse to provide blood sample	- 4 323 25 1	- 13 1,021 79 3	6 268 23 1	- - 22 -	- 150.0 89.8 92.0 100.0	- 4 208 13 -	- 1 45 4 1
Impaired Driving <sup>1</sup> - TOTAL	353	1,115	298	22	90.7	225	51
Dangerous operation - causing death Dangerous operation - causing bodily Dangerous operation Fail to stop or remain Driving while prohibited	1 3 6 13	3 9 19 41	1 1 1 -	- - 2 -	- 100.0 100.0 - 76.9	- - 1 - 8	- 1 - -
CRIMINAL CODE TRAFFIC - TOTAL	376	1,188	310	24	88.8	234	52

Table 3.4 Criminal Code Traffic Incidents, Canada and the Provinces/Territories, 1998 - Concluded

	Actual	Rate <sup>2</sup>		Offences Cleared		Persons (	Charged <sup>3</sup>
	Number	Number	By Charge	Otherwise	Clearance Rate	Male	Female
Northwest Territories (including Nunavut)							
Impaired driving - causing death	1	1	-	1	100.0	-	_
Impaired driving - causing bodily harm	11	16	9	2	100.0	6	2
Impaired operation or over 80 mg.	586	869	352	62	70.6	276	55
Fail/refuse to provide breath sample	13	19	14	-	107.7	6	3
Fail/refuse to provide blood sample	1	1	1	-	100.0	1	-
Impaired Driving <sup>1</sup> - TOTAL	612	907	376	65	72.1	289	60
Dangerous operation - causing death	-	_	_	_	-	_	_
Dangerous operation - causing bodily	1	1	-	-	-	-	-
Dangerous operation	10	15	2	3	50.0	2	-
Fail to stop or remain	11	16	6	2	72.7	5	-
Driving while prohibited	20	30	20	-	100.0	15	-
CRIMINAL CODE TRAFFIC - TOTAL	654	969	404	70	72.5	311	60

Source: Uniform Crime Reporting Survey, Canadian Centre for Justice Statistics.

Includes motor vehicles, boats, vessels or aircraft.

Rates are calculated on the basis of 100,000 population. The population estimates come from the Annual Demographic Statistics, 1998 report, produced by Statistics Canada, Demography Division. Population as of July 1st: updated postcensal estimates for 1998.

The "persons charged" category includes the number of people charged or recommended for charges by police according to the most serious offence. Please refer to section 6.28 of this report for more detail. Please note that all persons charged with traffic offences are grouped under "adults charged" as information on age for this offence is not available.

Table 3.5 Census Population Estimates (in thousands), Canada and the Provinces/Territories, 1988 to 1998

		Nfld.	P.E.I.	N.S.	N.B.	Que.	Ont.	Man.	Sask.	Alta.	B.C.		N.W.T. Including Nunavut)	Canada
1988	Total	575.0	129.3	897.4	730.4	6,839.6	9,843.8	1,102.1	1,028.1	2,454.7	3,115.7	26.6	55.7	26,798.3
1700	Adult (18+)	401.5	93.6	668.4	535.9	5,200.5	7,440.6	811.2	734.4	1,772.2	2,364.7	18.9	34.9	20,076.9
	Youth (12-17)	67.4	12.2	81.8	71.4	546.0	814.1	98.0	93.2	210.2	245.4	2.3	6.0	2,247.9
1989	Total	576.4	130.1	903.9	735.2	6,929.5	10,109.8	1,103.5	1,019.3	2,495.8	3,198.5	27.1	57.0	27,286.2
	Adult (18+)	407.3	94.4	676.7	542.8	5,282.9	7,666.8	813.4	729.0	1,804.0	2,433.0	19.4	35.9	20,505.3
	Youth (12-17)	65.8	12.2	79.9	70.6	551.7	810.6	96.5	92.4	210.4	245.8	2.2	6.0	2,244.0
1990	Total	578.1	130.5	909.7	740.1	7,004.4	10,299.6	1,105.6	1,007.1	2,547.6	3,291.4	27.8	58.9	27,700.9
	Adult (18+)	412.9	94.9	683.1	549.2	5,341.3	7,814.7	814.8	720.4	1,840.8	2,504.3	19.8	37.2	20,833.4
	Youth (12-17)	63.7	12.0	78.2	69.1	561.2	810.7	95.8	91.8	214.4	251.0	2.2	5.9	2,256.1
1991	Total	579.5	130.3	915.1	745.5	7,064.7	10,427.6	1,109.6	1,002.7	2,592.6	3,373.4	28.9	60.9	28,030.9
	Adult (18+)	418.7	95.0	689.3	556.3	5,385.3	7,913.1	818.1	717.9	1,873.1	2,567.8	20.7	38.4	21,093.5
	Youth (12-17)	61.5	12.0	77.0	67.7	571.9	811.5	95.4	92.0	219.2	257.4	2.3	6.1	2,273.9
1992	Total	580.2	130.9	919.4	748.5	7,112.8	10,570.5	1,113.1	1,004.0	2,634.4	3,470.3	30.2	62.4	28,376.5
	Adult (18+)	423.2	95.7	694.4	561.3	5,419.0	8,010.2	821.2	720.0	1,903.4	2,641.5	21.6	39.1	21,350.7
	Youth (12-17)	59.8	11.9	76.4	66.7	583.9	820.0	94.7	92.7	224.6	265.6	2.5	6.3	2,305.1
1993	Total	580.2	132.3	923.7	749.5	7,165.2	10,690.4	1,118.4	1,006.9	2,670.7	3,571.5	30.6	63.5	28,703.1
	Adult (18+)	427.2	97.0	699.9	565.0	5,465.8	8,099.7	826.2	723.5	1,933.4	2,721.4	22.0	39.9	21,621.0
	Youth (12-17)	58.4	11.9	75.7	65.4	590.1	827.5	94.3	93.9	229.9	274.8	2.5	6.5	2,330.9
1994	Total	574.8	133.7	926.3	750.9	7,207.3	10,827.5	1,123.9	1,009.7	2,704.9	3,681.8	30.0	65.2	29,036.0
	Adult (18+)	427.0	98.3	704.1	568.8	5,508.3	8,204.2	831.0	726.9	1,964.8	2,810.1	21.6	41.0	21,906.2
	Youth (12-17)	56.6	12.0	75.0	64.4	592.3	839.3	94.4	95.1	234.7	286.3	2.5	6.7	2,359.1
1995	Total	568.0	134.8	927.7	751.8	7,241.4	10,964.9	1,129.8	1,014.2	2,739.9	3,784.0	30.9	66.6	29,353.9
	Adult (18+)	425.3	99.5	706.8	572.1	5,549.8	8,310.4	835.7	732.6	1,997.1	2,894.8	22.2	42.0	22,188.2
	Youth (12-17)	55.0	12.0	75.1	63.6	588.2	854.8	95.1	95.9	240.4	296.5	2.7	6.8	2,386.3
1996	Total	560.6	136.2	931.2	753.0	7,274.0	11,100.9	1,134.3	1,019.5	2,780.6	3,882.0	31.9	67.6	29,671.9
	Adult (18+)	423.3	100.8	711.1	575.6	5,588.7	8,410.7	840.0	738.7	2,034.4	2,977.2	23.1	42.7	22,466.3
	Youth (12-17)	53.4	12.1	75.5	63.3	583.5	872.4	96.0	96.7	246.8	308.0	2.9	7.0	2,417.6
1997	Total	554.4	136.8	934.8	754.0	7,307.6	11,260.4	1,136.8	1,022.2	2,837.8	3,959.3	32.2	67.8	30,004.0
	Adult (18+)	422.4	101.8	716.5	579.1	5,636.3	8,543.0	843.1	743.9	2,084.5	3,044.2	23.4	42.9	22,781.1
	Youth (12-17)	51.7	12.1	75.6	62.8	575.1	890.7	96.7	96.6	253.6	314.9	3.0	7.0	2,439.8
1998	Total	544.4	136.4	934.6	753.0	7,333.3	11,411.5	1,138.9	1,024.4	2,914.9	4,009.9	31.7	67.5	30,300.4
	Adult (18+)	418.5	101.9	719.2	581.6	5,685.4	8,675.2	846.1	748.9	2,151.2	3,092.5	23.1	42.7	23,086.4
	Youth (12-17)	49.6	12.1	75.4	61.8	562.9	906.5	97.3	96.6	261.0	318.7	3.0	7.0	2,451.9

Source: Report entitled Annual Demographic Statistics, 1998, Statistics Canada, Demography Division. Populations as of July 1st: revised intercensal estimates from 1988 to 1990, final intercensal estimates for 1991 to 1995, final postcensal estimate, for 1996, updated postcensal estimates for 1997 and 1998.

# **Chapter 4**

## Incident-based Crime Statistics, 1998 – Sample (46% coverage)

The following tables describe characteristics of the criminal incident, accused persons and victims, based on data collected from 169 police departments in six provinces through the Revised UCR Survey. These data represent 46% of the national volume of crime in Canada. The reader is cautioned that these data are not representative of Canada, nor any particular region in Canada.

Table 4.1 Police Forces Reporting to the UCR2 Survey, 1998

Location	UCR2 Commencement	Location	UCR2 Commencement
New Brunswick		Ontario	
B.N.P.P	January 1993	Brantford	January 1996
		Fergus	January 1996
Caraquet	March 1994	Guelph	January 1996
Dalhousie	September 1995	Kingston	July 1990
Edmundston	January 1993	London	January 1995
Fredericton	September 1988	Ottawa-Carleton Regional	
Miramichi	January 1995	(Nepean portion)	January 1990
Moncton	April 1994	Niagara Regional	January 1988
Rothesay	January 1995	Peel Regional	September 1994
Sackville	January 1993	Stratford	January 1995
Shédiac	June 1992	Toronto	January 1992
St.Stephen-Miltown	May 1990	Waterloo, Ont.	January 1995
Woodstock	January 1996	Windsor, Ont.	January 1992
		York Regional	January 1992
Quebec			
Sûreté du Québec	January 1989	Saskatchewan	
Montreal	January 1992	Moose Jaw	January 1997
Laval	January 1990	Prince Albert	January 1993
Québec City	January 1994	Saskatoon	January 1992
Longueuil	March 1993		
Gatineau	January 1996	Alberta	
Sherbrooke	March 1992	Calgary	December 1994
Almost all other Quebec		Coaldale	January 1993
municipal police services		Edmonton	January 1995
also report to the UCR2 Survey (99%)	Various		
		B.C.	
		Vancouver	January 1992

Note: Full year data may not be available for each force listed.

Table 4.2 Total Criminal Incidents (Actual), Victims and Accused Records, All UCR2 Respondents, 1998

	Incidents	Victims	Accused 7
Homicide <sup>1</sup>	255	271	203
Criminal Negligence/Other Violations Causing Death	38	40	38
Attempt/Conspire Murder	397	482	363
Sexual Assault-Total	8,374	8,946	4,532
Aggravated Sexual Assault	88	95	<b>4,332</b> 67
Sexual Assault with Weapon	218	233	96
Sexual Assault	8,068	8,618	4,369
Non-Sexual Assault -Total	84,246	93,393	66,178
Aggravated Assault	1,215	1,337	1,073
Assault with Weapon/Causing Bodily Harm	16,850	18,483	13,734
Assault	62,202	68,201	47,264
Discharge Firearm with Intent	74	77	40
Assault Peace Officer	2,785	3,685	2,987
Other Assaults <sup>2</sup>	1,120	1,610	1,080
Assault -Total	92,620	102,339	70,710
Other Sexual Offences <sup>3</sup>	1,212	1,440	70,710
Kidnapping/Hostage Taking	1,237	1,423	1,108
Abduction	216	256	96
Robbery	19,572	17,431	8,056
Extortion	671	621	591
		5,688	3,715
Criminal Harassment Other <sup>4</sup>	5,376 10,060	11,595	6,902
Total Violations Against the Person	131,654	141,586	92,491
Arson	6,379		1,266
Break & Enter	182,942		32,643
Motor Vehicle Theft	90,375		10,426
Theft over \$5,000	14,310		2,085
Theft \$5,000 and Under	353,976		71,767
Have Stolen Goods	11,994		14,768
Fraud	41,326		23,591
Mischief	125,543		18,802
Total Violations Against Property	826,845		175,348
Prostitution	3,997		4,574
Disturb the Peace	2,185		2,061
Public Morals	3,377		1,387
Firearms, Offensive Weapons	4,043		3,734
Threatening/Harassing Phone Calls	11,925		3,071
Offences against the Administration of Law <sup>5</sup>	59,950		55,778
Other <sup>6</sup>	32,621	7,583	13,553
Other Criminal Code Violations - Total	118,098	7,583	84,158
Total Criminal Code (excluding traffic	1,076,597	149,169	351,997
Impaired Operation	32,366	681	31,347
Other CC Traffic Violations	22,008	1,168	6,314
Criminal Code Traffic - Total	54,374	1,849	37,661
Total Criminal Code (including traffic)	1,130,971	151,018	389,658
Drug Violations - Total	24,548		25,652
Other Federal Statutes - Total	3,033		3,044
TOTAL FEDERAL STATUTES	1,158,552	151,018	418,354

Incident-based UCR, Policing Services Program, Canadian Centre for Justice Statistics.

te: Data are a non-representative sample of 169 police departments, representing 46% of the national volume of crime.
Homicide characteristics reported to the UCR may not match those on the Homicide base. For detailed analysis of homicides in Canada, refer to the Homicide Survey.

Other assault includes unlawfully causing bodily harm, criminal negligence causing bodily harm, trap to cause harm, interfering with transportation, etc.

Other sexual offences includes sexual interference, sexual touching, sexual exploitation, incest, etc.

Other violations against the person include treason, abandon child, accessory to murder after the fact, counsel to commit suicide, conceal body of child, and uttering threats.

Offences against the administration of law and justice include offences such as escape custody, prison breach, fail to comply or appear, fail to attend court, breach of probation, obstruct justice, etc.

Other Criminal Code offences include counterfeiting, trespass at night, offences vs. public order, gaming and betting, invasion of privacy, offences vs. person and reputation (including uttering threats), offences vs. rights of property, willful and forbidden acts vs. property, fraudulent transactions re. contracts/trade, offences vs. currency, attempts, conspiracies, accessories, and production/distribution of

child pornography. Victims may be present where the offence is uttering threats.

Refers to any person who has been identified by police as being involved in a criminal incident and against whom information could be laid as a result of sufficient evidence/information. Includes persons charged and persons not charged for a variety of reasons. Please refer to Section 6.32 of this report for further detail.

Table 4.3 Violent Incidents by Type of Weapon Present\*, 1998

	Total			Weapon Prese	nt*		Threat	Physical	No
		Firearm	Knife	Blunt Instrument	Other Weapon <sup>2</sup>	Total		Force	Weapon Used <sup>3</sup>
					percent	age			
Homicide <sup>1</sup>	255	32.2	31.4	7.5	12.5	83.5	_	16.5	
Criminal Negligence/Other Violations Causing Death	38	5.3	-	-	94.7	100.0	_	_	-
Attempt/Conspire Murder	397	30.5	34.5	4.3	11.3	80.6	0.5	11.6	7.3
Sexual Assault - Total	8,374	0.5	1.8	0.4	22.8	25.5	1.3	73.1	
Aggravated Sexual Assault	88	2.3	4.5	4.5	9.1	20.5	-	79.5	-
Sexual Assault with Weapon	218	8.3	50.5	4.6	14.7	78.0	0.9	21.1	
Sexual Assault	8,068	0.2	0.5	0.2	23.2	24.2	1.4	74.5	-
Non-Sexual Assault - Total	84,246	1.0	4.9	7.0	18.1	31.0	1.7	67.3	-
Aggravated Assault	1,215	4.2	29.4	12.7	16.2	62.5	_	37.5	
Assault with Weapon/Causing Bodily Harm	16,850	3.5	19.9	23.9	22.4	69.8	0.5	29.8	-
Assault	62,202	0.2	0.6	2.6	17.1	20.6	2.0	77.4	-
Discharge Firearm with Intent	. 74	97.3	-	_	2.7	100.0	_	-	
Assault Peace Officer	2,785	0.5	0.9	1.6	11.3	14.4	1.3	84.4	-
Other Assaults	1,120	1.1	0.7	2.0	28.5	32.2	3.8	63.9	-
Assault - Total	92,620	1.0	4.6	6.4	18.5	30.5	1.7	67.8	-
Other Sexual Offences	1,212	_	-	-	15.7	15.7	1.0	70.3	13.0
Kidnapping/Hostage Taking	1,237	13.7	15.0	3.6	14.6	46.9	3.6	49.5	-
Abduction	216	0.9	1.4	-	39.4	41.7	0.5	34.7	23.1
Robbery	19,572	20.5	19.9	4.2	20.1	64.7	5.0	30.3	-
Extortion	671	5.2	1.2	2.7	14.3	23.4	48.9	26.5	1.2
Criminal Harassment	5,376	0.3	0.4	0.2	30.1	31.0	43.2	11.7	14.1
Other	10,060	1.1	1.8	0.5	9.6	12.9	72.9	9.9	4.2
Total Violations Against the Person	131,654	4.2	6.7	5.2	18.5	34.6	9.6	54.8	1.1

Incident-based UCR, Policing Services Program, Canadian Centre for Justice Statistics.

Table 4.4 Violent Incidents Involving Firearms by Type of Firearm Present\*, 1998

	Total	Handgun	Fully Automatic	Sawed-off Rifle	Rifle/ Shotgun	Other Firearm
				percentage		
Homicide <sup>1</sup>	82	58.5	12.2	8.5	19.5	1.2
Criminal Negligence/Other Violations Causing Death	2					
Attempt/Conspire Murder	121	69.4	2.5	5.8	19.8	2.5
Sexual Assault -Total	40	70.0	7.5	2.5	10.0	10.0
Aggravated Sexual Assault	2			==	==	
Sexual Assault with Weapon	18	72.2	5.6	-	11.1	11.1
Sexual Assault	20	70.0	5.0	5.0	10.0	10.0
Non-Sexual Assault - Total	873	48.3	5.7	4.7	17.2	24.1
Aggravated Assault	51	82.4	3.9	3.9	2.0	7.8
Assault with Weapon/Causing Bodily Harm	593	50.8	2.7	4.7	14.5	27.3
Assault	131	38.2	17.6	5.3	21.4	17.6
Discharge Firearm with Intent	72	27.8	8.3	5.6	37.5	20.8
Assault Peace Officer	14	42.9	14.3	-	28.6	14.3
Other Assaults	12	25.0	8.3	-	33.3	33.3
Assault - Total	913	49.3	5.8	4.6	16.9	23.4
Other Sexual Offences	0					
Kidnapping/Hostage Taking	169	74.6	1.8	11.2	8.3	4.1
Abduction	2					
Robbery	4,018	82.5	2.6	6.6	4.7	3.7
Extortion	35	85.7	-	-	8.6	5.7
Criminal Harassment	15	20.0	33.3	13.3	20.0	13.3
Other	114	42.1	10.5	9.6	24.6	13.2
Total Violations Against the Person	5,471	75.1	3.5	6.5	7.9	7.1

Incident-based UCR, Policing Services Program, Canadian Centre for Justice Statistics. Source:

Note: Data are a non-representative sample of 169 police departments, representing 46% of the national volume of crime.

\* Where there is more than one weapon present in an incident, the most serious weapon is captured.

1 Homicide characteristics reported to UCR may not match those on the Homicide data base. For detailed analysis of homicides refer to the Homicide Survey.

Other weapons include weapons such as poison or motor vehicles and where a weapon was used but its type was unknown. No weapon, threat or physical force.

Note: Data are a non-representative sample of 169 police departments, representing 46% of the national volume of crime.

\* Where there is more than one weapon present in an incident, the most serious weapon is captured.

1 Homicide characteristics reported to UCR may not match those on the Homicide data base. For detailed analysis on homicides refer to the Homicide Survey.

Other firearms include all firearm-like weapons (e.g. starter pistols, flare gun, pellet gun) as well as unknown types of fireams.

Table 4.5 Total Victims of Violent Incidents by Weapon Used and Level of Injury, 1998

	Tota	al			Weapon Used	I		Physical	No
			Firearm	Knife	Blunt Instrument	Other Weapon <sup>2</sup>	Total	Force	Weapon Used
					perc	entage			
No Injury	70,865	50.1	55.4	40.3	13.2	35.8	34.8	27.3	91.8
Minor	54,859	38.7	19.7	33.2	58.3	42.6	42.0	63.0	4.7
Major	5,973	4.2	12.0	19.9	23.6	5.1	9.6	4.0	0.1
Death	311	0.2	4.1	1.8	0.4	0.3	0.7	0.1	-
Unknown Injury <sup>1</sup>	9,578	6.8	8.8	4.8	4.4	16.2	12.9	5.5	3.4
Total Victims	141,586	100.0	100.0	100.0	100.0	100.0	100.0	100.0	100.0

Source: Incident-based UCR, Policing Services Program, Canadian Centre for Justice Statistics.

Note: Data are a non-representative sample of 169 police departments, representing 46% of the national volume of crime.

Unknown is scored where level of physical injury could not be determined even though weapon/physical force was used.

Table 4.6 Total Robbery Incidents by Target Place and Type of Weapon Present<sup>1</sup>, 1998

Target	Total			Weapon			Threat	Physical
	Robberies <sup>*</sup>	Firearm	Knife	Blunt Instrument	Other Weapon <sup>5</sup>	Total Weapons		Force
	percentage							
Person	15,404	18.9	19.4	4.5	16.9	59.8	3.3	36.9
Residence	666	21.5	16.8	5.6	20.0	63.8	2.9	33.3
Armoured Vehicle	8							
Bank/Financial Institution	1,284	48.9	3.3	1.4	27.6	81.2	11.0	7.8
Convenience Store	1,933	28.9	35.1	5.5	18.7	88.1	3.2	8.7
Gas Station	984	33.9	28.0	4.3	22.1	88.3	3.5	8.2
Other Commercial <sup>2</sup>	4,024	34.5	23.9	3.6	20.9	82.9	5.0	12.0
Other <sup>3</sup>	6,096	10.5	15.2	4.7	28.1	58.6	5.6	35.8
Unknown <sup>4</sup>	137	16.8	26.3	4.4	23.4	70.8	5.8	23.4

Incident-based UCR, Policing Services Program, Canadian Centre for Justice Statistics

Other weapons include weapons such as poison or motor vehicles and where a weapon was used but its type was unknown.

Note: Data are a non-representative sample of 169 police departments, representing 46% of the national volume of crime.

\* The total reported is greater when added than total robbery incidents since a target may be both a person and a place simultaneously.

\* Weapon present\* captures the most serious weapon present during the commission of a criminal incident.

Other Commercial includes establishments such as stores, restaurants.

Other category includes non-commercial enterprises, transport and storage facilities, car dealerships, motor vehicles.

Unknown is scored when the actual place where the robbery occurred cannot be determined.

Other weapons include weapons such as poison or motor vehicles and where a weapon was used but its type was unknown.

Table 4.7 Location of Selected Criminal Violations, 1998

	Total	Resi- dence	Hotel Motel	Com- mercial <sup>1</sup>	Parking Lot	School	Public Insti- tution <sup>2</sup>	Public Trans- port <sup>3</sup>	Street, Road, Highway	Open Area <sup>4</sup>	Unknown
						perc	entage				
Violation Against the Person											
Homicide	255	50.6	0.8	12.2	5.9	-	2.0	-	15.3	7.8	5.5
Sexual Assault (1,2,3)	8,374	58.9	2.4	9.1	2.5	3.2	2.9	1.3	8.2	5.7	5.7
Assault (1,2,3)	80,267	47.2	1.3	15.7	4.7	5.0	3.1	1.2	14.2	2.7	4.8
Kidnapping/Hostage Taking	1,237	54.1	1.8	13.3	5.2	1.8	1.3	0.5	11.6	1.7	8.9
Abduction	216	58.8	0.5	4.6	2.8	4.6	4.2	1.4	15.3	2.3	5.6
Robbery	19,572	5.4	0.8	41.7	5.0	1.9	0.8	1.6	25.4	4.1	13.2
Criminal Harassment	5,376	69.3	0.5	10.0	1.5	3.1	2.4	0.5	7.8	0.5	4.5
Violation Against Property											
Arson	6,379	32.5	0.8	19.4	10.1	5.5	3.1	0.6	11.0	11.7	5.2
Break & Enter	182,942	63.7	0.7	17.3	-	1.5	1.8	-	-	0.2	14.7
Motor Vehicle Theft	90,375	17.8	0.5	10.1	43.7	0.2	0.4	0.2	13.6	0.5	13.0
Theft over \$5,000	14,310	22.4	1.2	27.9	25.2	0.9	2.3	0.7	9.6	2.0	7.7
Theft \$5,000 and Under	353,976	21.8	0.8	28.4	21.3	2.5	2.3	0.5	11.9	1.9	8.6
Mischief	125,543	27.1	0.5	13.4	28.6	3.0	2.4	0.7	15.1	1.8	7.2

Table 4.8 Selected Violations Against Property by Item Stolen\*, 1998

	Total	Motor Vehicle	Other Vehicle <sup>2</sup>	Fire- arms	Furniture, Silver- ware China, Art	Jewel- lery	TV, Stereo, VCR	Equip- ment <sup>3</sup>	Alcohol, Ciga- rettes, Food	Clothing, Furs, Personal Acces- sories	Cash, Credit Cards, Securities	Other <sup>4</sup>	Unknown
							p∈	ercentage					
Robbery	19,572	1.1	1.8	0.1	-	4.0	2.4	0.4	2.9	8.8	50.2	5.4	23.0
Break and Enter	182,942	0.1	3.9	0.6	1.4	8.0	18.7	7.7	2.7	3.5	9.0	16.8	27.7
Theft <sup>1</sup>	458,661	20.0	8.0	0.1	0.9	1.3	10.7	3.2	3.6	11.5	7.3	25.8	7.7
TOTAL	661,175	13.9	6.7	0.2	1.0	3.3	12.7	4.3	3.3	9.2	9.0	22.7	13.6

Source: Incident-based UCR, Policing Services Program, Canadian Centre for Justice Statistics.

Note: Data are a non-representative sample of 169 police departments, representing 46% of the national volume of crime.

\* Most valuable item stolen.

urce: Incident-based UCR, Policing Services Program, Canadian Centre for Justice Statistics.

te: Data are a non-representative sample of 169 police departments, representing 46% of the national volume of crime.

Commerical includes bars, restaurants, office buildings, hallways, open areas of apts. and hotels.

Public institutions include government buildings, hospitals, churches, correctional facilities, hallway houses, etc.

Public transportation also includes structures and properties which facilitate access to public transportation e.g., depots, stations.

Open areas include areas of public access e.g. parks, playgrounds, lakes, rivers, etc.

Theft includes theft over \$5,000, theft \$5,000 and under, and theft of motor vehicle.

Other vehicles include tractor-trailors, construction/farm equipment, boats, planes and bicycles. Equipment includes photographic, office and scientific equipment (e.g. microscope, telescope). Other types of property include machinery, sporting goods, vehicle accessories, musical instruments.

Table 4.9 Total Violations Against the Person by Level of Injury, 1998

	Total			Level of Injury		
		No Injury	Minor	Major	Death	Unknown Injury <sup>2</sup>
				percentage		
Homicide <sup>1</sup>	271	-	-	-	100.0	-
Criminal Negligence/Other Violations Causing Death	40	-	-	-	100.0	-
Attempt/Conspire Murder	482	23.7	18.9	53.1	-	4.4
Sexual Assault -Total	8,946	69.9	15.1	0.6	-	14.4
Aggravated Sexual Assault	95	4.2	48.4	25.3	-	22.1
Sexual Assault with Weapon	233	39.1	37.3	13.3	-	10.3
Sexual Assault	8,618	71.5	14.1	-	-	14.4
Non-Sexual Assault - Total	93,393	36.5	51.7	5.1	-	6.7
Aggravated Assault	1,337	2.2	25.3	69.8	-	2.7
Assault with Weapon/Causing Bodily Harm	18,483	24.5	51.5	19.9	-	4.0
Assault	68,201	38.8	53.9	-	-	7.2
Discharge Firearm with Intent	77	53.2	23.4	13.0	-	10.4
Assault Peace Officer	3,685	65.4	25.1	1.1	-	8.4
Other Assaults	1,610	38.0	42.0	6.9	-	13.1
Assault - Total	102,339	39.5	48.5	4.7	-	7.4
Other Sexual Offences	1,440	82.0	4.0	-	-	14.0
Kidnapping/Hostage Taking	1,423	51.2	34.4	5.6	-	8.8
Abduction	256	89.1	3.1	0.4	-	7.4
Robbery	17,431	63.0	25.2	4.6	-	7.2
Extortion	621	82.4	12.2	1.3	-	4.0
Criminal Harassment	5,688	98.3	0.4	-	-	1.3
Other	11,595	96.2	0.9	-	-	2.9
Total Violations Against the Person	141,586	50.1	38.7	4.2	0.2	6.8

Source: Incident-based UCR, Policing Services Program, Canadian Centre for Justice Statistics.

Table 4.10 Total Violations Against the Person, by Relationship of Accused to Victim<sup>1</sup>, and by Gender\*, 1998

	Total		Fam	nily			Acqua	intance		Stranger	Unknown <sup>6</sup>
		Spouse/ Ex-spouse	Parent	Other Family <sup>4</sup>	Total Family	Friend <sup>5</sup>	Business	Acquaint- ance	Total		
						perce	entage				
FEMALE VICTIMS											
Homicide <sup>2</sup>	82	36.6	12.2	11.0	59.8	7.3	-	7.3	14.6	6.1	19.5
Criminal Negligence/Other Violations											
Causing Death	17	5.9	5.9	17.6	29.4	11.8	5.9	5.9	23.5	35.3	11.8
Attempt/Conspire Murder	127	37.8	7.1	11.8	56.7	6.3	2.4	13.4	22.0	15.0	6.3
Sexual Assault -Total	7,567	5.1	7.5	10.7	23.2	7.7	6.5	32.0	46.1	25.4	5.3
Aggravated Sexual Assault	77	16.9	14.3	9.1	40.3	3.9	3.9	24.7	32.5	23.4	3.9
Sexual Assault with Weapon	210	12.4	1.9	1.0	15.2	7.1	3.3	22.4	32.9	48.1	3.8
Sexual Assault	7,280	4.7	7.6	11.0	23.3	7.7	6.6	32.3	46.7	24.7	5.3
Non-Sexual Assault - Total	42,769	39.9	4.2	7.7	51.8	10.8	4.4	17.7	32.9	12.0	3.2
Aggravated Assault	281	35.9	4.3	7.1	47.3	12.1	1.4	18.9	32.4	12.8	7.5
Assault with Weapon/CBH <sup>3</sup>	6,130	36.5	4.8	8.0	49.4	10.7	3.7	17.8	32.1	14.4	4.1
Assault	35,431	41.3	4.1	7.8	53.3	11.1	4.5	17.9	33.4	10.4	2.9
Discharge Firearm with Intent	17	17.6	5.9	-	23.5	-	-	17.6	17.6	35.3	23.5
Assault Peace Officer	477	0.8	-	-	0.8	-	9.9	3.6	13.4	79.5	6.3
Other Assaults	433	19.6	5.1	3.9	28.6	4.6	5.3	18.9	28.9	35.8	6.7
Assault - Total	50,336	34.6	4.7	8.2	47.5	10.4	4.7	19.9	34.9	14.0	3.5
Other Sexual Offences	1,070	0.7	15.3	14.8	30.8	4.3	3.4	30.7	38.4	24.2	6.5
Kidnapping/Hostage Taking	922	31.0	2.7	3.6	37.3	14.1	3.4	15.2	32.6	25.2	4.9
Abduction	123	-	54.5	6.5	61.0	3.3	-	2.4	5.7	23.6	9.8
Robbery	6,576	0.9	0.1	0.2	1.1	0.6	1.1	3.8	5.4	83.6	9.9
Extortion	155	12.9	0.6	7.1	20.6	6.5	5.2	25.8	37.4	34.2	7.7
Criminal Harassment	4,450	37.0	1.1	2.6	40.6	15.3	4.4	25.3	45.0	10.2	4.2
Other	5,636	27.7	3.3	7.5	38.5	6.0	8.1	28.5	42.6	14.4	4.5
Total Violations Against the Person	69,494	30.4	4.1	7.1	41.6	9.3	4.6	19.4	33.3	20.8	4.3

Note: Data are a non-representative sample of 169 police departments, representing 46% of the national volume of crime.

1 Homicide characteristics reported to UCR may not match those on the Homicide data base. For detailed analysis on homicides refer to the Homicide Survey.

2 Unknown is scored where level of physical injury could not be determined even though weapon/physical force was used.

Table 4.10 Total Violations Against the Person, by Relationship of Accused to Victim1, and by Gender\*, 1998 - Concluded

Criminal Negligence/Other Violations         23         -         4.3         -         4.3         17.4         4.3         34.8         56.5         39.1           Causing Death         23         -         4.3         3.7         12.4         3.7         3.4         23.9         31.0         36.9         1           Sexual Assault         18         -         16.7         5.6         22.2         5.6         56.4         44.9         55.6         11.1         36.5         51.5           Sexual Assault with Wappon         23         -         4.3         13.0         17.4         28.5         7.7         7.6         37.8         55.2         12.4           Mon-Soual Assault         1.335         0.4         10.8         17.4         28.5         7.7         7.6         37.8         53.2         12.4         Aggravated Assault         1.034         4.0         1.9         37.7         4.3         1.4         4.5         2.2         3.0         4.7         4.3         3.0         4.7         1.3         4.1         3.8         2.9         4.1         3.2         4.3         3.2         4.0         4.3         3.2         4.0         4.3         3.2         <		Total		Fam	nily			Acqua	intance		Stranger	Unknown <sup>6</sup>
MALE VICTIMS				Parent			Friend <sup>5</sup>	Business		Total		
Hombelde <sup>2</sup> Criminal Negligence/Other Violations Criminal Negligence/Other Violations Causing Death Minder Causing Death Minder 355 51 34 39 124 37 174 43 348 855 393 185 Sorual Assault - Total Assault - Total Assault - Total 1376 04 10.8 172 283 7.6 7.6 7.6 37.6 37.6 37.6 37.6 37.6 3							perce	ntage				
Criminal Negligence/Other Violations Causing Death	MALE VICTIMS											
Causing Desih 123 - 4.3 - 4.3 17.4 4.3 34.8 56.5 39.1 Altempt/Conspire Murder 355 5.1 3.4 3.9 12.4 3.7 3.4 23.9 31.0 36.9 1 Sexual Rasault - Total 1,376 0.4 10.8 17.2 28.3 7.6 7.6 37.6 52.8 13.2 3.4 3.9 31.0 36.9 1 Sexual Rasault 18 - 16.7 5.6 22.2 5.6 5.6 4.4 45.5 5.6 11.1 1 Sexual Rasault with Wespon 23 - 4.3 13.0 17.4 4.3 4.3 17.4 26.1 56.5 11.1 1 Sexual Rasault with Wespon 13 - 4.3 13.0 17.4 4.3 4.3 17.4 26.1 56.5 Non-Sexual Rasault Total 1.335 0.4 10.8 17.4 28.5 7.7 7.6 37.8 53.2 12.4 Non-Sexual Rasault 1 10.4 4.0 1.9 3.5 5.5 Non-Sexual Rasault with Wespon 23 - 4.3 13.0 17.4 4.3 4.3 17.4 26.1 56.5 Non-Sexual Rasault with Wespon 23 - 4.3 11.7 3.5 5.6 5.9 2.2 39.2 42.0 Non-Sexual Rasault with Wespon 23 - 4.3 11.7 3.5 5.6 5.9 2.2 39.2 42.0 Non-Sexual Rasault with Wespon 23 - 4.3 11.7 3.5 5.6 5.9 2.2 39.2 42.0 Non-Sexual Rasault with Wespon 23 1.7 1 0.0 10.0 3.2 3 45.6 33.7 Non-Sexual Rasault with Wespon 23 1.7 1 0.0 10.0 3.2 3 45.6 33.7 Non-Sexual Rasault with Wespon 23 1.7 1 0.0 10.0 3.2 3 45.6 33.7 Non-Sexual Rasault No	Homicide <sup>2</sup>	189	1.6	7.4	5.3	14.3	4.2	1.6	19.6	25.4	23.8	36.5
Attempti\( \text{Conspire Nurder} \) 355 \) 5.1 \] 3.4 \] 3.9 \] 12.4 \] 3.7 \] 3.4 \] 23.9 \] 31.0 \] 3.69 \] 1.7 \]  Sexual Assault \  13 \] - 16.7 \  5.6 \] 22.2 \] 5.6 \  5.6 \] 4.4 \  4 \] 55.6 \  13.2 \]  Aggravated Sexual Assault \  1.335 \] 0.4 \  10.8 \] 17.2 \  28.3 \] 7.6 \  7.6 \] 5.6 \  44.4 \  55.6 \] 11.1 \  1.8 \]  Aggravated Sexual Assault \  1.335 \] 0.4 \  10.8 \] 17.4 \  28.5 \] 7.7 \  7.6 \  37.8 \] 53.2 \  12.4 \   Non-Sexual Assault \  1.335 \] 0.4 \  10.8 \] 17.4 \  28.5 \] 7.7 \  7.6 \  37.8 \] 53.2 \  12.4 \   Non-Sexual Assault \  1.054 \  4.0 \  1.9 \  3.5 \  3.0 \  4.7 \  13.0 \  3.1 \  8.8 \  2.9 \  4.13 \  3.9 \  2.4 \   Aggravated Assault \  1.054 \  4.0 \  1.9 \  3.5 \  9.4 \  4.5 \  2.9 \  2.5 \  33.0 \  43.7 \  1.7 \   Aggravated Assault \  1.054 \  4.0 \  1.9 \  3.5 \  5.5 \  15.1 \  3.2 \  10.0 \  32.3 \  45.6 \  33.7 \   Assault Wheepon CBH \  22.32 \  4.7 \  2.7 \  4.3 \  11.7 \  3.5 \  6.5 \  2.9 \  2.9 \  2.9 \  2.4 \  2.0 \   Assault Beace Officer \  3.125 \  0.5 \  - 0.1 \  0.6 \  0.1 \  7.7 \  5.2 \  13.1 \  7.9 \  1.0 \   Assault Beace Officer \  3.125 \  0.5 \  - 0.1 \  0.6 \  0.1 \  7.7 \  5.2 \  13.1 \  7.9 \  1.0 \   Assault Beace Officer \  3.125 \  0.5 \  - 0.1 \  0.6 \  0.1 \  7.7 \  5.2 \  13.1 \  7.9 \  1.0 \   Assault Ferson State St	Criminal Negligence/Other Violations											
Sexual Assault   Total												-
Aggravated Sexual Assault 18 - 167 5.6 22.2 5.6 5.6 44.4 55.6 11.1 1 5.0 5.5 1.0 11.1 1 5.0 5.2 1.1 1.1 1 5.0 5.5 1.1 1.1 1 5.0 5.5 1.1 1.1 1 5.0 5.5 1.1 1.1 1 5.0 5.5 1.1 1.1 1 5.0 5.5 1.1 1.1 1 5.0 5.5 1.1 1.1 1 5.0 5.5 1.1 1.1 1 5.0 5.5 1.1 1.1 1 5.0 5.5 1.1 1.1 1 5.0 5.5 1.1 1.1 1 5.0 5.5 1.1 1.1 1 5.0 5.5 1.1 1.1 1 5.0 5.5 1.1 1.1 1 5.0 5.5 1.1 1.1 1 5.0 5.5 1.1 1.1 1 5.0 5.5 1.1 1.1 1 5.0 5.5 1.1 1.1 1 5.0 5.0 1.1 1 5.0 5.0 1.1 1 5.0 5.0 1												19.7
Sexual Assault with Weapon   23			0.4									5.8
Sexual Assault   1,335			-									11.1
Non-Sexual Assault			- 0.4									-
Aggravated Assault												5.8
ASsault with Weapon/CBH3 12,328 4,7 2,7 4,3 11,7 3,5 6,5 29,2 39,2 42,0 Assault 32,719 6,2 3,5 5,5 15,1 3,2 10,0 32,3 4,6 33,7 10,0 32,3 4,6 33,7 10,0 32,3 4,6 33,7 10,0 32,3 4,6 33,7 10,0 32,3 4,6 33,7 10,0 32,3 4,6 33,7 10,0 32,3 4,6 33,7 10,0 32,3 4,6 33,7 10,0 32,3 4,6 33,7 10,0 32,3 4,6 33,7 10,0 32,3 4,6 32,7 10,0 32,3 4,6 32,7 10,0 32,3 4,6 32,7 10,0 32,3 4,6 32,0 10,0 10,0 10,0 10,0 10,0 10,0 10,0 1												6.6
Assault Peace Officer  Discharge Frearm with Intent  Discharge Free Frear with Intent  Discharge Free Frear with Intent  Disch												13.9 7.0
Discharge Firearm with Intent   58												7.0 5.7
Assault Peace Officer 3,125 0.5 - 0.1 0.6 0.1 7.7 5.2 13.1 75.9 1 Other Assaults 1.150 1.7 1.0 1.0 3.7 0.8 8.5 18.0 27.3 59.7 1 Assault Total 51,810 5.2 3.2 5.0 13.4 3.2 8.8 29.6 41.6 38.5 10.0 Fereign State of Control o			0.2	3.3			3.2	10.0				31.0
Other Assaults			0.5	-			0.1	77				10.4
Assault   Total   S1,810   S2,   3,2   S.0   13,4   3,2   8,8   29,6   41,6   38,5				1.0								9.2
Other Sexual Offences         370         0.3         11.1         11.6         23.0         7.8         2.7         35.4         45.9         24.1           Kidhapping/Hostage Taking         498         1.8         3.8         0.8         6.4         1.8         2.6         16.9         21.3         6.2         4.8         6.9         1.5         6.8         8.3         15.0         Robery         10.8         2.2         2.0         2.0         3.0         3.1         1.8         10.3         12.4         80.4         Extortion         4.4         1.2         5.0         19.6         8.0         9.9         46.2         64.1         10.8         0.0         1.8         10.3         12.4         80.4         27.2         27.1         13.8         3.4         1.2         5.0         19.6         8.0         9.9         46.2         64.1         10.8         0.0         1.7         13.8         39.4         43.2         2.2         1.1         10.8         2.7         13.8         39.6         43.2         2.2         1.1         10.9         22.1         18.5         3.2         2.1         11.0         2.2         2.8         3.0         2.1         11.5         2.8 </td <td></td> <td>6.5</td>												6.5
Kidnapping/Hostage Taking   498   1.8   3.8   0.8   6.4   1.8   2.6   16.9   21.3   62.4   Abduction   133   - 63.2   6.8   69.9   1.5   - 6.8   8.3   15.0   Robbery   10,842   0.2   - 10.2   0.3   0.3   1.8   10.3   12.4   80.4   Extortion   464   1.3   - 1.5   2.8   2.8   9.9   50.9   63.6   27.2   Criminal Harassment   1,237   13.4   1.2   5.0   19.6   8.0   9.9   46.2   64.1   10.8   Other   5,939   3.6   3.1   6.0   12.7   2.1   13.8   39.4   55.3   26.1    Total Victims   27.8   38.6   43.2    **Total Victims   4.0   2.5   5.0   7.5   15.0   15.0   5.0   22.5   42.5   37.5   Attempt/Conspire Murder   482   13.7   4.4   6.0   24.1   4.4   3.1   21.2   28.6   31.1   1.5   Sexual Assault - Total   8,946   4.3   8.0   11.7   24.0   7.6   6.7   32.9   47.2   23.5   Aggravated Sexual Assault   95   13.7   14.7   8.4   36.8   4.2   4.2   28.4   36.8   2.1   Sexual Assault   8,618   4.1   8.1   12.0   24.1   7.7   6.8   33.2   47.7   22.8   Non-Sexual Assault   1337   14.7   8.4   36.8   4.2   4.2   28.4   36.8   2.1   Aggravated Assault   13.3   13.3   17.0   24.1   7.7   6.8   33.2   47.7   22.8   Non-Sexual Assault   13.3   13.3   17.0   24.1   3.7   4.8   36.8   4.2   4.2   28.4   36.8   2.1   Aggravated Assault   8,618   4.1   8.1   12.0   24.1   7.7   6.8   33.2   47.7   22.8   Non-Sexual Assault   13.3   10.7   24   4   3.1   7.7   6.8   33.2   47.7   22.8   Non-Sexual Assault   13.37   10.7   24   4   3.1   7.7   6.8   33.2   47.7   22.8   Non-Sexual Assault   13.37   10.7   24   4   3.1   7.7   6.8   33.2   47.7   22.8   Non-Sexual Assault   13.37   10.7   24   4   3.1   7.7   6.8   33.2   47.7   22.8   Non-Sexual Assault   13.37   10.7   24   4   3.1   7.7   6.8   33.2   47.7   22.8   Non-Sexual Assault   13.37   10.7   24   4   3.1   7.7   6.8   33.2   47.7   22.8   Non-Sexual Assault   13.37   10.7   24   4   3.1   7.7   6.8   33.2   47.7   22.8   Non-Sexual Assault   13.37   10.7   24   4   3.1   7.7   6.8   33.2   47.7   22.8   Non-Sexual Assault   13.7   10.0   10.7   10.1   10.1   10.1   10.1												7.0
Abduction 133 - 63.2 6.8 69.9 1.5 - 68.8 8.3 15.0 Robbery 10.842 0.2 - 0.2 0.3 0.3 1.8 10.3 12.4 80.4 Extortion 444 1.3 - 1.5 2.8 2.8 9.9 50.9 63.6 27.2 Criminal Harassment 1.237 13.4 1.2 5.0 19.6 8.0 9.9 46.2 64.1 10.8 Other 5.939 3.6 3.1 6.0 12.7 2.1 13.8 39.4 55.3 26.1 Total Violations Against the Person 71.860 4.3 2.8 4.4 11.5 2.8 8.0 27.8 38.6 43.2  **Total Violations Against the Person 71.860 4.3 2.8 4.4 11.5 2.8 8.0 27.8 38.6 43.2  **Total Violations Against the Person 71.860 4.3 2.8 4.4 11.5 2.8 8.0 27.8 38.6 43.2  **Total Violations Against the Person 71.860 5.0 2.5 5.0 7.5 15.0 15.0 5.0 2.5 42.5 37.5 Criminal Negligence/Other Violations Causing Death 40 2.5 5.0 7.5 15.0 15.0 5.0 2.2 42.5 37.5 Attempt/Conspire Murder 482 13.7 4.4 6.0 24.1 4.4 3.1 21.2 28.6 31.1 1 Sexual Assault 101 8.946 4.3 8.0 11.7 24.0 7.6 6.7 32.9 47.2 23.5 Aggravated Sexual Assault with Weapon 2.33 11.2 2.1 2.1 15.5 6.9 3.4 2.9 47.2 23.5 Sexual Assault with Weapon 2.33 11.2 2.1 2.1 15.5 6.9 3.4 2.9 3.2 48.9 Sexual Assault 10.8 8,618 4.1 8.1 12.0 24.1 7.7 6.8 33.2 47.7 22.8 Non-Sexual Assault 1 70.1 93.393 21.1 3.5 6.1 30.8 6.6 6.8 24.0 37.4 26.8 37.4 Assault with Weapon 2.33 11.2 2.4 4.3 17.4 6.1 2.6 24.2 32.8 37.2 1 Assault with Weapon 2.33 11.2 2.4 4.3 17.4 6.1 2.6 24.2 32.8 37.2 1 Assault with Weapon 2.33 11.2 2.4 4.3 17.4 6.1 2.6 24.2 32.8 37.2 1 Assault with Weapon 2.33 11.3 1.7 2.4 4.3 17.4 6.1 2.6 24.2 32.8 37.2 1 Assault with Weapon/CBH <sup>2</sup> 18.483 15.2 3.4 5.6 24.2 5.9 5.6 25.4 36.8 32.9 Assault with Weapon/CBH <sup>2</sup> 18.483 15.2 3.4 5.6 24.2 5.9 5.6 25.4 36.8 32.9 2.1 6.2 3.4 3.5 3.4 3.5 3.4 3.5 3.4 3.5 3.4 3.5 3.4 3.5 3.5 3.5 3.5 3.5 3.5 3.5 3.5 3.5 3.5												9.8
Robbery   10,842   0.2   - 0.2   0.3   0.3   1.8   10.3   12.4   80.4			-					-				6.8
Extortion			0.2					1.8				6.9
Total Vicinims   Tota	,	464	1.3	_	1.5	2.8	2.8	9.9	50.9	63.6	27.2	6.5
Total Vicinims   Tota	Criminal Harassment	1,237	13.4	1.2	5.0	19.6	8.0	9.9	46.2	64.1	10.8	5.5
TOTAL VICTIMS  Homicide <sup>2</sup> 271 12.2 8.9 7.0 28.0 5.2 1.1 15.9 22.1 18.5 3 Criminal Negligence/Other Violations  Causing Death 40 2.5 5.0 7.5 15.0 15.0 5.0 22.5 42.5 37.5 Attempt/Conspire Murder 482 13.7 4.4 6.0 24.1 4.4 3.1 21.2 28.6 31.1 1 Sexual Assault Total 8,946 4.3 8.0 11.7 24.0 7.6 6.7 32.9 47.2 23.5 Aggravated Sexual Assault with Weapon 233 11.2 2.1 2.1 15.5 6.9 3.4 21.9 32.2 48.9 Sexual Assault with Weapon 233 11.2 2.1 2.1 15.5 6.9 3.4 21.9 32.2 48.9 Sexual Assault Total 93,393 21.1 3.5 6.1 30.8 6.6 6.8 24.0 37.4 26.8 Aggravated Assault 1 1,337 10.7 2.4 4.3 17.4 6.1 2.6 24.2 32.8 37.2 1 Assault with Weapon/CBH <sup>3</sup> 18,483 15.2 3.4 5.6 24.2 5.9 5.6 25.4 36.8 32.9 45.8 Assault 68,201 24.4 3.8 6.7 34.9 7.3 7.1 24.8 39.2 21.6 Discharge Firearm with Intent 77 3.9 1.3 1.3 6.5 - 18.2 18.2 45.5 2 Assault Peace Officer 3.685 0.6 - 0.1 0.7 0.1 8.4 4.9 13.4 76.3 Other Assaults 1,610 6.5 2.0 1.8 10.4 18 7.8 18.1 27.8 53.4 Assault Fotal 102,339 19.7 3.9 6.6 30.2 6.7 6.8 24.8 38.3 26.5 Other Sexual Offences 1,440 0.6 14.2 14.0 28.8 5.2 3.2 31.9 40.3 24.2 Assault Fotal 102,339 19.7 3.9 6.6 30.2 6.7 6.8 24.8 38.3 26.5 Other Sexual Offences 1,440 0.6 14.2 14.0 28.8 5.2 3.2 31.9 40.3 24.2 Assault Fotal 102,339 19.7 3.9 6.6 6.6 6.6 2.3 - 4.7 7.0 19.1 Assault Fotal 102,339 19.7 3.9 6.6 6.6 6.6 2.3 - 4.7 7.0 19.1 Assault Fotal 102,339 19.7 3.9 6.6 6.6 6.6 2.3 - 4.7 7.0 19.1 Assault Fotal 102,339 19.7 3.9 6.6 6.6 6.6 2.3 - 4.7 7.0 19.1 Assault Fotal 102,339 19.7 3.9 6.6 6.6 6.6 2.3 - 4.7 7.0 19.1 Assault Fotal 102,339 19.7 3.9 6.6 6.6 6.6 2.3 - 4.7 7.0 19.1 Assault Fotal 102,339 19.7 3.9 6.6 6.6 6.6 2.3 - 4.7 7.0 2.8 Abduction 256 - 59.0 6.6 6.6 6.6 2.3 - 4.7 7.0 2.8 B.6 Criminal Harassment 5.688 31.8 1.1 3.1 3.6 1 13.7 5.6 29.8 49.2 10.3 Other Sexual Offences 1.4 4.2 0.2 3.1 7.4 3.9 8.7 44.4 57.0 28.8 Criminal Harassment 5.688 31.8 1.1 3.1 3.6 1 13.7 5.6 29.8 49.2 10.3 Other 11.5 5.5 6.8 31.8 31.8 31.1 3.1 3.6 1 13.7 5.6 29.8 49.2 10.3 Other 11.5 5.5 6.8 31.8 31.8 31.8 31.1 3.1 3.6 1 13.7 5.6 29.8 49.2 10.3 Other 11.5 5.5 6.		5,939	3.6	3.1	6.0	12.7	2.1	13.8	39.4	55.3	26.1	5.9
Homicide2	Total Violations Against the Person	71,860	4.3	2.8	4.4	11.5	2.8	8.0	27.8	38.6	43.2	6.7
Criminal Negligence/Other Violations Causing Death 40 2.5 5.0 7.5 15.0 15.0 3.0 22.5 42.5 37.5 Attempt/Conspire Murder 482 13.7 4.4 6.0 24.1 4.4 3.1 21.2 28.6 31.1 1 Sexual Assault -Total 8,946 4.3 8.0 11.7 24.0 7.6 6.7 32.9 47.2 23.5 Aggravated Sexual Assault 95 13.7 14.7 8.4 36.8 4.2 4.2 28.4 36.8 21.1 Sexual Assault with Weapon 233 11.2 2.1 2.1 15.5 6.9 3.4 21.9 32.2 48.9 Sexual Assault 8,618 4.1 8.1 12.0 24.1 7.7 6.8 33.2 47.7 22.8 Non-Sexual Assault 1337 10.7 2.4 4.3 3.5 6.1 30.8 6.6 6.8 24.0 37.4 26.8 Aggravated Assault 1,337 10.7 2.4 4.3 17.4 6.1 2.6 24.2 32.8 37.2 1 Assault with Weapon/CBH³ 18,483 15.2 3.4 45.6 24.2 5.9 5.6 25.4 36.8 32.9 Assault 10 Bischarge Firearm with Intent 77 3.9 1.3 1.3 1.3 6.5 1.0 1.0 1.0 1.0 1.0 1.0 1.0 1.0 1.0 1.0	TOTAL VICTIMS											
Criminal Negligence/Other Violations Causing Death 40 2.5 5.0 7.5 15.0 15.0 15.0 3.0 22.5 42.5 37.5 Attempt/Conspire Murder 482 13.7 4.4 6.0 24.1 4.4 3.1 21.2 28.6 31.1 1 Sexual Assault -Total 8,946 4.3 8.0 11.7 24.0 7.6 6.7 32.9 47.2 23.5 Aggravated Sexual Assault 95 13.7 14.7 8.4 36.8 4.2 4.2 28.4 36.8 21.1 Sexual Assault with Weapon 233 11.2 2.1 2.1 2.1 2.1 2.5 6.9 3.4 21.9 32.2 48.9 Sexual Assault 8,618 4.1 8.1 12.0 24.1 7.7 6.8 33.2 47.7 22.8 Non-Sexual Assault 1,337 10.7 2.4 4.3 3.8 6.6 6.8 24.0 37.4 26.8 Aggravated Assault 1,337 10.7 2.4 4.3 3.8 6.6 6.8 24.0 37.4 26.8 Assault with Weapon/CBH <sup>3</sup> 18,483 15.2 3.4 45.6 24.2 5.9 5.6 25.4 36.8 32.9 Assault with Weapon/CBH <sup>3</sup> 18,483 15.2 3.4 5.6 24.2 5.9 5.6 25.4 36.8 32.9 Assault Peace Officer 3,685 0.6 - 0.1 0.7 0.1 8.4 4.9 13.4 76.3 Other Assaults 1,610 6.5 2.0 1.8 102,339 19.7 3.9 6.6 30.2 6.7 6.8 24.8 38.3 26.5 Other Sexual Offences 1,440 0.6 14.2 14.0 28.8 5.2 3.2 31.9 40.3 24.2 Kidnapping/Hostage Taking 1,423 20.7 3.1 2.6 26.4 4.9 8.3 1.1 15.7 28.6 38.4 4.5 4.5 20.2 3.1 7.4 3.9 3.7 3.9 3.9 3.9 3.9 3.9 3.9 3.9 3.9 3.9 3.9	Homicide <sup>2</sup>	271	12.2	2.0	7.0	28.0	5.2	1 1	15.0	22.1	19.5	31.4
Causing Death         40         2.5         5.0         7.5         15.0         15.0         5.0         22.5         42.5         37.5           Attempt/Conspire Murder         482         13.7         4.4         6.0         24.1         4.4         3.1         21.2         28.6         31.1         1           Sexual Assault Sasult Sasult         95         13.7         14.7         8.4         36.8         4.2         4.2         28.4         36.8         21.1           Sexual Assault with Weapon         233         11.2         2.1         2.1         15.5         6.9         3.4         21.9         32.2         48.9           Sexual Assault with Weapon         8.618         4.1         8.1         12.0         24.1         7.7         6.8         33.2         47.7         22.8           Non-Sexual Assault - Total         93,393         21.1         3.5         6.1         30.8         6.6         6.8         24.0         37.4         22.8           Non-Sexual Assault T- Total         93,393         21.1         3.5         6.1         30.8         6.6         6.8         24.0         37.4         26.8           Agravated Assault With Weapon/CBH³         18.483		2/1	12.2	0.7	7.0	20.0	5.2		13.7	22.1	10.5	31.4
Attempt/Conspire Murder         482         13.7         4.4         6.0         24.1         4.4         3.1         21.2         28.6         31.1         1           Sexual Assault - Total         8,946         4.3         8.0         11.7         24.0         7.6         6.7         32.9         47.2         23.5         23.5         3.5         4.2         4.2         28.4         36.8         21.1         22.1         21.5         6.9         3.4         21.9         32.2         48.9         24.1         7.7         6.8         33.2         47.7         22.8         8.0         8.6         8.1         8.1         12.0         24.1         7.7         6.8         33.2         47.7         22.8         8.0 </td <td></td> <td>40</td> <td>2.5</td> <td>5.0</td> <td>7.5</td> <td>15.0</td> <td>15.0</td> <td>5.0</td> <td>22.5</td> <td>42.5</td> <td>37.5</td> <td>5.0</td>		40	2.5	5.0	7.5	15.0	15.0	5.0	22.5	42.5	37.5	5.0
Sexual Assault -Total         8,946         4.3         8.0         11.7         24.0         7.6         6.7         32.9         47.2         23.5           Aggravated Sexual Assault with Weapon         233         11.2         2.1         21.1         15.5         6.9         3.4         21.9         32.2         48.9           Sexual Assault with Weapon         233         11.2         2.1         21.5         6.9         3.4         21.9         32.2         48.9           Sexual Assault with Weapon         8,618         4.1         8.1         12.0         24.1         7.7         6.8         33.2         47.7         22.8           Non-Sexual Assault         1,337         10.7         2.4         4.3         17.4         6.1         2.6         24.2         32.8         37.2         1           Aggravated Assault         1,337         10.7         2.4         4.3         17.4         6.1         2.6         24.2         32.8         37.2         1           Assault Weapon/CBH³         18,483         15.2         3.4         5.6         24.2         5.9         5.6         25.4         36.8         32.9           Assault Weapon/CBH³         18,483         15.2												16.2
Aggravated Sexual Assault         95         13.7         14.7         8.4         36.8         4.2         4.2         28.4         36.8         21.1           Sexual Assault with Weapon         233         11.2         2.1         2.1         15.5         6.9         3.4         21.9         32.2         48.9           Sexual Assault         8,618         4.1         8.1         12.0         24.1         7.7         6.8         33.2         47.7         22.8           Non-Sexual Assault - Total         93,393         21.1         3.5         6.1         30.8         6.6         6.8         24.0         37.4         26.8           Aggravated Assault         1,337         10.7         2.4         4.3         17.4         6.1         2.6         24.2         32.8         37.2         1           Assault with Weapon/CBH3         18,483         15.2         3.4         5.6         24.2         5.9         5.6         25.4         36.8         32.9           Assault         68,201         24.4         3.8         6.7         34.9         7.3         7.1         24.8         39.2         21.6           Discharge Firearm with Intent         77         3.9 <td< td=""><td></td><td></td><td></td><td></td><td></td><td></td><td></td><td></td><td></td><td></td><td></td><td>5.4</td></td<>												5.4
Sexual Assault with Weapon Sexual Assault         233         11.2         2.1         2.1         15.5         6.9         3.4         21.9         32.2         48.9           Sexual Assault Assault         8,618         4.1         8.1         12.0         24.1         7.7         6.8         33.2         47.7         22.8           Non-Sexual Assault - Total         93,393         21.1         3.5         6.1         30.8         6.6         6.8         24.0         37.4         26.8           Aggravated Assault         1,337         10.7         2.4         4.3         17.4         6.1         2.6         24.2         32.8         37.2         1           Assault with Weapon/CBH3         18,483         15.2         3.4         5.6         24.2         5.9         5.6         25.4         36.8         32.9           Assault         68,201         24.4         3.8         6.7         34.9         7.3         7.1         24.8         39.2         21.6           Discharge Firearm with Intent         77         3.9         1.3         1.3         6.5         -         -         18.2         18.2         18.2         45.5         2           Assault Peace Officer	Aggravated Sexual Assault	95	13.7	14.7	8.4	36.8	4.2	4.2	28.4	36.8	21.1	5.3
Non-Sexual Assault - Total         93,393         21.1         3.5         6.1         30.8         6.6         6.8         24.0         37.4         26.8           Aggravated Assault         1,337         10.7         2.4         4.3         17.4         6.1         2.6         24.2         32.8         37.2         1           Assault with Weapon/CBH3         18,483         15.2         3.4         5.6         24.2         5.9         5.6         25.4         36.8         32.9           Assault         68,201         24.4         3.8         6.7         34.9         7.3         7.1         24.8         39.2         21.6           Discharge Firearm with Intent         77         3.9         1.3         1.3         6.5         -         -         18.2         45.5         2           Assault Peace Officer         3,685         0.6         -         0.1         0.7         0.1         8.4         4.9         13.4         76.3           Other Assaults         1,610         6.5         2.0         1.8         10.4         1.8         7.8         18.1         27.8         53.4           Assault Peace Officer         3,685         0.6         -		233		2.1		15.5	6.9				48.9	3.4
Aggravated Assault       1,337       10.7       2.4       4.3       17.4       6.1       2.6       24.2       32.8       37.2       1         Assault with Weapon/CBH3       18,483       15.2       3.4       5.6       24.2       5.9       5.6       25.4       36.8       32.9         Assault       68,201       24.4       3.8       6.7       34.9       7.3       7.1       24.8       39.2       21.6         Discharge Firearm with Intent       77       3.9       1.3       1.3       6.5       -       -       18.2       18.2       45.5       2         Assault Peace Officer       3,685       0.6       -       0.1       0.7       0.1       8.4       4.9       13.4       76.3         Other Assaults       1,610       6.5       2.0       1.8       10.4       1.8       7.8       18.1       27.8       53.4         Assault - Total       102,339       19.7       3.9       6.6       30.2       6.7       6.8       24.8       38.3       26.5         Other Sexual Offences       1,440       0.6       14.2       14.0       28.8       5.2       3.2       31.9       40.3       24.2      <	Sexual Assault	8,618	4.1	8.1	12.0	24.1	7.7	6.8	33.2	47.7	22.8	5.4
Assault with Weapon/CBH <sup>3</sup> 18,483 15.2 3.4 5.6 24.2 5.9 5.6 25.4 36.8 32.9 Assault 68,201 24.4 3.8 6.7 34.9 7.3 7.1 24.8 39.2 21.6 Discharge Firearm with Intent 77 3.9 1.3 1.3 6.5 18.2 18.2 45.5 2 Assault Peace Officer 3,685 0.6 - 0.1 0.7 0.1 8.4 4.9 13.4 76.3 Other Assaults 1,610 6.5 2.0 1.8 10.4 1.8 7.8 18.1 27.8 53.4 Assault - Total 102,339 19.7 3.9 6.6 30.2 6.7 6.8 24.8 38.3 26.5 Other Sexual Offences 1,440 0.6 14.2 14.0 28.8 5.2 3.2 31.9 40.3 24.2 Kidnapping/Hostage Taking 1,423 20.7 3.1 2.6 26.4 4 28.8 3.1 15.7 28.6 38.4 Abduction 256 - 59.0 6.6 65.6 2.3 - 4.7 7.0 19.1 Robbery 17,431 0.4 - 0.2 0.6 0.4 1.5 7.8 9.8 81.6 Extortion 621 4.2 0.2 3.1 7.4 3.9 8.7 44.4 57.0 28.8 Criminal Harassment 5,688 31.8 1.1 3.1 3.1 3.6 13.7 5.6 29.8 49.2 10.3 Other	Non-Sexual Assault - Total	93,393	21.1	3.5	6.1	30.8	6.6	6.8	24.0	37.4	26.8	5.0
Assault       68,201       24.4       3.8       6.7       34.9       7.3       7.1       24.8       39.2       21.6         Discharge Firearm with Intent       77       3.9       1.3       1.3       6.5       -       -       18.2       18.2       45.5       2         Assault Peace Officer       3,685       0.6       -       0.1       0.7       0.1       8.4       4.9       13.4       76.3         Other Assaults       1,610       6.5       2.0       1.8       10.4       1.8       7.8       18.1       27.8       53.4         Assault - Total       102,339       19.7       3.9       6.6       30.2       6.7       6.8       24.8       38.3       26.5         Other Sexual Offences       1,440       0.6       14.2       14.0       28.8       5.2       3.2       31.9       40.3       24.2         Kidnapping/Hostage Taking       1,423       20.7       3.1       2.6       26.4       9.8       3.1       15.7       28.6       38.4         Abduction       256       -       59.0       6.6       65.6       2.3       -       4.7       7.0       19.1         Robbery       <	Aggravated Assault							2.6				12.6
Discharge Firearm with Intent         77         3.9         1.3         1.3         6.5         -         -         -         18.2         18.2         45.5         2           Assault Peace Officer         3,685         0.6         -         0.1         0.7         0.1         8.4         4.9         13.4         76.3           Other Assaults         1,610         6.5         2.0         1.8         10.4         1.8         7.8         18.1         27.8         53.4           Assault - Total         102,339         19.7         3.9         6.6         30.2         6.7         6.8         24.8         38.3         26.5           Other Sexual Offences         1,440         0.6         14.2         14.0         28.8         5.2         3.2         31.9         40.3         24.2           Kidnapping/Hostage Taking         1,423         20.7         3.1         2.6         26.4         9.8         3.1         15.7         28.6         38.4           Abduction         256         -         59.0         6.6         65.6         2.3         -         4.7         7.0         19.1           Robbery         17,431         0.4         -         0.2<	Assault with Weapon/CBH <sup>3</sup>											6.1
Assault Peace Officer Other Assaults         3,685 1,610         0.6 6.5         2.0 2.0         1.8 10.4 1.8 10.4         1.8 1.8 1.8 1.0 4.8         7.8 18.1 27.8 18.1 27.8 18.1 27.8 27.8 27.8 27.8 27.8 27.8 27.8 27.8				3.8	6.7		7.3	7.1				4.2
Other Assaults         1,610         6.5         2.0         1.8         10.4         1.8         7.8         18.1         27.8         53.4           Assault - Total         102,339         19.7         3.9         6.6         30.2         6.7         6.8         24.8         38.3         26.5           Other Sexual Offences         1,440         0.6         14.2         14.0         28.8         5.2         3.2         31.9         40.3         24.2           Kidnapping/Hostage Taking         1,423         20.7         3.1         2.6         26.4         9.8         3.1         15.7         28.6         38.4           Abduction         256         -         59.0         6.6         65.6         2.3         -         4.7         7.0         19.1           Robbery         17,431         0.4         -         0.2         0.6         0.4         1.5         7.8         9.8         81.6           Extortion         621         4.2         0.2         3.1         7.4         3.9         8.7         44.4         57.0         28.8           Criminal Harassment         5,688         31.8         1.1         3.1         36.1         13.7				1.3			-	-				29.9
Assault - Total         102,339         19.7         3.9         6.6         30.2         6.7         6.8         24.8         38.3         26.5           Other Sexual Offences         1,440         0.6         14.2         14.0         28.8         5.2         3.2         31.9         40.3         24.2           Kidnapping/Hostage Taking         1,423         20.7         3.1         2.6         26.4         9.8         3.1         15.7         28.6         38.4           Abduction         256         -         59.0         6.6         65.6         2.3         -         4.7         7.0         19.1           Robbery         17,431         0.4         -         0.2         0.6         0.4         1.5         7.8         9.8         81.6           Extortion         621         4.2         0.2         3.1         7.4         3.9         8.7         44.4         57.0         28.8           Criminal Harassment         5,688         31.8         1.1         3.1         36.1         13.7         5.6         29.8         49.2         10.3           Other         11,595         15.3         3.2         6.7         25.3         4.0 <td< td=""><td></td><td></td><td></td><td></td><td></td><td></td><td></td><td></td><td></td><td></td><td></td><td>9.6</td></td<>												9.6
Other Sexual Offences         1,440         0.6         14.2         14.0         28.8         5.2         3.2         31.9         40.3         24.2           Kidnapping/Hostage Taking         1,423         20.7         3.1         2.6         26.4         9.8         3.1         15.7         28.6         38.4           Abduction         256         -         59.0         6.6         65.6         2.3         -         4.7         7.0         19.1           Robbery         17,431         0.4         -         0.2         0.6         0.4         1.5         7.8         9.8         81.6           Extortion         621         4.2         0.2         3.1         7.4         3.9         8.7         44.4         57.0         28.8           Criminal Harassment         5,688         31.8         1.1         3.1         36.1         13.7         5.6         29.8         49.2         10.3           Other         11,595         15.3         3.2         6.7         25.3         4.0         11.0         34.1         49.1         20.4												8.4
Kidnapping/Hostage Taking         1,423         20.7         3.1         2.6         26.4         9.8         3.1         15.7         28.6         38.4           Abduction         256         -         59.0         6.6         65.6         2.3         -         4.7         7.0         19.1           Robbery         17,431         0.4         -         0.2         0.6         0.4         1.5         7.8         9.8         81.6           Extortion         621         4.2         0.2         3.1         7.4         3.9         8.7         44.4         57.0         28.8           Criminal Harassment         5,688         31.8         1.1         3.1         36.1         13.7         5.6         29.8         49.2         10.3           Other         11,595         15.3         3.2         6.7         25.3         4.0         11.0         34.1         49.1         20.4												5.0
Abduction         256         -         59.0         6.6         65.6         2.3         -         4.7         7.0         19.1           Robbery         17,431         0.4         -         0.2         0.6         0.4         1.5         7.8         9.8         81.6           Extortion         621         4.2         0.2         3.1         7.4         3.9         8.7         44.4         57.0         28.8           Criminal Harassment         5,688         31.8         1.1         3.1         36.1         13.7         5.6         29.8         49.2         10.3           Other         11,595         15.3         3.2         6.7         25.3         4.0         11.0         34.1         49.1         20.4												6.7
Robbery         17,431         0.4         -         0.2         0.6         0.4         1.5         7.8         9.8         81.6           Extortion         621         4.2         0.2         3.1         7.4         3.9         8.7         44.4         57.0         28.8           Criminal Harassment         5,688         31.8         1.1         3.1         36.1         13.7         5.6         29.8         49.2         10.3           Other         11,595         15.3         3.2         6.7         25.3         4.0         11.0         34.1         49.1         20.4			20.7					3.1				6.6
Extortion         621         4.2         0.2         3.1         7.4         3.9         8.7         44.4         57.0         28.8           Criminal Harassment         5,688         31.8         1.1         3.1         36.1         13.7         5.6         29.8         49.2         10.3           Other         11,595         15.3         3.2         6.7         25.3         4.0         11.0         34.1         49.1         20.4			-	59.0				- 1 F				8.2
Criminal Harassment         5,688         31.8         1.1         3.1         36.1         13.7         5.6         29.8         49.2         10.3           Other         11,595         15.3         3.2         6.7         25.3         4.0         11.0         34.1         49.1         20.4				- 0.0								8.0
Other 11,595 15.3 3.2 6.7 25.3 4.0 11.0 34.1 49.1 20.4												6.8
												4.5 5.2
Total Violations Against the Person 141,586 17.1 3.5 5.7 26.3 6.0 6.3 23.7 36.0 32.2		•										
	Total Violations Against the Person	141,586	17.1	3.5	5.7	26.3	6.0	6.3	23.7	36.0	32.2	5.5

Incident-based UCR, Policing Services Program, Canadian Centre for Justice Statistics

Note: Data are a non-representative sample of 169 police departments, representing 46% of the national volume of crime.

Gender breakdowns may not add to the total because in some situations the gender of the person was not identified.

Relationship establishes the identity of the accused (spouse, friend) relative to a victim at the time the incident occurred. Spouse and ex-spouse denote marriage or common-law.

Homicide characteristics reported to UCR may not match those on the Homicide data base. For detailed analysis on homicides in Canada, refer to the Homicide Survey.

Characteristics reported to uch match those on the Homicide data base. For detailed analysis on homicides in Canada, refer to the Homicide Survey.

Other Family includes child, sibling, grandparents, aunts, uncles, cousins, and all others related to the victim either by blood or marriage. Friend includes long-term and/or close relationship with the victim (includes intimates, ex-friends, ex-intimates). Unknown is coded when the identity of the accused is not known or the relationship cannot be established.

Table 4.11 Total Victims of Violent Incidents by Relationship of Accused to Victim<sup>1</sup> and Type of Weapon Used, 1998

	Total		Fan	nily			Acqua	intance		Stranger	Unknown <sup>5</sup>
		Spouse/ Ex-spouse	Parent	Other Family <sup>3</sup>	Total Family	Friend <sup>4</sup>	Business	Acquaint- ance	Total		
						perce	ntage				
No Weapon Used	45,595	27.5	29.1	31.4	28.6	26.8	37.6	32.2	32.3	36.0	26.8
Firearm	2,213	0.2	0.2	0.2	0.2	0.4	0.5	0.7	0.6	3.2	4.8
Knife	4,549	2.1	1.2	3.1	2.2	2.8	2.0	2.7	2.6	4.3	5.9
Blunt instrument	4,463	1.7	4.4	2.7	2.3	2.6	3.2	3.3	3.2	3.8	3.4
Other weapon <sup>2</sup>	19,688	11.7	17.5	14.2	13.0	21.0	20.3	12.8	15.5	12.4	16.7
Unknown weapon	6,011	4.4	4.0	3.1	4.1	4.1	4.2	3.8	3.9	4.2	7.5
Physical force	59,067	52.3	43.6	45.4	49.6	42.3	32.3	44.5	42.0	36.1	35.0
Total Weapons Used	95,991	72.5	70.9	68.6	71.4	73.2	62.4	67.8	67.7	64.0	73.2
TOTAL VICTIMS	141,586	100.0	100.0	100.0	100.0	100.0	100.0	100.0	100.0	100.0	100.0

Table 4.12 Total Violations Against the Person, by Age and Gender\* of the Victim, 1998

	Total	< 12	Y	outh 12-1	7				,	Adult 18	+				Age
			12-14	15-17	Total	18-19	20-24	25-29	30-34	35-39	40-49	50-59	60 +	Total	Un- knowr
								perce	ntage						
FEMALE VICTIMS															
Homicide <sup>1</sup>	82	12.2	4.9	3.7	8.5	1.2	13.4	4.9	11.0	9.8	17.1	9.8	11.0	78.0	1.2
Criminal Negligence/Other Violations															
Causing Death	17	5.9	5.9	5.9	11.8	5.9	5.9	11.8	23.5	17.6	5.9	-	11.8	82.4	
Attempt/Conspire Murder	127	4.7	3.1	2.4	5.5	7.1	15.7	10.2	11.8	10.2	13.4	8.7	4.7	81.9	7.9
Sexual Assault -Total	7,567	20.5	15.8	15.3	31.2	7.8	12.4	7.9	6.2	5.0	5.5	1.5	0.7	47.2	1.1
Aggravated Sexual Assault	. 77	10.4	11.7	11.7	23.4	10.4	7.8	11.7	18.2	5.2	7.8	1.3	2.6	64.9	1.3
Sexual Assault with Weapon	210	4.3	7.1	14.8	21.9	12.4	19.0	13.3	10.5	7.6	8.1	1.0	0.5	72.4	1.4
Sexual Assault	7,280	21.1	16.1	15.4	31.5	7.7	12.3	7.7	6.0	5.0	5.4	1.5	0.7	46.3	1.1
Non-Sexual Assault - Total	42,769	3.4	5.0	7.0	12.0	6.1	14.5	13.6	13.8	12.7	13.8	4.6	2.2	81.3	3.3
Aggravated Assault	281	4.6	4.3	7.5	11.7	6.0	14.9	14.2	13.5	10.7	16.0	2.5	2.5	80.4	3.2
Assault with Weapon/CBH <sup>2</sup>	6,130	4.6	4.3	7.0	11.2	6.8	14.3	13.2	13.5	12.6	14.1	4.5	2.3	81.3	2.9
Assault	35,431	3.3	5.2	7.1	12.3	6.0	14.7	13.6	13.9	12.8	13.9	4.6	2.2	81.7	2.8
Discharge Firearm with Intent	17	-	5.9	5.9	11.8	-	23.5	-	17.6	11.8	29.4	5.9	-	88.2	
Assault Peace Officer	477	-	-	0.2	0.2	0.2	10.1	23.5	16.4	5.2	4.4	-	0.6	60.4	39.4
Other Assaults	433	3.7	3.7	4.8	8.5	6.5	13.9	12.0	10.6	9.5	11.3	5.1	4.2	73.0	14.8
Assault - Total	50,336	6.0	6.6	8.3	14.9	6.4	14.2	12.8	12.7	11.5	12.5	4.1	2.0	76.2	3.0
Other Sexual Offences	1,070	45.5	27.0	11.5	38.5	3.0	3.6	1.9	1.2	1.6	2.5	1.0	0.4	15.2	0.7
Kidnapping/Hostage Taking	922	4.3	5.7	9.4	15.2	10.1	18.8	13.4	9.3	9.0	10.4	3.5	3.3	77.8	2.7
Abduction	123	69.9	15.4	5.7	21.1	-	-	-	-	-	-	-	-	-	8.9
Robbery	6,576	1.0	3.0	5.7	8.7	9.2	19.4	9.6	7.9	8.9	15.3	9.0	8.9	88.2	2.1
Extortion	155	3.2	9.0	6.5	15.5	6.5	7.7	11.0	12.9	9.0	10.3	11.0	9.0	77.4	3.9
Criminal Harassment	4,450	1.0	2.5	4.6	7.1	5.1	15.2	15.0	16.3	13.5	16.4	5.3	2.3	89.0	2.9
Other	5,636	3.2	4.4	6.8	11.2	4.7	12.8	12.2	13.5	13.6	16.3	6.7	2.6	82.2	3.4
Total Violations Against the Person	69,494	5.7	6.1	7.7	13.8	6.4	14.5	12.4	12.3	11.3	13.1	4.8	2.7	77.6	2.9

urce: Incident-based UCR, Policing Services Program, Canadian Centre for Justice Statistics.

te: Data are a non-representative sample of 169 police departments, representing 46% of the national volume of crime.

Relationship establishes the identity of the accused (spouse, friend) relative to a victim at the time the incident occurred. Spouse and ex-spouse denote marriage or common-law.

Other weapons include weapons such as poison or motor vehicles and where a weapon was used but its type was unknown.

Other family includes child, sibling, grandparents, aunts, uncles, cousins, and all others related to the victim either by blood or marriage. Friend includes long-term and/or close relationship with the victims (includes intimates), also includes ex-friends and ex-intimates.

Unknown is coded when the identity of the accused is not known or the relationship cannot be established.

**Table 4.12** Total Violations Against the Person, by Age and Gender\* of the Victim, 1998 - Concluded

	Total	< 12	Y	outh 12-1	17				,	Adult 18	+				Age Un-
			12-14	15-17	Total	18-19	20-24	25-29	30-34	35-39	40-49	50-59	60 +	Total	knowr
								perce	ntage						
MALE VICTIMS															
Homicide <sup>1</sup>	189	9.5	-	3.2	3.2	4.8	8.5	8.5	14.3	12.7	15.3	7.9	13.2	85.2	2.7
Criminal Negligence/Other Violations	22	4.2		0.7	0.7	0.7	21.7	12.0	0.7	0.7	17.4	4.0		00.7	4.
Causing Death	23	4.3	- 2.0	8.7	8.7	8.7	21.7	13.0	8.7	8.7	17.4	4.3	2.0	82.6	4.3
Attempt/Conspire Murder Sexual Assault -Total	355 <b>1,376</b>	1.4 <b>48.3</b>	2.0 <b>14.7</b>	4.5 <b>12.1</b>	6.5 <b>26.7</b>	8.5 <b>3.3</b>	19.2 <b>8.1</b>	14.9 <b>3.3</b>	13.0 <b>3.4</b>	12.4 <b>2.0</b>	11.0 <b>2.7</b>	3.9 <b>0.7</b>	2.8 <b>0.3</b>	85.6 <b>23.8</b>	6.5 <b>1.2</b>
Aggravated Sexual Assault	1,376	<b>46.3</b> 27.8	14.7	22.2	22.2	3.3	44.4	3.3	3.4	2.0	5.6	0.7	0.3	50.0	1.2
Sexual Assault with Weapon	23	13.0	13.0	21.7	34.8	4.3	8.7	21.7	4.3	_	8.7	_	_	47.8	4.3
Sexual Assault	1,335	49.1	14.9	11.8	26.7	3.4	7.6	3.1	3.4	2.0	2.5	0.7	0.3	23.0	1.2
Non-Sexual Assault - Total	50,434	5.6	7.2	8.8	16.0	5.9	12.2	11.7	11.3	9.9	12.8	5.6	2.7	72.2	6.2
Aggravated Assault	1.054	2.7	2.4	8.8	11.2	10.8	19.5	13.8	10.2	8.5	12.9	5.3	2.2	83.3	2.8
Assault with Weapon/CBH <sup>2</sup>	12,328	3.7	5.6	9.3	14.9	8.0	15.3	12.6	11.6	10.1	12.4	5.2	2.3	77.5	3.8
Assault	32,719	7.1	8.8	9.6	18.4	5.6	11.5	10.4	10.7	10.0	13.5	6.3	3.1	71.2	3.3
Discharge Firearm with Intent	58	5.2	5.2	13.8	19.0	24.1	10.3	12.1	6.9	8.6	5.2	5.2	1.7	74.1	1.7
Assault Peace Officer	3,125	-	-	-	-	0.2	6.1	21.3	17.0	10.5	8.3	1.5	0.2	65.0	35.0
Other Assaults	1,150	3.1	2.0	3.7	5.7	2.9	10.0	12.3	10.3	5.4	6.2	2.3	1.7	51.0	40.1
Assault - Total	51,810	6.8	7.4	8.9	16.3	5.9	12.1	11.5	11.1	9.7	12.5	5.5	2.6	70.9	6.1
Other Sexual Offences	370	60.5	20.3	8.1	28.4	2.2	3.0	1.1	1.1	1.4	1.4	0.5	0.3	10.8	0.3
Kidnapping/Hostage Taking	498	7.8	4.6	9.2	13.9	7.2	14.3	10.0	7.8	6.8	13.7	8.4	7.2	75.5	2.8
Abduction	133 10.842	84.2 2.7	12.8	2.3 15.1	15.0 27.5	9.3	13.9	8.0	7.2	7.2	11.4	6.6	4.6	68.0	0.8 1.7
Robbery Extortion	10,842	5.0	12.4 13.8	12.9	27.5 26.7	3.9	8.0	8.4	5.6	12.1	14.7	7.5	6.3	66.4	1.7
Criminal Harassment	1,237	2.3	2.8	3.6	6.5	2.7	7.4	10.1	14.3	13.7	21.0	11.7	6.4	87.3	4.0
Other	5,939	4.3	3.6	5.8	9.4	4.4	9.3	10.1	13.2	12.5	19.3	9.4	3.5	81.6	4.7
Total Violations Against the Person	71,860	6.3	7.8	9.5	17.2	6.2	12.0	10.7	10.6	9.6	13.0	6.1	3.1	71.3	5.2
TOTAL VICTIMS															
Homicide <sup>1</sup>	271	10.3	1.5	3.3	4.8	3.7	10.0	7.4	13.3	11.8	15.9	8.5	12.5	83.0	1.8
Criminal Negligence/Other Violations					400		45.0	40.5	45.0	40.5	40.5				
Causing Death	40	5.0	2.5	7.5	10.0	7.5	15.0	12.5	15.0	12.5	12.5	2.5	5.0	82.5	2.5
Attempt/Conspire Murder Sexual Assault -Total	482 <b>8,946</b>	2.3 <b>24.8</b>	2.3 <b>15.7</b>	3.9 <b>14.8</b>	6.2 <b>30.5</b>	8.1 <b>7.2</b>	18.3 <b>11.8</b>	13.7 <b>7.2</b>	12.7 <b>5.8</b>	11.8 <b>4.6</b>	11.6 <b>5.1</b>	5.2 <b>1.3</b>	3.3 <b>0.6</b>	84.6 <b>43.6</b>	6.8 <b>1.1</b>
Aggravated Sexual Assault	<b>6,946</b> 95	13.7	9.5	13.7	23.2	8.4	14.7	9.5	14.7	4.0	7.4	1.3	2.1	62.1	1.1
Sexual Assault with Weapon	233	5.2	7.7	15.7	23.2	11.6	18.0	14.2	9.9	6.9	8.2	0.9	0.4	70.0	1.7
Sexual Assault	8,618	25.5	15.9	14.8	30.8	7.0	11.6	7.0	5.6	4.5	5.0	1.3	0.6	42.6	1.1
Non-Sexual Assault - Total	93,393	4.6	6.1	8.0	14.1	6.0	13.3	12.6	12.4	11.2	13.2	5.1	2.5	76.2	5.0
Aggravated Assault	1,337	3.1	2.8	8.5	11.3	9.8	18.6	13.8	10.9	9.0	13.5	4.7	2.2	82.6	3.0
Assault with Weapon/CBH <sup>2</sup>	18,483	4.0	5.1	8.5	13.7	7.6	15.0	12.8	12.2	10.9	13.0	4.9	2.3	78.7	3.6
Assault	68,201	5.1	6.9	8.3	15.2	5.8	13.2	12.1	12.3	11.4	13.7	5.4	2.6	76.6	3.1
Discharge Firearm with Intent	77	3.9	5.2	11.7	16.9	18.2	13.0	9.1	9.1	9.1	10.4	5.2	1.3	75.3	3.9
Assault Peace Officer	3,685	-	-	0.1	0.1	0.2	6.5	21.1	16.5	9.6	7.6	1.2	0.2	62.9	37.0
Other Assaults	1,610	3.2	2.4	4.0	6.4	3.8	10.9	12.0	10.2	6.4	7.5	3.0	2.3	56.1	34.2
Assault - Total	102,339	6.4	7.0	8.6	15.5	6.1	13.2	12.1	11.8	10.6	12.5	4.8	2.3	73.4	4.7
Other Sexual Offences	1,440	49.4	25.3	10.6	35.9	2.8	3.5	1.7	1.2	1.5	2.2	0.9	0.3	14.1	0.6
Kidnapping/Hostage Taking	1,423	5.6	5.3	9.3	14.7	9.1	17.1	12.2	8.8	8.2	11.5	5.2	4.6	76.8	3.0
Abduction	256	77.3	14.1	3.9	18.0	-	45.5	-		-	-		-	-	4.7
Robbery	17,431	2.1	8.8	11.6	20.4	9.2	15.9	8.6	7.5	7.8	12.9	7.5	6.2	75.6	1.9
Extortion	621	4.5	12.6	11.3	23.8	4.5	7.9	9.0	7.6	11.3	13.5	8.5	6.9	69.2	2.4
Criminal Harassment Other	5,688 11,595	1.2 3.8	2.6 4.0	4.4 6.3	7.0 10.3	4.6 4.5	13.5 11.0	13.9 11.2	15.9 13.3	13.5 13.0	17.4 17.8	6.7 8.0	3.2 3.0	88.6 81.8	3.2 4.1
	•														
Total Violations Against the Person	141,586	6.0	7.0	8.6	15.5	6.3	13.2	11.5	11.4	10.4	13.0	5.4	2.9	74.3	4.2

Source: Incident-based UCR, Policing Services Program, Canadian Centre for Justice Statistics

Note: Data are a non-representative sample of 169 police departments, representing 46% of the national volume of crime.

\* Gender breakdowns may not add to the total because in some situations the gender of the person was not identified.

1 Homicide characteristics reported to UCR may not match those on the Homicide data base. For detailed analysis on homicides in Canada, refer to the Homicide base.

2 CBH is an abbreviation for causing bodily harm.

**Table 4.13** Selected Violations Against the Person\*, by Gender of Victim and Accused, 1998

\	\/:-\t:			Accused <sup>1</sup>	
Violation	Victim		Female	Male	Total No.
Homicide	Female	Percentage	5.6	36.8	61
	Male Total	Percentage Number	7.6 19	50.0 125	83 144
	Total	Number	17	125	144
Attempt/Conspire Murder	Female	Percentage	5.3	30.9	96
	Male	Percentage	9.1	54.7	169
	Total	Number	38	227	265
Sexual Assault (1,2,3)	Female	Percentage	0.8	83.5	3,813
<b>,</b> , , ,	Male	Percentage	0.8	14.9	709
	Total	Number	73	4,449	4,522
Assault (1,2,3)	Female	Percentage	9.1	44.8	30,502
7155ddit (1,2,0)	Male	Percentage	7.1	38.9	26,060
	Total	Number	9,203	47,359	56,562
Other Sexual Offences	Female	Percentage	1.6	72.7	603
Other Sexual Offences	Male	Percentage	0.7	25.0	209
	Total	Number	19	793	812
Kidnapping/Hostage Taking	Female	Percentage	1.6	79.6	619
Thanapping/Trootago raining	Male	Percentage	1.2	17.7	144
	Total	Number	21	742	763
Abduction	Female	Percentage	20.7	27.0	53
Abduction	Male	Percentage	16.2	36.0	58
	Total	Number	41	70	111
Robbery	Female	Percentage	2.6	40.4	1,644
Robberty	Male	Percentage	2.3	54.7	2,179
	Total	Number	186	3,637	3,823
Extortion	Female	Percentage	4.6	22.5	77
Extortion	Male	Percentage	9.2	63.7	207
	Total	Number	39	245	284
Criminal Harassment	Female	Percentage	7.8	71.3	2,870
	Male	Percentage	7.2	13.6	758
	Total	Number	547	3081	3,628
Total Violations Against the Person	Female	Percentage	7.9	46.2	44,781
~	Male	Percentage	6.6	39.2	37,933
	Total	Number	12,003	70,711	82,714

Source: Incident-based UCR, Policing Services Program, Canadian Centre for Justice Statistics.

Note: Data are a non-representative sample of 169 police departments, representing 46% of the national volume of crime.

\* Excludes incidents involving multiple accused and incidents where gender is unknown.

Counts the number of individual victimizations by sex of victim and accused.

1 Refers to any person who has been identified by police as being involved in a criminal incident and against whom an information could be laid as a result of sufficient evidence/information. Includes persons charged and persons not charged for a variety of reasons. Please refer to Section 6.32 of this report for further detail.

Table 4.14 Number of Adults and Youths Accused<sup>1</sup> in Criminal Incidents\*, 1998

		1	Total
		Number	Percentage
Violent	Under 12	887	1.0
	Youths (12-17)	16,173	17.5
	Adults (18+)	75,022	81.1
	Unknown	409	0.4
	Total	92,491	100.0
Property	Under 12	3,502	2.0
	Youths (12-17)	48,475	27.6
	Adults (18+)	122,859	70.1
	Unknown	512	0.3
	Total	175,348	100.0
Other Criminal Code	Under 12	167	0.2
	Youths (12-17)	12,455	14.8
	Adults (18+)	71,270	84.7
	Unknown	266	0.3
	Total	84,158	100.0
Total Criminal Code	Under 12	4,556	1.3
	Youths (12-17)	77,103	21.9
	Adults (18+)	269,151	76.5
	Unknown	1,187	0.3
	Total	351,997	100.0

**Table 4.15** Total Accused<sup>1</sup> of Violent Incidents by Age and Gender\*, 1998

	Total	< 12	Yo	outh 12-1	7					Adult 18	+				Age
			12-14	15-17	Total	18-19	20-24	25-29	30-34	35-39	40-49	50-59	60 +	Total	Un- knowr
								perce	ntage						
FEMALE ACCUSED															
Homicide <sup>2</sup>	27	_	_	_	_	3.7	22.2	40.7	14.8	3.7	11.1	_	3.7	100.0	
Criminal Negligence/Other Violations	2,					0.7	22.2	10.7	11.0	0.7			0.7	100.0	
Causing Death	6														_
Attempt/Conspire Murder	45	_	4.4	4.4	8.9	6.7	8.9	8.9	17.8	28.9	11.1	6.7	2.2	91.1	
Sexual Assault -Total	108	5.6	11.1	10.2	21.3	4.6	14.8	8.3	10.2	13.9	12.0	7.4	1.9	73.1	
Aggravated Sexual Assault	1														
Sexual Assault with Weapon	0														
Sexual Assault	107	5.6	11.2	10.3	21.5	4.7	15.0	8.4	9.3	14.0	12.1	7.5	1.9	72.9	
Non-Sexual Assault-Total	11,619	0.7	11.0	14.2	25.2	6.0	11.7	11.7	13.5	12.5	12.6	3.8	1.5	73.5	0.6
Aggravated Assault	135	-	5.2	9.6	14.8	11.9	17.8	16.3	13.3	14.1	8.9	2.2	0.7	85.2	
Assault with Weapon/CBH <sup>3</sup>	2,160	0.8	7.4	11.9	19.2	7.3	13.5	13.3	13.9	13.5	12.5	4.1	1.3	79.5	0.5
Assault	8,586	0.7	12.7	15.1	27.7	5.6	11.0	11.2	13.2	12.0	12.5	3.7	1.7	70.8	0.7
Discharge Firearm with Intent	1														
Assault Peace Officer	593	-	3.2	12.6	15.9	7.1	14.0	12.0	16.4	14.2	14.7	5.1	0.7	84.0	0.2
Other Assaults	144	-	4.2	9.0	13.2	5.6	16.7	11.8	17.4	14.6	16.0	4.9	-	86.8	
Assault - Total	11,727	0.7	11.0	14.2	25.2	6.0	11.8	11.7	13.5	12.5	12.6	3.9	1.5	73.5	0.6
Other Sexual Offences	22	4.5	13.6	4.5	18.2	4.5	9.1	4.5	13.6	13.6	9.1	13.6	9.1	77.3	
Kidnapping/Hostage Taking	89	-	20.2	20.2	40.4	5.6	15.7	19.1	10.1	2.2	5.6	1.1	-	59.6	
Abduction	38	-	-	2.6	2.6	-	13.2	23.7	15.8	26.3	15.8	2.6	-	97.4	
Robbery	664	0.8	16.4	27.3	43.7	11.4	8.6	14.3	8.4	5.9	6.0	0.6	0.2	55.4	0.2
Extortion	67	-	9.0	14.9	23.9	7.5	19.4	10.4	10.4	13.4	9.0	6.0	-	76.1	
Criminal Harassment	583	0.3	3.4	5.0	8.4	2.9	9.4	11.8	13.9	16.1	24.4	8.9	2.6	90.1	1.2
Other	1,092	0.7	7.9	14.1	22.0	5.6	12.1	13.8	13.7	10.7	13.5	4.4	1.8	75.6	1.6
Total Violations Against the Person	14,360	0.7	10.7	14.3	25.0	6.1	11.6	12.1	13.3	12.2	12.8	4.0	1.5	73.6	0.7

Source: Incident-based UCR, Policing Services Program, Canadian Centre for Justice Statistics.

Note: Data are a non-representative sample of 169 police departments, representing 46% of the national volume of crime.

Excludes Criminal Code traffic offences.

Refers to any person who has been identified by police as being involved in a criminal incident and against whom an information could be laid as a result of sufficient evidence/information. Includes persons charged and persons not charged for a variety of reasons. Please refer to Section 6.32 of this report for further detail.

**Table 4.15** Total Accused<sup>1</sup> of Violent Incidents by Age and Gender\*, 1998 - Concluded

	Total	< 12	Y	outh 12-1	17					Adult 18	+				Age Un
			12-14	15-17	Total	18-19	20-24	25-29	30-34	35-39	40-49	50-59	60 +	Total	knowi
								perce	ntage						
MALE ACCUSED															
Homicide <sup>2</sup>	176	-	1.1	13.1	14.2	8.0	20.5	15.9	11.4	6.3	11.9	7.4	4.0	85.2	0.
Criminal Negligence/Other Violations	32			9.4	9.4	6.3	9.4	18.8	15 4	15.6	25.0	_		90.6	
Causing Death Attempt/Conspire Murder	318	-	2.2	14.2	16.4	11.0	17.9	10.6	15.6 13.5	9.1	13.2	6.0	2.2	83.3	0.
Sexual Assault -Total	4,422	1.5	8.5	8.8	17.3	4.4	9.0	10.4	12.4	12.3	17.1	8.9	6.5	<b>80.7</b>	0.
Aggravated Sexual Assault	66	1.5	1.5	3.0	4.5	1.5	9.1	9.1	21.2	13.6	28.8	7.6	3.0	93.9	0.
Sexual Assault with Weapon	96	-	8.3	7.3	15.6	4.2	10.4	15.6	17.7	15.6	12.5	5.2	3.1	84.4	
Sexual Assault	4,260	1.6	8.6	8.9	17.5	4.5	9.0	10.0	12.2	12.2	17.0	9.0	6.6	80.4	0.
Non-Sexual Assault-Total	54,544	1.1	5.4	9.4	14.8	6.2	13.8	13.1	14.5	13.4	15.1	5.4	2.2	83.7	0.
Aggravated Assault	937	0.2	3.0	14.0	17.0	14.8	21.6	13.0	12.2	9.0	9.1	2.2	0.9	82.7	0.
Assault with Weapon/CBH <sup>3</sup>	11,573	1.0	5.4	12.2	17.6	8.5	15.8	12.8	13.6	11.5	12.8	4.4	1.8	81.2	0.
Assault	38,666	1.3	5.8	8.5	14.3	5.0	12.6	13.0	15.0	14.1	16.2	5.8	2.4	84.0	0.
Discharge Firearm with Intent	39	-	12.8	15.4	28.2	10.3	10.3	-	2.6	12.8	20.5	10.3	2.6	69.2	2.
Assault Peace Officer	2,393	-	1.0	8.0	9.0	10.3	20.0	16.0	14.3	13.7	11.2	4.1	1.2	90.9	0.
Other Assaults	936	0.7	2.7	11.0	13.7	9.0	19.0	15.1	12.6	11.8	12.7	3.5	1.8	85.5	0.
Assault - Total	58,966	1.2	5.7	9.3	15.0	6.0	13.5	12.9	14.4	13.3	15.2	5.6	2.5	83.5	0.
Other Sexual Offences	687	2.0	5.8	8.0	13.8	3.6	5.8	7.0	13.0	14.4	19.8	9.3	11.1	84.0	0.
Kidnapping/Hostage Taking	1,019	0.2	2.6	8.2	10.9	7.6	22.1	17.5	14.7	12.0	10.1	3.8	0.8	88.5	0.
Abduction	58	-	1.7	3.4	5.2	-	10.3	20.7	19.0	17.2	20.7	5.2	1.7	94.8	
Robbery	7,391	0.6	8.0	23.5	31.5	12.5	14.7	11.6	12.7	8.5	6.4	1.3	0.1	67.8	0.
Extortion	524	0.2	8.8	18.5	27.3	9.5	11.8	10.1	11.8	9.7	12.6	4.6	1.5	71.8	0.
Criminal Harassment Other	3,132 5,807	0.1 0.8	2.4 4.7	3.6 8.6	6.0 13.3	3.3 5.7	10.5 11.2	13.1 11.8	16.7 14.5	16.1 15.0	21.0 16.6	9.5 6.9	3.3 3.2	93.5 85.0	0. 0.
Other	5,807	0.8	4.7	8.0	13.3	5.7	11.2	11.8	14.5	15.0	10.0	0.9	3.2	85.0	0.
Total Violations Against the Person	78,110	1.0	5.6	10.5	16.1	6.6	13.4	12.7	14.3	13.1	14.7	5.5	2.4	82.5	0.4
TOTAL ACCUSED															
Homicide <sup>2</sup>	203	_	1.0	11.3	12.3	7.4	20.7	19.2	11.8	5.9	11.8	6.4	3.9	87.2	0.!
Criminal Negligence/Other Violations															
Causing Death	38	-	2.6	7.9	10.5	5.3	13.2	15.8	15.8	18.4	21.1	-	-	89.5	
Attempt/Conspire Murder	363	-	2.5	12.9	15.4	10.5	16.8	10.2	14.0	11.6	12.9	6.1	2.2	84.3	0.
Sexual Assault -Total	4,532	1.6	8.6	8.8	17.4	4.4	9.1	10.1	12.4	12.3	16.9	8.8	6.4	80.5	0.
Aggravated Sexual Assault	67	1.5	1.5	3.0	4.5	1.5	9.0	9.0	22.4	13.4	28.4	7.5	3.0	94.0	
Sexual Assault with Weapon	96	-	8.3	7.3	15.6	4.2	10.4	15.6	17.7	15.6	12.5	5.2	3.1	84.4	
Sexual Assault	4,369	1.7	8.7	8.9	17.6	4.5	9.1	10.0	12.1	12.2	16.9	8.9	6.5	80.2	0.
Non-Sexual Assault-Total	66,178	1.0	6.4	10.2	16.7	6.2	13.5	12.8	14.4	13.3	14.7	5.1	2.1	81.9	0.
Aggravated Assault	1,073	0.2	3.3	13.4	16.7	14.4	21.1	13.4	12.4	9.6	9.0	2.2	0.8	83.0	0.
Assault with Weapon/CBH <sup>3</sup>	13,734	1.0	5.7	12.1	17.8	8.3	15.5	12.9	13.6	11.8	12.7	4.4	1.8	80.9	0.
Assault	47,264	1.2	7.1	9.7	16.8	5.1	12.3	12.6	14.6	13.8	15.5	5.4	2.2	81.6	0.
Discharge Firearm with Intent	40	-	12.5	15.0	27.5	10.0	10.0	45.0	2.5	15.0	20.0	10.0	2.5	70.0	2.
Assault Peace Officer	2,987	- 0 (	1.5	8.9	10.4	9.7	18.8	15.2	14.8	13.8	11.9	4.3	1.1	89.6	0.
Other Assaults	1,080	0.6	2.9	10.7	13.6	8.5	18.7	14.6	13.2	12.1	13.1	3.7	1.6	85.6	0.
Assault - Total	70,710	1.1	6.6	10.1	16.7	6.0	13.2	12.7	14.2	13.2	14.8	5.3	2.3	81.8	0.
Other Sexual Offences Kidnapping/Hostage Taking	709 1,108	2.1 0.2	6.1 4.1	7.9 9.2	14.0 13.3	3.7 7.4	5.9 21.6	6.9 17.6	13.0 14.4	14.4 11.2	19.5 9.7	9.4 3.6	11.0 0.7	83.8 86.2	0. 0.
Abduction	96	0.2	1.0	9.2 3.1	4.2	7.4	11.5	21.9	17.7	20.8	18.8	4.2	1.0	95.8	U.
Robbery	8,056	0.6	1.0 8.7	23.8	4.2 32.5	12.4	14.2	21.9 11.8	17.7	8.2	6.3	4.2 1.2	0.1	95.8 66.7	0.
Extortion	8,056 591	0.6	8.7	23.8 18.1	32.5 26.9	9.3	14.2	10.2	11.7	10.2	12.2	4.7	1.4	72.3	0.
Criminal Harassment	3,715	0.2	2.6	3.8	6.4	3.3	10.3	12.9	16.3	16.1	21.6	9.4	3.2	92.9	0.
Other	6,902	0.1	5.2	9.5	14.6	5.7	11.4	12.9	14.4	14.3	16.1	6.5	3.2	92.9 83.5	1.
			6.4	11.1	17.5	6.5	13.1	12.6	14.1	12.9	14.4	5.2	2.3	81.1	0.4

Source: Incident-based UCR, Policing Services Program, Canadian Centre for Justice Statistics.

Note: Data are a non-representative sample of 169 police departments, representing 46% of the national volume of crime.

\* Gender breakdowns may not add to the total because in some situations the gender of the person was not identified.

1 Refers to any person who has been identified by police as being involved in a criminal incident and against whom an information could be laid as a result of sufficient evidence/information. Includes persons charged and persons not charged for a variety of reasons. Please refer to Section 6.32 of this report for further detail.

2 Homicide characteristics reported to UCR may not match those on the Homicide data base. For detailed analysis on homicides in Canada, refer to the Homicide Survey.

3 CBH is an abbreviation for causing bodily harm.

**Table 4.16** Total Accused<sup>1</sup> of Violations Against Property, by Age and Gender\*, 1998

	Total	< 12	Yo	outh 12-1	17				4	Adult 18	+				Age Un-
			12-14	15-17	Total	18-19	20-24	25-29	30-34	35-39	40-49	50-59	60 +	Total	known
								perce	ntage						
FEMALE ACCUSED															
Arson	191	5.2	21.5	9.4	30.9	3.1	5.2	11.0	6.8	8.4	21.5	3.7	4.2	63.9	-
Break & Enter	1,601	2.9	14.0	24.6	38.6	11.0	10.6	7.6	12.0	7.1	7.4	1.9	0.2	57.9	0.6
Motor Vehicle Theft	724	-	14.1	32.5	46.5	9.4	11.6	10.4	8.6	6.5	5.4	8.0	0.1	52.8	0.7
Theft over \$5,000	271	-	4.8	8.5	13.3	7.4	14.0	15.5	11.4	12.2	17.0	6.6	1.5	85.6	1.1
Theft \$5,000 and Under	21,897	2.1	17.8	17.0	34.8	6.1	9.6	8.7	9.1	9.5	10.9	5.5	3.7	62.9	0.2
Have Stolen Goods	2,355	0.3	13.0	18.3	31.3	7.6	11.8	9.2	11.1	11.8	13.0	2.6	1.1	68.3	0.2
Fraud	6,463	0.1	0.9	6.8	7.6	7.3	18.7	16.9	17.3	14.0	13.6	3.2	8.0	91.8	0.5
Mischief	1,972	7.6	11.5	15.7	27.2	5.9	10.6	10.4	11.7	11.6	10.6	2.8	1.1	64.7	0.5
Total Violations Against Property	35,474	1.9	13.7	15.7	29.4	6.7	11.5	10.3	11.0	10.4	11.3	4.5	2.6	68.4	0.3
MALE ACCUSED															
Arson	1,074	19.7	26.2	14.2	40.4	9.7	7.8	4.9	5.6	4.5	4.1	2.1	0.7	39.5	0.4
Break & Enter	31,040	0.9	6.4	22.5	28.9	15.3	18.1	12.3	9.2	7.9	6.3	0.8	0.1	70.1	0.2
Motor Vehicle Theft	9,701	0.1	6.0	28.4	34.4	17.3	19.0	10.9	8.0	5.1	3.8	1.0	0.2	65.3	0.2
Theft over \$5,000	1,813	0.4	3.8	19.4	23.2	11.4	17.4	13.9	12.5	8.1	8.7	2.8	1.3	76.1	0.4
Theft \$5,000 and Under	49,859	2.1	10.8	18.8	29.6	9.8	12.4	9.5	10.5	9.5	10.5	3.7	2.2	68.1	0.2
Have Stolen Goods	12,411	0.2	6.3	17.8	24.1	12.7	18.1	12.6	11.2	8.7	9.4	2.3	0.6	75.7	0.1
Fraud	17,116	0.1	1.0	5.8	6.8	8.0	19.0	19.0	15.8	12.8	12.6	4.4	1.0	92.5	0.6
Mischief	16,819	7.4	14.8	20.7	35.5	10.6	14.3	8.2	7.9	6.7	6.0	1.9	0.9	56.6	0.5
Total Violations Against Property	139,833	2.0	8.4	18.8	27.2	11.7	15.7	11.5	10.4	8.8	8.7	2.6	1.1	70.5	0.3
TOTAL ACCUSED															
Arson	1,266	17.5	25.5	13.5	39.0	8.7	7.4	5.8	5.8	5.1	6.7	2.4	1.3	43.1	0.3
Break & Enter	32,643	1.0	6.7	22.6	29.3	15.1	17.8	12.1	9.3	7.9	6.3	0.9	0.1	69.5	0.2
Motor Vehicle Theft	10,426	0.1	6.6	28.7	35.3	16.7	18.5	10.9	8.0	5.2	3.9	1.0	0.2	64.4	0.2
Theft over \$5,000	2,085	0.3	3.9	17.9	21.9	10.9	17.0	14.1	12.4	8.6	9.7	3.3	1.3	77.3	0.5
Theft \$5,000 and Under	71,767	2.1	12.9	18.3	31.2	8.7	11.5	9.3	10.1	9.5	10.6	4.2	2.6	66.5	0.2
Have Stolen Goods	14,768	0.2	7.3	17.9	25.2	11.9	17.1	12.1	11.2	9.2	9.9	2.4	0.7	74.5	0.1
Fraud	23,591	0.1	1.0	6.1	7.0	7.8	18.9	18.4	16.2	13.1	12.9	4.1	0.9	92.3	0.6
Mischief	18,802	7.4	14.5	20.2	34.7	10.1	13.9	8.4	8.3	7.2	6.5	2.0	0.9	57.4	0.5
Total Violations Against Property	175,348	2.0	9.5	18.2	27.6	10.7	14.9	11.3	10.5	9.1	9.2	3.0	1.4	70.1	0.3

Source: Incident-based UCR, Policing Services Program, Canadian Centre for Justice Statistics.

Note: Data are a non-representative sample of 169 police departments, representing 46% of the national volume of crime.

\* Gender breakdowns may not add to the total because in some situations the gender of the person was not identified.

Refers to any person who has been identified by police as being involved in a criminal incident and against whom an information could be laid as a result of sufficient evidence/information. Includes persons charged and persons not charged for a variety of reasons. Please refer to Section 6.32 of this report for further detail.

Table 4.17 Total Accused<sup>1</sup> of Other Criminal Code Incidents by Age and Gender\*, 1997

	Total	< 12	Yo	outh 12-1	7				A	Adult 18	+				Age Un-
			12-14	15-17	Total	18-19	20-24	25-29	30-34	35-39	40-49	50-59	60 +	Total	known
								perce	ntage						
FEMALE ACCUSED															
Prostitution	2,372		0.5	4.2	4.6	6.1	18.3	20.7	21.3	15.3	12.0	1.5	0.2	95.3	-
Disturb the Peace	331	0.3	5.7	14.5	20.2	7.9	14.8	10.6	15.7	11.2	13.0	4.5	1.5	79.2	0.3
Public Morals <sup>2</sup>	123	0.8	3.3	3.3	6.5	4.9	14.6	15.4	22.0	20.3	11.4	3.3	-	91.9	0.8
Firearms, Offensive Weapons	325	-	6.8	14.5	21.2	10.2	15.1	12.6	11.1	8.6	13.2	5.8	1.8	78.5	0.3
Threatening/Harassing Phone Calls	1,007	0.9	6.7	7.3	14.0	6.0	11.2	11.4	14.9	11.7	17.0	7.5	2.3	82.0	3.1
Offences against the Administration of Law <sup>3</sup>	9,699	0.1	6.8	15.7	22.5	7.5	14.9	14.6	15.6	12.2	10.0	1.9	0.6	77.3	0.1
Other <sup>4</sup>	2,004	0.5	5.7	11.0	16.7	5.7	12.2	11.9	14.6	14.8	14.1	5.9	2.1	81.4	1.4
Other Criminal Code Violations	15,861	0.2	5.7	12.7	18.4	7.0	14.9	14.8	16.2	13.0	11.4	2.8	0.9	81.0	0.4
MALE ACCUSED															
Prostitution	2,200	-	_	1.0	1.0	2.5	11.7	15.6	17.4	17.5	20.8	9.2	4.3	98.9	0.1
Disturb the Peace	1,730	0.3	2.1	8.7	10.8	10.6	23.2	14.2	10.6	11.1	13.2	4.1	1.7	88.8	0.1
Public Morals <sup>2</sup>	1,261	1.0	4.2	4.4	8.6	3.6	8.3	10.0	14.3	16.8	20.1	9.1	7.7	89.9	0.5
Firearms, Offensive Weapons	3,409	1.3	6.6	18.9	25.6	12.6	15.3	9.1	7.2	8.3	10.6	6.1	3.8	73.0	0.1
Threatening/Harassing Phone Calls	2,064	0.3	3.4	6.9	10.4	5.1	12.4	14.8	14.4	12.6	17.0	6.3	4.4	87.0	2.3
Offences against the Administration of Law <sup>3</sup>	46,061	-	2.8	11.2	14.1	10.7	18.7	14.0	14.2	12.0	11.9	3.2	1.0	85.8	0.1
Other <sup>4</sup>	11,510	0.4	3.5	10.8	14.3	7.9	13.7	12.6	13.8	13.4	14.5	6.1	2.7	84.9	0.5
Other Criminal Code Violations	68,235	0.2	3.1	10.9	14.0	9.8	17.2	13.6	13.8	12.3	12.9	4.3	1.8	85.6	0.2
TOTAL ACCUSED															
Prostitution	4,574	_	0.2	2.6	2.9	4.4	15.1	18.2	19.4	16.3	16.2	5.2	2.1	97.0	0.1
Disturb the Peace	2,061	0.3	2.7	9.6	12.3	10.2	21.8	13.6	11.5	11.1	13.2	4.2	1.6	87.2	0.1
Public Morals <sup>2</sup>	1,387	1.0	4.1	4.3	8.4	3.7	8.9	10.5	14.9	17.1	19.3	8.6	7.0	89.9	0.7
Firearms, Offensive Weapons	3,734	1.2	6.6	18.6	25.2	12.4	15.3	9.4	7.5	8.3	10.8	6.1	3.6	73.4	0.1
Threatening/Harassing Phone Calls	3,071	0.5	4.5	7.1	11.6	5.4	12.0	13.7	14.6	12.3	17.0	6.7	3.7	85.4	2.6
Offences against the Administration of Law <sup>3</sup>	55,778	0.1	3.5	12.0	15.6	10.2	18.1	14.1	14.4	12.0	11.5	3.0	1.0	84.3	0.1
Other <sup>4</sup>	13,553	0.4	3.8	10.8	14.6	7.6	13.5	12.5	13.9	13.6	14.4	6.1	2.6	84.1	0.9
Other Criminal Code Violations	84,158	0.2	3.6	11.2	14.8	9.2	16.8	13.8	14.2	12.4	12.6	4.0	1.6	84.7	0.3

Source: Incident-based UCR, Policing Services Program, Canadian Centre for Justice Statistics.

Note: Data are a non-representative sample of 169 police departments, representing 46% of the national volume of crime.

\* Gender breakdowns may not add to the total because in some stitutions the gender of the person was not identified.

\* Refers to any person who has been identified by police as being involved in a criminal incident and against whom an information could be laid as a result of sufficient evidence/information. Includes persons charged and persons not charged for a variety of reasons. Please refer to Section 6.32 of this report for further detail.

\* Public Morals includes violations such as indecent acts, and disorderly conduct.

\* Offences against the administration of institute of institute in public or public policy of the probation obstruction obstruction described to the comply of the probation obstruction obstruction obstruction in the comply of the comply of the probation obstruction obstruction.

Offences against the administration of justice include escape custody, prison breach, fail to comply/ appear, breach of probation, obstructing justice, etc.

Other includes any remaining Criminal Code violations not included above (e.g., counterfeiting, gaming and betting, trespass at night, offences against public order and offences vs person and reputation).

**Table 4.18** Total Accused<sup>1</sup> of Criminal Code Traffic Violations by Age and Gender\*, 1998

	Total	Youth < 18			Adult 18 +								Age Un-	
		< 16	16-17	Total	18-19	20-24	25-29	30-34	35-39	40-49	50-59	60 +	Total	known
							perce	ntage						
FEMALE ACCUSED														
Impaired Operation - Total	3,146	0.2	0.9	1.0	3.9	11.6	12.8	17.8	18.6	23.9	8.0	2.4	98.9	0.1
Causing Death	4													-
Causing Bodily Harm	58	-	1.7	1.7	6.9	17.2	19.0	17.2	15.5	17.2	3.4	1.7	98.3	
Over 80 mg	2,945	0.2	0.9	1.1	4.0	11.7	12.9	17.6	18.4	23.9	8.0	2.4	98.9	0.
Fail to Provide Breath/Blood	139	-	-	-	0.7	7.2	10.1	20.9	22.3	27.3	9.4	2.2	100.0	
Dangerous Operation	144	4.9	7.6	12.5	6.9	14.6	13.2	13.2	15.3	18.1	5.6	0.7	87.5	
Other <sup>2</sup>	408	2.2	2.9	5.1	6.1	10.8	12.7	14.7	13.7	18.4	11.0	7.4	94.9	
Total Criminal Code Traffic Violations	3,698	0.6	1.4	1.9	4.3	11.6	12.8	17.3	17.9	23.0	8.2	2.8	98.0	0.
MALE ACCUSED														
Impaired Operation - Total	28,200	0.1	0.8	0.8	4.5	15.0	13.5	14.8	15.7	21.8	9.6	4.3	99.1	
Causing Death	31	-	3.2	3.2	3.2	32.3	16.1	6.5	6.5	25.8	6.5	-	96.8	
Causing Bodily Harm	404	0.2	1.5	1.7	7.7	19.8	11.4	13.9	11.6	15.8	11.6	6.4	98.3	
Over 80 mg	26,893	-	0.8	0.8	4.6	15.0	13.5	14.8	15.7	21.8	9.6	4.2	99.1	
Fail to Provide Breath/Blood	872	0.1	0.6	0.7	2.5	11.1	16.3	15.7	17.3	23.1	9.2	4.1	99.3	
Dangerous Operation	2,243	3.2	8.9	12.0	11.2	23.0	16.2	13.1	9.8	9.6	3.6	1.4	87.9	0.
Other <sup>2</sup>	3,519	0.4	2.7	3.1	5.3	13.7	15.3	16.8	15.8	17.6	7.3	5.0	96.8	0.
Total Criminal Code Traffic Violations	33,962	0.3	1.5	1.8	5.1	15.4	13.9	14.9	15.3	20.5	8.9	4.1	98.1	0.0
TOTAL ACCUSED														
Impaired Operation - Total	31,347	0.1	0.8	0.9	4.5	14.6	13.5	15.1	16.0	22.0	9.4	4.1	99.1	
Causing Death	35	-	2.9	2.9	2.9	31.4	14.3	8.6	11.4	22.9	5.7	-	97.1	
Causing Bodily Harm	462	0.2	1.5	1.7	7.6	19.5	12.3	14.3	12.1	16.0	10.6	5.8	98.3	
Over 80 mg	29,839	0.1	0.8	0.9	4.5	14.7	13.4	15.1	16.0	22.0	9.4	4.0	99.1	
Fail to Provide Breath/Blood	1,011	0.1	0.5	0.6	2.3	10.6	15.4	16.4	18.0	23.6	9.2	3.9	99.4	
Dangerous Operation	2,387	3.3	8.8	12.1	11.0	22.5	16.0	13.1	10.1	10.1	3.7	1.3	87.9	0.
Other <sup>2</sup>	3,927	0.6	2.7	3.3	5.4	13.4	15.0	16.6	15.6	17.7	7.7	5.2	96.6	0.
Total Criminal Code Traffic Violations	37,661	0.3	1.5	1.8	5.0	15.0	13.8	15.1	15.5	20.8	8.9	4.0	98.1	

Source: Incident-based UCR, Policing Services Program, Canadian Centrre for Justice Statistics.

Note: Data are a non-representative sample of 169 police departments, representing 46% of the national volume of crime.

\* Gender breakdowns may not add to the total because in some situations the gender of the person was not identified.

Refers to any person who has been identified by police as being involved in a criminal incident and against whom an information could be laid as a result of sufficient evidence/information. Includes persons charged and persons not charged for a variety of reasons. Please refer to Section 6.32 of this report for further detail.

Other Criminal Code Traffic violations include fallure to stop/remain and driving while prohibited.

Table 4.19 Criminal Incidents by Clearance Status, 1998

	Total Incidents	Cleared	Cleared Otherwise						
		by Charge	Complainant Declines Laying Charges	Accused Involved in Other Crimes	Depart- mental Discretion	Diver- sionary Program	Other <sup>3</sup>	Total	Cleared'
	number				percentage	9			
Homicide <sup>1</sup>	255	56.9	-	-	-	_	6.3	6.3	36.9
Criminal Negligence/Other Violations Causing Death	38	84.2	-	-	-	-	5.3	5.3	10.5
Attempt/Conspire Murder	397	65.2	1.0	-	0.8	0.3	2.5	4.5	30.2
Sexual Assault -Total	8,374	35.8	7.6	0.1	5.3	0.2	5.2	18.4	45.8
Aggravated Sexual Assault	88	53.4	6.8	-	-	-	11.4	18.2	28.4
Sexual Assault with Weapon	218	35.8	4.1	-	0.5	-	3.2	7.8	56.4
Sexual Assault	8,068	35.6	7.7	0.1	5.5	0.2	5.2	18.7	45.7
Non-Sexual Assault - Total	84,246	54.1	12.1	-	4.6	1.2	3.0	20.8	25.1
Aggravated Assault	1,215	64.4	3.4	-	1.1	0.5	1.3	6.3	29.3
Assault with Weapon/CBH <sup>2</sup>	16,850	60.9	6.6	-	2.2	0.5	2.1	11.4	27.6
Assault	62,202	50.0	14.4	-	5.5	1.4	3.3	24.6	25.5
Discharge Firearm with Intent	74	40.5	1.4	0.1	1 2	1.4	4.1	6.8	52.7
Assault Peace Officer	2,785	92.0	0.5	0.1	1.2	0.9	1.6	4.3	3.7
Other Assaults	1,120	73.5	6.4	-	1.9	0.9	4.3	13.5	13.0
Assault - Total	92,620	52.4	11.7	0.1	4.6	1.1	3.2	20.6	27.0
Other Sexual Offences	1,212 1,237	35.6 64.1	6.4 3.9	0.1	4.7 0.6	0.3 0.2	10.6 0.9	22.1 5.7	42.3 30.2
Kidnapping/Hostage Taking Abduction	216	28.7	1.9	0.5	8.8	0.2	5.1	17.1	54.2
Robbery	19,572	26.6	1.3	1.1	1.0	0.9	0.4	3.9	69.4
Extortion	671	47.7	12.1	1.1	3.6	0.1	1.9	17.7	34.6
Criminal Harassment	5,376	39.7	17.6	0.4	5.5	0.1	4.6	28.8	31.5
Other	10,060	37.5	15.8	0.4	7.5	0.7	3.9	28.0	34.5
Total Violations Against the Person	131,654	46.9	10.5	0.2	4.3	0.9	2.9	18.8	34.3
Arson	6,379	7.7	0.6	0.1	2.4	0.5	3.0	6.6	85.7
Break & Enter	182,942	8.1	0.6	2.5	1.1	0.2	0.5	4.8	87.1
Motor Vehicle Theft	90,375	6.0	0.7	0.7	0.7	0.1	0.3	2.6	91.4
Theft over \$5,000	14,310	7.8	0.9	0.9	1.0	0.1	0.5	3.5	88.7
Theft \$5,000 and Under	353,976	11.8	1.4	0.3	2.5	1.3	0.7	6.2	81.9
Have Stolen Goods	11,994	86.8	0.7	0.4	2.3	1.5	1.9	6.9	6.3
Fraud	41,326	40.8	3.6	0.9	3.0	0.9	2.8	11.2	48.0
Mischief	125,543	7.4	1.8	0.1	2.2	0.4	1.0	5.5	87.1
Total Violations Against Property	826,845	12.1	1.3	0.9	1.9	0.8	0.8	5.6	82.3
Prostitution	3,997	88.0	0.1	0.7	5.0	0.1	0.3	6.1	6.0
Disturb the Peace	2,185	58.6	3.0	0.1	15.8	1.1	2.4	22.4	19.0
Public Morals	3,377	25.7	3.7	0.2	4.7	0.7	1.8	11.1	63.2
Firearms, Offensive Weapons	4,043	68.4	1.1		9.9	0.5	2.6	14.1	17.6
Threatening/Harassing Phone Calls	11,925	6.3	13.0	0.2	8.7	0.5	1.3	23.8	69.9
Offences against the Administration of Law Other	59,950 32,621	85.2 23.1	0.3 9.8	1.1 0.2	1.3 6.0	0.3 0.3	3.5 2.1	6.6 18.3	8.2 58.5
Other Criminal Code Violations - Total	118,098	57.4	4.4	0.6	4.1	0.4	2.7	12.2	30.3
Total Criminal Code (excluding traffic)	1,076,597	21.3	2.8	0.8	2.5	0.7	1.3	8.0	70.7
Impaired Operation-Total	32,366	93.0	0.1		0.8		2.8	3.7	3.3
Other CC Traffic Violations	22,008	23.6	0.1	0.1	2.3	0.2	1.8	4.6	3.3 71.7
Criminal Code Traffic - Total	54,374	64.9	0.2	-	1.4	0.1	2.4	4.1	31.0
Total Criminal Code (including traffic)	1,130,971	23.4	2.6	0.7	2.4	0.7	1.3	7.8	68.8
Drug Violations - Total	24,548	74.0	0.2	0.1	5.2	1.5	2.4	9.4	16.6
Other Federal Statutes - Total	3,033	92.3	0.2	0.7	1.9	-	1.5	4.4	3.4
TOTAL FEDERAL STATUTES	1,158,552	24.7	2.6	0.7	2.5	0.7	1.3	7.8	67.5

Source: Incident-based UCR, Policing Services Program, Canadian Centre for Justice Statistics.

Note: Data are a non-representative sample of 169 police departments, representing 46% of the national volume of crime.

1 Homicide characteristics reported to UCR may not match those on the Homicide data base. For detailed analysis on homicides in Canada, refer to the Homicide Survey.

CBH is an abbreviation for causing bodily harm.

Other types of "cleared otherwise" include suicide and death of the accused/ complainant, reasons beyond the control of the department (eg. policy), accused is less than 12 years of age, committal of accused to a mental facility, accused is in a foreign country, diplomatic immunity or the accused has already been sentenced.

Not cleared is coded when no accused has been identified in connection with the incident.

Table 4.20 Total Accused<sup>1</sup> by Charge Status, Adults and Youths, 1998

	Total	Total Cleared by Charge					Cleared Otherwise <sup>4</sup>						
		Youths	Adults	Unknown	Total	<12	Youths	Adults	Unknown	Total			
						percentage							
Homicide <sup>2</sup>	203	11.8	78.8	0.5	91.1	-	0.5	8.4	-	8.9			
Criminal Negligence/Other Violations Causing Death	38	10.5	84.2	-	94.7	-	-	5.3	-	5.3			
Attempt/Conspire Murder	363	14.6	78.2	-	92.8	-	8.0	6.1	0.3	7.2			
Sexual Assault - Total	4,532	10.3	57.9	-	68.3	1.6	7.0	22.6	0.5	31.7			
Aggravated Sexual Assault	67	3.0	71.6	-	74.6	1.5	1.5	22.4	-	25.4			
Sexual Assault with Weapon	96	13.5	70.8	-	84.4	-	2.1	13.5	-	15.6			
Sexual Assault	4,369	10.4	57.5	-	67.8	1.7	7.2	22.8	0.5	32.2			
Non-Sexual Assault - Total	66,178	10.8	64.1	0.1	75.0	1.0	5.8	17.7	0.3	25.0			
Aggravated Assault	1,073	15.3	77.4	-	92.6	0.2	1.4	5.7	0.1	7.4			
Assault with Weapon/CBH <sup>3</sup>	13,734	14.3	70.9	0.1	85.3	1.0	3.5	10.0	0.2	14.7			
Assault	47,264	9.8	60.3	0.1	70.1	1.2	7.0	21.3	0.4	29.9			
Discharge Firearm with Intent	40	20.0	65.0	2.5	87.5	-	7.5	5.0	-	12.5			
Assault Peace Officer	2,987	9.3	86.3	-	95.6	-	1.1	3.2	0.1	4.4			
Other Assault	1,080	10.8	73.8	0.1	84.7	0.6	2.8	11.9	-	15.3			
Assault - Total	70,710	10.8	63.7	0.1	74.6	1.1	5.9	18.1	0.4	25.4			
Other Sexual Offences	709	6.6	55.3	-	61.9	2.1	7.3	28.5	0.1	38.1			
Kidnapping/Hostage Taking	1,108	12.5	80.1	-	92.6	0.2	0.7	6.1	0.4	7.4			
Abduction	96	1.0	67.7	-	68.8	-	3.1	28.1	_	31.3			
Robbery	8,056	28.0	60.6	_	88.7	0.6	4.5	6.1	0.1	11.3			
Extortion	591	20.1	56.0	_	76.1	0.2	6.8	16.2	0.7	23.9			
Criminal Harassment	3,715	2.3	56.6	0.1	58.9	0.1	4.1	36.4	0.5	41.1			
Other	6,902	7.7	49.1	-	56.8	0.8	7.0	34.4	1.0	43.2			
Total Violations Against the Person	92,491	11.8	62.3	0.1	74.1	1.0	5.7	18.8	0.4	25.9			
Arson	1,266	15.2	32.8	-	47.9	17.5	23.9	10.3	0.3	52.1			
Break & Enter	32,643	19.2	44.7	-	64.0	1.0	10.1	24.8	0.1	36.0			
Motor Vehicle Theft	10,426	25.2	47.6	-	72.8	0.1	10.0	16.8	0.2	27.2			
Theft over \$5,000	2,085	15.0	59.8	-	74.8	0.3	6.9	17.6	0.4	25.2			
Theft \$5,000 and Under	71,767	15.7	52.0	-	67.7	2.1	15.5	14.5	0.2	32.3			
Have Stolen Goods	14,768	21.6	70.4	-	92.0	0.2	3.6	4.1	-	8.0			
Fraud	23,591	4.8	74.6	0.1	79.6	0.1	2.2	17.7	0.5	20.4			
Mischief	18,802	16.7	41.9	-	58.6	7.4	18.0	15.5	0.5	41.4			
Total Violations Against Property	175,348	16.0	53.8	-	69.9	2.0	11.6	16.2	0.3	30.1			
Prostitution	4,574	2.7	91.7	0.1	94.4	-	0.2	5.3	-	5.6			
Disturb the Peace	2,061	7.5	64.3	-	71.9	0.3	4.8	22.9	0.1	28.1			
Public Morals	1,387	3.2	67.3	0.3	70.8	1.0	5.1	22.6	0.4	29.2			
Firearms, Offensive Weapons	3,734	18.7	64.8	-	83.4	1.2	6.5	8.7	0.1	16.6			
Threatening/Harassing Phone Calls	3,071	1.4	24.2	-	25.7	0.5	10.1	61.2	2.5	74.3			
Offences against the Administration of Law	55,778	14.6	78.3	0.1	93.0	0.1	1.0	6.0	-	7.0			
Other	13,553	8.9	54.1	0.3	63.3	0.4	5.7	30.0	0.6	36.7			
Other Criminal Code Violations	84,158	12.4	72.0	0.1	84.5	0.2	2.4	12.7	0.2	15.5			
Total Criminal Code (excluding traffic)	351,997	14.0	60.4	0.1	74.5	1.3	7.9	16.1	0.3	25.5			
Impaired Operation - Total	31,347	0.8	95.4	-	96.2	-	0.1	3.7	-	3.8			
Other CC Traffic Violations	6,314	5.8	77.9	-	83.7	-	0.8	15.4	-	16.3			
Criminal Code Traffic - Total	37,661	1.6	92.4	-	94.1	-	0.2	5.7	-	5.9			
Total Criminal Code (Including traffic)	389,658	12.8	63.5	0.1	76.4	1.2	7.1	15.1	0.3	23.6			
	05 /50	12.7	74.8	-	87.4	0.1	7.0	5.4	_	12.6			
Drug Violations - Total	25,652	12.7	74.0	=	07.4	0.1	7.0	J.4		12.0			
Drug Violations - Total Other Federal Statutes - Total	25,652 3,044	62.3	32.0	0.8	95.1	0.1	3.2	1.6	-	4.9			

Source: Incident-based UCR, Policing Services Program, Canadian Centre for Justice Statistics.

Note: Data are a non-representative sample of 169 police departments, representing 46% of the national volume of crime.

1 Refers to any person who has been identified by police as being involved in a criminal incident and against whom an information could be laid as a result of sufficient evidence/information. Includes persons charged and persons not charged for a variety of reasons. Please refer to Section 6.32 of this report for further detail.

2 Homicide characteristics reported to UCR may not match those on the Homicide data base. For detailed analysis on homicides in Canada, refer to the Homicide Survey.

CBH is an abbreviation for causing bodily harm.

Cleared otherwise includes suicide or death of the accused, diplomatic immunity, complainant declines to lay charges, department discretion, etc.

## Chapter 5

## **Data Quality**

## 5.1 Authority

The authority to collect UCR statistics is provided under the Statistics Act, Revised Statutes of Canada, 1985, Chapter S19.

## 5.2 Confidentiality

Statistics Canada is prohibited by law from publishing any statistics which would divulge information obtained from the UCR Survey that relates to any identifiable respondent or individual without their previous written consent. The information reported is treated in confidence, used for statistical purposes, and published in aggregate form only. The confidentiality provisions of the *Statistics Act* are not affected by either the *Access to Information Act* or any other legislation.

#### 5.3 Uses of the Data

Data from the UCR Survey provide key information for crime analysis, resource planning and program development for the policing community. Municipal and provincial governments use the data to aid decisions about the distribution of police resources, definitions of provincial standards and for comparisons with other departments and provinces. To the federal government it provides information for policy and legislative development, evaluation of new legislative initiatives, and international comparisons. To the public, the survey offers information on the nature and extent of police-reported crime and crime trends in Canada. As well, media, academics and researchers use these data to examine specific issues about crime.

### 5.4 Coverage

#### **Aggregate UCR Survey**

The aggregate UCR Survey has produced a continuous historical record of crime data since 1962. Coverage in terms of police respondents complying with the aggregate UCR Survey is virtually 100 percent. There are approximately 1,424 separate police locations responding to the Survey, comprising about 376 different police forces. The most significant loss of information occurs in the rare situation where a police force fails to submit data to the CCJS. In this situation, estimates are calculated for that particular force.

#### Incident-based UCR Survey (UCR2)

Due to its phased implementation, the degree of coverage for the Incident-based UCR Survey is in constant flux. In 1998, the UCR2 Survey had 169 police services reporting to it, representing about 46% of the national volume of reported crime. The reader is cautioned that the incident-based UCR data are not representative of any particular region in Canada: 41% of the incidents are currently from Quebec, 35% from Ontario, 12% from Alberta, 8% from British Columbia, 3% from Saskatchewan and 1% from New Brunswick. This data set, with the exception of Quebec, is composed primarily of urban police departments. The data are not nationally or regionally representative.

Presently, most major municipal respondents report to the UCR2 Survey, thus providing good coverage of urban respondents. The key to achieving national estimates, however, is interface development with the RCMP and OMPPAC (Ontario Municipal Provincial Police Automation Co-operative) and some municipal Ontario forces. Their combined coverage is approximately 40% of the national volume of reported crime and their participation is essential to providing representative coverage of rural crime. The remaining small municipal police respondents are desirable, but not essential for the national sample.

### 5.5 Data Capture and Editing

Aggregate and incident-based UCR data are handled, processed, and stored in separate operational systems. In order to maintain historical continuity with the aggregate survey as well as comparability across police forces during implementation, detailed data obtained from the incident-based survey are tabulated in order to convert them into counts consistent with those of the aggregate survey. During production of the annual crime data, data from the Aggregate UCR Survey and aggregated data from the Revised UCR Survey are combined to create national statistics.

#### **Aggregate UCR Survey**

Data for the aggregate survey are sent to the CCJS on survey forms or in machine-readable format. Monthly counts of aggregate crime and traffic incidents are recorded by police agencies and forwarded to the CCJS approximately two weeks after monthend. These forms are visually edited for completeness and consistency and, if necessary, follow-up telephone calls are made to the respondent for clarification and correction. The crime and traffic data are transferred to an electronic format by the Data Capture Unit of Statistics Canada. All counts are verified to ensure that the information has been correctly transferred from the paper forms to tape. Machine-readable files are transferred to the mainframe environment. Some respondents submit their counts in machine-readable format, such as tape, which eliminates the initial processing procedures.

The raw data are also processed through a set of automated edit routines to further verify the counts for internal consistency. Error reports are produced and respondents are contacted to obtain correct information. Corrections are re-submitted for verification and updates. Master files of aggregate data are continually updated throughout the year and, in turn, are further processed when it is necessary to produce the year-end data.

Police departments are expected to revise submitted information if additional information becomes available (e.g., an accused has been charged for a previously reported incident). Assuming all procedures have been followed by the respondents, the UCR counts processed by the CCJS will correspond with the records maintained by police departments at year-end.

#### Incident-based UCR Survey (UCR2)

Data for the Incident-based Survey are collected from police automated operational systems by an approved extraction program and are forwarded to the CCJS in a machine-readable format with a standard record layout. Data are generally submitted to the CCJS on a monthly basis.

Upon receipt of the data by the CCJS, initial data quality procedures are applied and the data are prepared for processing by the central processing system. This central processing system performs a series of intensive edits (more than 300) on these data, including duplicate record checks, logic and format error edits and imputations. The system does not allow for errors on key variables; they will not pass the edits until they have been corrected. The outcome of the edits and imputations is documented in a series of edit reports and all processed data are stored in a database. Included in the edit reports are a summary of the number and types of records processed, a frequency count of edit failures and a listing of every record which failed an edit. All edits are examined at the CCJS with the objective of identifying possible problems with the respondent system interface or with respondent adherence to survey data requirements. Any problems are followed up with the respondent. Edit reports are also sent to the respondents for their information and data correction.

#### 5.6 Data Compilation and Verification

The data capture and correction process of both UCR surveys are ongoing activities. At present, the final counts are released to the public in July. This release follows a lengthy data production cycle which begins in December of the previous year with the preparation of interim consolidated statistics. These preliminary statistics are prepared to provide an early warning of any data problems. Problems are identified with the use of a statistical "tolerance" model specifically designed to compare a single respondent to its past behaviour and to that of similar respondents.

Non-respondents are easily identified using this model, and staff then follow-up to collect outstanding monthly counts. Respondents not submitting counts for 6 months or more are referred to as "non-respondents". A closure of a police service or seasonal operation may explain an anomaly in the data. The largest police departments responding to the UCR surveys are asked to review summary data tables for completeness and accuracy and, if necessary, adjustments are made before a master file is created. In order to create either the preliminary or final master file, the incident-based file must be converted to produce counts comparable to those produced by the aggregate survey. The converted counts, or the "Derived Aggregate Offence" data, are combined with the aggregate survey data to produce the national and provincial tables displayed in this publication. In this way, continuity is maintained with the historical crime series.

#### 5.7 Quality of the Data

Data quality is of primary concern with respect to any survey. The CCJS follows several different practices to ensure the quality of UCR data. The internal integrity of records received from respondents and the reasonableness of a respondent's counts are continually assessed through both manual and electronic editing of the data (see section 5.5 for a description of the editing processes). Where possible, UCR data are checked against independently produced respondent crime statistics such as police annual reports. Respondents are also provided toll-free telephone support to assist with any survey-related issues. Training is provided to new respondents and all respondents are provided with comprehensive user manuals which provide rules on survey scoring. The CCJS does not, however, audit respondent data.

As the aggregate and incident-based surveys operate in a significantly different manner, specific issues surrounding data quality and the procedures required to ensure it are different.

### **Aggregate UCR**

Compared to the Incident-based UCR Survey, the aggregate survey is fairly simple to operate, validate, edit and release. The aggregate master files are continually updated throughout the year, and are further processed when necessary to produce consolidated aggregate statistics. Errors identified during the editing of the data are pursued with the respondent where necessary and corrected. As the data reported to the aggregate survey are provided in the form of summary counts, problems related to counting and scoring can only be identified by assessing the reasonableness of a respondent's counts. In this regard, extensive survey support to respondents through user guides, telephone support and training is crucial to maintaining data quality.

#### Revised (Incident-based) UCR

The Revised UCR Survey captures a broad variety of data on each criminal incident. Data from this survey also undergo extensive editing during the data capture process at the CCJS. Unlike aggregate data where editing can only identify missing data and ensure that cell values tabulate correctly, incident-based data are subjected to very detailed validity and logic checks and imputations which assess a respondent's compliance with survey data requirements and ensure that only records which conform to these requirements are available for analysis. Consequently, in addition to being able to assess the overall counts of incidents, the quality of data associated with each incident can be evaluated in greater detail. Anomalies in crime reporting practices that previously lay undetected are now being corrected. As more police agencies begin to participate in the Revised UCR Survey, UCR data provide an increasingly more accurate picture of the nature of incidents reported to police in Canada.

Specific areas of concern with respect to data quality include: the variety of software interfaces used to extract incident-based UCR data; the complexity of data extraction and data capture; the different operational and administrative practices among different police forces, and; the need to accurately translate these data into aggregate counts.

### 5.8 Under-Reporting Crime

The UCR Survey collects information on only those crimes which come to the attention of the police. The UCR data, therefore, do not contain a count of all crimes in Canada: some crimes are never detected and, of those that are, some are never brought to the attention of the police. As a result, these are not reported to the survey. Furthermore, the **most serious offence** (see section 6.25) scoring rule explicitly under-counts the number of crimes coming to the attention of police. In actuality, the UCR crime statistics represent a subset of all crimes occurring in Canada, but are an accurate measure of the number of <u>incidents</u> of crime being reported to the police.

The CCJS does not undertake audits of a police department's Records Unit to ensure complete and accurate reporting. Nor does the CCJS examine records which the police have processed and described as outside the scope of the survey. As a consequence, the amount of crime which actually falls within the scope of the survey, but is not reported, is unknown. Police departments, however, have established rules governing the collection of data (coding manuals) and have designated individuals with the task of verifying the reports from which the data are extracted. Local quality control measures are in effect for respondents of the aggregate and the incident-based survey to minimize the under-reporting of crime.

The UCR Survey also under-reports crime to the extent that each year, a small number of respondents do not submit the required information. In these instances, however, the CCJS will estimate the missing data. Excluded from the list of non-respondents are police departments which were open on a seasonal basis and those that did not have any crime to report.

#### 5.9 Inter-Municipal Comparisons

Data users should consider a number of factors when comparing crime data from various municipal police forces. Differences across municipalities in their crime data can be attributed to factors such as demographic and economic differences, and police force and community characteristics. Inter-municipal differences in police policies or resources and historical changes in enforcement practices of police may drive variations in reported statistics. Statistics for certain crimes (e.g., prostitution, gambling, drug crime and traffic offences) are particularly sensitive to changes in policing practices.

Data users are also advised that populations used to calculate crime rates for municipal police agencies reflect only the resident population of the police agency's area of jurisdiction, not the number of people spending part of their day in the area. This means that police agencies responsible for only urban core areas will show high crime rates because of the areas' relatively small resident populations and high volumes of crime. In order to enhance comparability among major metropolitan areas data are now compiled at the census metropolitan area (CMA) level.

## 5.10 Comparability over Time

#### Legislative Influences

Changes in legislation and the resulting change in the offence classification creates discontinuity in the historical record of particular criminal offences. Legislative changes to assault, sexual assault, theft, arson, mischief, prostitution and youth crime must be considered when making comparisons over time. Some of the more recent changes are as follows:

#### Sexual Assault: Bill C-127 (1983):

Bill C-127 abolished the offences of rape, attempted rape and indecent assault and introduced a three-tiered structure for sexual assault offences. The Bill also eased the circumstances under which police could lay charges in incidents of sexual and non-sexual assault.

#### Young Offenders Act (1984):

With the proclamation of the YOA in April 1984, 12 years became the minimum age for which criminal charges could be laid. However, the maximum age continued to vary until April 1985, when the maximum age of 17 (up to the 18th birthday) was established in all provinces and territories.

Youths, as defined in this publication, refer to those aged 12 to 17 (inclusive). This definition applies to the target group who fall under the delegation of the Young Offenders Act (YOA).

#### Dangerous and Impaired Operation: Bill C-18 (1985):

Bill C-18 imposed more stringent sentences for dangerous driving and drinking and driving. It also facilitated the enforcement of impaired driving laws by authorizing police to take blood and/or breath samples under certain circumstances.

## Property value limits: Bill C-18 (1985) and Bill C-42 (1995):

In 1985, Bill C-18 altered the property value limits from under and over \$200 to under and over \$1,000. This applies to offences such as theft, possession of stolen goods, mischief and fraud.

As of February 1995, Bill C-42 revised the property value limits to under and over \$5,000.

#### Alternative measures: Bill C-41 (1996):

Bill C-41 was proclaimed into law September 3, 1996. One of its highlights was the introduction of "alternative measures" for adults, which provided ways of dealing with disputes and minor offences outside the formal court proceedings.

#### Firearms: Bill C-68 (1997):

Bill C-68, proclaimed on January 1, 1997, requires that all firearm owners must obtain a Firearms Licence by January, 2001. This licence replaces the Firearms Acquisition Certificate in use since 1977. Commencing October 1, 1998, each weapon must be registered within five years and a Registration Certificate will be issued. Bill C-68 also provides for tougher penalties for using a firearm while committing a crime.

#### **Comparing UCR Data with Courts and Corrections Data**

It is difficult to make comparisons between data reported by police and data from other sectors of the criminal justice system (i.e., courts and corrections). There is no single unit of count (i.e., incidents, offences, charges, cases or persons) which is defined consistently across the major sectors of the justice system. As well, charges actually laid can be different from the most serious offence by which incidents are categorized. In addition, the number and type of charges laid by police may change at the pre-court stage or during the court process. Time lags between the various stages of the justice process also make comparisons difficult.

# Chapter 6

# **Concepts and Definitions**

#### 6.1 Incident

The "incident" is the basis for counting reported crime in both UCR Surveys. An incident is the set of connected events usually constituting an occurrence report. In the aggregate survey, the incident is used in conjunction with the most serious offence rule (MSO) (see section 6.25 on the MSO rule) to form the aggregate offence counts. In the incident-based survey, information for each incident is reported individually. Aggregate most serious offence rules are then applied to these data in order to reconcile them with historical aggregate counts as well as with data from aggregate respondents (see section 5.6 on data compilation and verification). The incident "date" is based on the date the incident became known to the police, as opposed to the date on which the incident occurred.

# 6.2 Aggregate UCR Survey

In UCR terminology, Aggregate UCR has two meanings. It can represent both the aggregate survey instrument itself as well as the aggregate form of UCR data (thus including incident-based UCR data which have been translated into aggregate counts). The aggregate UCR concepts and definitions described below apply equally to both. In this report, aggregate UCR statistics are presented in tables 3.1 to 3.4.

- **6.21 Violent incidents** involve offences that deal with the application, or threat of application, of force to a person. These include homicide, attempted murder, various forms of sexual and non-sexual assault, robbery and abduction. Traffic incidents that result in death or bodily harm are included under Criminal Code traffic incidents.
- 6.22 Property incidents involve unlawful acts with the intent of gaining property but do not involve the use or threat of violence against an individual. Theft, breaking and entering, fraud and possession of stolen goods are examples of property crimes.
- 6.23 Other Criminal Code incidents involve the remaining Criminal Code offences that are not classified as violent or property incidents (excluding traffic). Examples are mischief, bail violations, disturbing the peace, arson, prostitution and offensive weapons.
- 6.24 Total Criminal Code incidents is the tabulation of all violent, property and other Criminal Code incidents reported for a given year.
- 6.25 Most Serious Offence The UCR Survey classifies incidents according to the most serious offence (MSO) in the incident. In categorizing incidents, violent offences always take precedence over non-violent offences. Within violent and non-violent, offences are then sorted according to the maximum sentence under the Criminal Code. The UCR Survey scores violent incidents differently from other types of crime. For violent crimes, a separate incident is recorded for each victim (categorized according to the most serious offence against the victim). If, for example, one person assaults three people, then three incidents are recorded. If three people assault one person, only one incident is recorded. For nonviolent crimes, one incident (categorized according to the most serious offence in the incident) is counted for every distinct or separate occurrence.

Robbery is one exception to the above scoring rule. Robbery is categorized as a violent offence. Unlike all other violent offences, one occurrence of robbery is equal to one incident, regardless of the number of victims. The reason for this exception is that robbery can involve many people who could all be considered victims. In a bank robbery with 5 tellers and 20 customers present, 25 incidents of robbery would be counted if the normal scoring rule for violent incidents were applied. This would seriously overstate the occurrence of robbery.

Thus, the total number of incidents recorded by the UCR Survey is not a census of all violations of the law that come to the attention of police. Rather, it is equal to the number of victims of violent crimes (other than robberies) plus the number of separate occurrences of non-violent crimes (and robberies).

6.26 Actual Incidents When a crime is reported to the police, the incident is recorded as a "reported" incident. Police then conduct a preliminary investigation to determine the validity of the report. Occasionally, crimes reported to the police prove to be unfounded. Unfounded incidents are subtracted from the number of reported incidents to produce the number of "actual incidents." Numbers and rates of crime are calculated on the basis of "actual incidents" categorized according to the most serious offence.

6.27 Clearance of Actual Incidents Criminal incidents can either be cleared "by charge" or "cleared otherwise". When a police investigation leads to the identification of a suspect, an "information" is laid against that person (i.e., the person is formally charged). From a statistical point of view, the laying of an information means that at least one actual incident can be "cleared by charge".

Incidents can also be "cleared otherwise." In some cases, police cannot lay an information even if they have identified a suspect and have enough evidence to support the laying of an information. Examples include cases of diplomatic immunity, instances where the complainant declines to proceed with charges against the accused, or cases where the alleged offender dies before he or she can be formally charged. Such incidents are considered to be "cleared otherwise," that is, other than by the laying of a charge.

Since the process of solving crime is often time-consuming, a criminal incident may be solved months or even years after it was reported to police and recorded on the UCR Survey. Therefore, on the aggregate UCR database, there is no direct relationship between the number of "actual incidents" and the number of "incidents cleared." This is why it is possible for the number of incidents cleared to be greater than the total number of actual incidents. Although total incidents are not necessarily linked with those incidents that are cleared, a clearance rate may provide a good indication of the proportion of incidents that are cleared by charge or otherwise for different types of offences.

Some types of procedural differences influence the comparability of municipal or provincial data. Specifically, the survey element "clearance status" is interpreted differently in several provinces compared to other jurisdictions. In New Brunswick and Quebec (for the Sûreté du Québec only), the initial clearance status recommended by the police (e.g., cleared by a specific charge) is subject to approval by the Crown. Should the Crown find insufficient evidence to proceed with the charge, the police revise their records to take into account the recommendation of the Crown. According to the data element definition, an incident is cleared by charge only if there is sufficient evidence to proceed with the charge. However, other jurisdictions, including British Columbia which has a system similar to Quebec, do not revise their internal records when the Crown disagrees with the police assessment of the evidence. For this reason, caution should be taken in making comparisons between jurisdictions for this data element.

**6.28 Persons Charged** The UCR Survey also records the number of persons charged. For incidents that are cleared, the survey collects the number of adults charged by gender, as well as the number of youths (aged 12 to 17 years) charged by gender. The "persons charged" category includes the <u>number of people charged or recommended</u> for charges by police, not the number of charges laid or recommended against those people. A person who is simultaneously charged with more than one offence is counted according to the most serious offence, even if the offences occurred in more than one incident. In addition, persons may be counted more than once throughout the year; that is, individuals are counted on each occasion that they are charged by police.

"Persons charged" refers to persons who were charged in connection with a particular incident. These persons, however, may have been charged later with a lesser offence. For example, a person who commits a breaking and entering offence may end up being charged with possession of stolen goods if, for instance, the police have better evidence on the latter offence. Both the "actual incident" and the "person charged" are counted under breaking and entering, even though the person was actually charged with possession of stolen goods.

#### 6.3 Incident-based UCR Survey (UCR2)

**6.31 Violations** The UCR2 Survey employs a new, more detailed set of offence categories compared to the aggregate UCR. Any attempt to match the aggregate UCR sub-totals of Violent, Property and Other Criminal Code Offences with the incident-based sub-totals is not advised as the two subsets are comprised of different offence categories. For example, the incident-based sub-total of Violations Against the Person includes additional offences (e.g. criminal negligence causing death/causing bodily harm, other related offences causing death, conspire to commit murder, kidnapping, hostage taking, extortion, criminal harassment and other violent violations).

There are six types of violations included in the category of Violations against Property: break and enter, theft, arson, possession of stolen goods, fraud and mischief. Once again, two additional offences of arson and mischief are included in this sub-grouping yet are not amongst the components making up "Total Property" offences under the aggregate UCR. Similarly, Other Criminal Code Violations within the Incident-based UCR Survey includes the additional offence categories of firearm transfers/serial numbers and threatening/harassing phone calls which are not reported separately within the aggregate survey.

Although incident-based survey respondents can code up to four violations on an incident, for reporting purposes, tables 4.2 - 4.20 in this report are based on the most serious offence rule (see section 6.25 for a description of this rule) and include only actual incidents (see section 6.26).

#### **Persons Data**

A key aspect of the incident-based UCR survey is the capture of victim and accused information which is directly linked to the incident.

- 6.32 Charged/Suspect-Chargeable (Accused) Refers to any person who has been identified by police as being involved in a criminal incident and against whom an information could be laid as a result of sufficient evidence/information. Accused persons include those charged as well as those not charged for a variety of reasons, including diplomatic immunity, use of alternative measures or diversion, and death. Individuals involved only for investigative purposes and subsequently released without being charged or formally processed in some other official manner will not be identified as an accused. Unless otherwise noted, the accused counts and offence characteristics described in the tables in Chapter 4 are based on each accused identified with each incident, not the most serious offence a person is charged with at a given time as in the aggregate method (see section 6.28).
- 6.33 Victim Refers to anyone who is the victim of a violation against the person (as defined by the Revised UCR survey). These include all violent violations and any traffic violations that cause bodily harm or death to anyone other than the accused. Persons who are the victim of other types of incidents of crime are not captured. Victimization counts reported in Chapter 4 include each victim. There may be more than one victim in an incident. The categorization of violation type is, as with Aggregate UCR, based on the most serious violation against that victim (see most serious offence rule, section 6.25).

# Appendix A

**UCR and Revised UCR Data Elements** 



# Appendix A

Canadian Centre for Justice Statistics

# Uniform Crime Reporting Survey

### Annexe A

Centre Canadien de la Statistique juridique

# Déclaration uniforme de la criminalité

	Reported		OFFENCES CLEARED		PERSONS DATA															
	or known U	Un- Actual founded Number			DONNÉES SUR LES INDIVIDUS															
	OFFENOES						Adı	ults	Yo	oung perso	ons									
	OFFENCES				- Affaires				By charge		Adu	Ites	J	eunes ger	าร					
	I INFRACTIONS I TO T	la police fondées d'inf				d'infrac-	es d'infrac-	d'infrac-	réel					charge	Officiwise	Chai	rged	Char	ged	Not
									Par mise	Sans mise	Incul	pées	Incul	pées	Charged					
		connues d'elle			en accusation	en accusation	Male	Female	Male Hommes	Female Females	Aucune incul- pation									
	1	2	3	4	5	6	7	8	9	10	11									

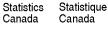
# Revised Uniform Crime Reporting Survey

# Déclaration uniforme de la criminalité révisée

Incident record – Enregistre	ement de l'affaire	Clearance date – Date du classement			
Data Element – Élément d'informat Respondent code – Code du décla		1st most serious violation (msv) – 1ière infraction plus importante (ipi) attempted/completed – tentative/consommée  2nd most serious violation (msv) – 2ième infraction plus importante (ipi) attempted/completed – tentative/consommée  3rd most serious violation (msv) – 3ième infraction plus importante (ipi) attempted/completed – tentative/consommée			
Incident number – Numéro de doss	sier de l'affaire				
Report date – Date du rapport					
Update status – État de l'affaire		4th most serious violation (msv) – 4ième infraction plus importante (ipi) attempted/completed – tentative/consommée			
Incident date – Date de l'affaire	Incident date – Date de l'affaire	Location – Lieu			
from – de	to – à	<sup>0</sup> O unknown – inconnu			
Incident time – Heure de l'affaire	Incident time – Heure de l'affaire	<sup>1</sup> O single home, house – maison unifamiliale			
from – de	to – à	<sup>2</sup> O apartment unit – unité d'habitation			
Clearance status – État du classen	nent	<sup>3</sup> O commercial "residence" – unité d'habitation commerciale			
<sup>a</sup> O unfounded – affaire non-fond		<sup>4</sup> O commercial/corporate places – immeuble commercial ou abritant			
<sup>b</sup> O not cleared – affaire non-clas		une société <sup>5</sup> O parking lot – parc de stationnement			
<sup>c</sup> O cleared by charge – classeme	ent par mise en accusation	<sup>6</sup> O school – école			
<sup>d</sup> O suicide of accused – suicide of	de l'accusé	<sup>7</sup> O public institution – établissement public			
<sup>e</sup> O death of accused – décès de	l'accusé	Public transportation & connected facilities – installations de			
	al witness – décès du plaignant ou d'un	transport public et attenantes			
témoin essentiel  g O reason beyond control of poli	co raison indépendante de la	<sup>9</sup> O streets, roads, highways – rues, routes, autoroutes			
volonté du service de police	ce – raison independante de la	<sup>10</sup> O open areas – zones ouvertes			
h O diplomatic immunity – immun	ité diplomatique	Occupancy – Occupation			
<sup>i</sup> O accused less than 12 years o	f age – accusé âgé de moins de douze	'blank' not applicable – 'blanc' sans objet			
ans <sup>j</sup> O accused admitted to mental h un hôpital psychiatrique	nospital – admission de l'accusé dans	<sup>1</sup> O joint occupancy/victim and accused – occupation conjointe par la victime et l'accusé			
k O accused in foreign country –	accusé se trouvant dans un navs	<sup>2</sup> O occupied by the victim – occupation par la victime			
étranger		<sup>3</sup> O occupied by the accused – occupation par l'accusé			
	harges – plaignant refusant qu'une				
accusation soit portée  m O accused involved in other inc d'autres affaires criminelles	idents – accusé ayant pris part à	<sup>4</sup> O occupied by the victim/accused unknown – occupation par la victime (donnée inconnue pour l'accusé)			
<sup>n</sup> O accused already incarcerated		<sup>5</sup> O not occupied by the victim/accused unknown – inoccupation par la victime (donnée inconnue pour l'accusé)			
Odepartmental discretion – pou		<sup>6</sup> O not occupied by the victim or the accused – inoccupation par la victime et par l'accusé			
O diversionary program – progr					

8-1100-92: 1999-09-15 STC/CCJ-140-60100 SQC/CCJ-140-60100







Data Element (continued) - Élémen	t d'information (suite)	Weapon status – Nature de l'arme l	a plus dangereuse		
Target person – L'intention de l'ac	· ,	'blank' not applicable – 'blanc' sans objet			
'blank' not applicable – 'blanc' sans o		<sup>1</sup> O unknown – inconnue			
<sup>1</sup> O person – personne		<sup>2</sup> O real – arme véritable			
Target place – L'intention de l'acte	criminal	<sup>3</sup> O facsimile – imitation d'arme (fausse arme)			
'blank' not applicable – 'blanc' sans objet					
<sup>1</sup> O residence (dwelling house) –		Vehicle types – Genre de véhicule			
<sup>2</sup> O private property/structures –		'blank' not applicable (not traffic) – 'bl infraction aux règlements de la circula	anc' sans objet (il ne s'agit pas d'une		
<sup>3</sup> O motor vehicle – véhicule à m			ation)		
<sup>4</sup> O armoured vehicle – véhicule	blindé	<ul> <li>O unknown – inconnu</li> <li>O automobile – automobile</li> <li>C truck, van, bus, recreational vehicle – camion, fourgonnette, autobus véhicule de plaisance</li> </ul>			
<sup>5</sup> O car dealerships – concession	naire d'automobiles				
	n – banque ou autre établissement				
financier		<sup>3</sup> O tractor-trailer – semi-remorque			
<ul> <li>O convenience store – dépanne</li> <li>O gas station – station-service</li> </ul>	eur	<sup>4</sup> O motorcycle – motocyclette			
<sup>97</sup> O storage and transport – trans	aport at antroposage	<sup>5</sup> O other motorized land vehicle -	- autre véhicule à moteur terrestre		
98 O other commercial/corporate		<sup>6</sup> ○ construction/farm equipment -	- machine agricole et machine servant		
commerciale ou société	adire entreprise	à la construction			
<sup>99</sup> O non-commercial enterprise –	entreprise non commerciale		- bateau, navire et autre embarcation		
1 property stolen –	2 property stolen –	8 aircraft – aéronef			
1er bien volé	2ième bien volé	<sup>9</sup> O bicycle – bicyclette			
3 property stolen – 3ième bien volé	4 property stolen – 4ième bien volé	Accused record – Enregistre	ement de l'accusé		
5 property stolen –	1	Data Element – Élément d'informat	ion		
5ième bien volé		Respondent code – Code du déclarant			
Modus operandi – Modus operand 'blank' not applicable to the incident		Incident number – Numéro de dossier de l'affaire			
<sup>1</sup> O shoplifting – vol à l'étalage		Data of high - Data da naisanna			
<sup>2</sup> O purse snatching – vol de sac	à main	Date of birth – Date de naissance	Apparent age – Âge approximatif		
<sup>3</sup> O pick-pocketing – vol à la tire			Aboriginal Indicator – Indicateur		
<sup>4</sup> O forced entry – introduction av	ec recours à la force	Sex – Sexe			
· · · · · · · · · · · · · · · · · · ·		OCA CCAC	d'origine Autochtone		
<sup>5</sup> O unforced entry – introduction av		°O unknown – inconnu	d'origine Autochtone		
<sup>5</sup> O unforced entry – introduction  Fraud type – Genre de fraude	sans recours à la force		d'origine Autochtone  a O unknown – inconnue f o aboriginal peoples – origine		
<sup>5</sup> O unforced entry – introduction  Fraud type – Genre de fraude  'blank' not applicable – 'blanc' sans of	sans recours à la force	° ○ unknown – inconnu <sup>f</sup> ○ female – féminin <sup>m</sup> ○ male – masculin	a O unknown – inconnue  of O aboriginal peoples – origine autochtone		
<ul> <li>5 O unforced entry – introduction</li> <li>Fraud type – Genre de fraude</li> <li>'blank' not applicable – 'blanc' sans of the control o</li></ul>	sans recours à la force	° ○ unknown – inconnu <sup>f</sup> ○ female – féminin	a O unknown – inconnue  o aboriginal peoples – origine		
<sup>5</sup> O unforced entry – introduction  Fraud type – Genre de fraude  'blank' not applicable – 'blanc' sans of the control of the	sans recours à la force	° ○ unknown – inconnu  f ○ female – féminin  m ○ male – masculin  c ○ company – société	a O unknown – inconnue  O aboriginal peoples – origine autochtone  O other – autre origine		
<sup>5</sup> O unforced entry – introduction  Fraud type – Genre de fraude 'blank' not applicable – 'blanc' sans of the control of the	sans recours à la force	° ○ unknown – inconnu  f ○ female – féminin  m ○ male – masculin  c ○ company – société  Alcohol/drugs – Consommation d'a	a'O unknown – inconnue  O aboriginal peoples – origine autochtone  O other – autre origine		
<sup>5</sup> O unforced entry – introduction  Fraud type – Genre de fraude  'blank' not applicable – 'blanc' sans of the control of the	sans recours à la force	° ○ unknown – inconnu  f ○ female – féminin  m ○ male – masculin  c ○ company – société  Alcohol/drugs – Consommation d'a  'blank' not applicable – 'blanc' sans o	a'O unknown – inconnue  O aboriginal peoples – origine autochtone  O other – autre origine		
5 O unforced entry – introduction  Fraud type – Genre de fraude  'blank' not applicable – 'blanc' sans of the control of the c	sans recours à la force  biet  \$ value stolen – Valeur des biens volés (\$)	° ○ unknown – inconnu  f ○ female – féminin  m ○ male – masculin  c ○ company – société  Alcohol/drugs – Consommation d'a  'blank' not applicable – 'blanc' sans o  0 ○ unknown – inconnu	a ounknown – inconnue  a ounknown – inconnue  outper aboriginal peoples – origine autochtone  outper – autre origine  alcool ou de stupéfiants  bjet		
5 O unforced entry – introduction  Fraud type – Genre de fraude  'blank' not applicable – 'blanc' sans of the control of the c	\$ value stolen – Valeur des biens volés (\$)  \$ value drugs – Valeur des	o ∪ unknown – inconnu f ○ female – féminin m ○ male – masculin c ○ company – société  Alcohol/drugs – Consommation d'a 'blank' not applicable – 'blanc' sans o O unknown – inconnu 1 ○ consumption of alcohol only –	a'O unknown – inconnue f O aboriginal peoples – origine autochtone c O other – autre origine alcool ou de stupéfiants bjet consommation d'alcool seulement		
5 O unforced entry – introduction  Fraud type – Genre de fraude 'blank' not applicable – 'blanc' sans of the control of the co	sans recours à la force  biet  \$ value stolen – Valeur des biens volés (\$)	° ○ unknown – inconnu  f ○ female – féminin  m ○ male – masculin  c ○ company – société  Alcohol/drugs – Consommation d'a  'blank' not applicable – 'blanc' sans o  0 ○ unknown – inconnu	a'O unknown – inconnue  f O aboriginal peoples – origine autochtone  c O other – autre origine  alcool ou de stupéfiants bjet  consommation d'alcool seulement		
5 Unforced entry – introduction  Fraud type – Genre de fraude  'blank' not applicable – 'blanc' sans of the control of the con	\$ value stolen - Valeur des biens volés (\$)  \$ value drugs - Valeur des stupéfiants illicites (\$)	o ∪ unknown – inconnu f ○ female – féminin m ○ male – masculin c ○ company – société  Alcohol/drugs – Consommation d'a 'blank' not applicable – 'blanc' sans o o ∪ unknown – inconnu 1 ○ consumption of alcohol only – c consumption of drugs only – o seulement 3 ○ consumption of both alcohol a	a'O unknown – inconnue  f O aboriginal peoples – origine autochtone  c O other – autre origine  alcool ou de stupéfiants bjet  consommation d'alcool seulement		
5 O unforced entry – introduction  Fraud type – Genre de fraude  'blank' not applicable – 'blanc' sans of the control of the card – carte de crédit  2 O cheque – chèque  3 O other fraud – autre fraude  Fraud counter – Compte des fraudes  \$ value damaged – Valeur des biens endommagés (\$)  Most serious weapon – Arme la plu 'blank' not applicable to the incident	\$ value stolen - Valeur des biens volés (\$)  \$ value drugs - Valeur des stupéfiants illicites (\$)	o ∪ unknown – inconnu f ○ female – féminin m ○ male – masculin c ○ company – société  Alcohol/drugs – Consommation d'a 'blank' not applicable – 'blanc' sans o 0 ○ unknown – inconnu 1 ○ consumption of alcohol only – 2 ○ consumption of drugs only – o seulement	a'O unknown – inconnue  f O aboriginal peoples – origine autochtone  other – autre origine  alcool ou de stupéfiants bjet  consommation d'alcool seulement consommation de stupéfiants		
5 ○ unforced entry – introduction  Fraud type – Genre de fraude  'blank' not applicable – 'blanc' sans of the control of the	\$ value stolen - Valeur des biens volés (\$)  \$ value drugs - Valeur des stupéfiants illicites (\$)  us dangereuse - 'blanc' sans objet	o ∪ unknown – inconnu f ○ female – féminin m ○ male – masculin c ○ company – société  Alcohol/drugs – Consommation d'a 'blank' not applicable – 'blanc' sans o o ∪ unknown – inconnu 1 ○ consumption of alcohol only – c consumption of drugs only – o seulement 3 ○ consumption of both alcohol a	a'O unknown – inconnue  a O unknown – inconnue  do aboriginal peoples – origine autochtone  other – autre origine  alcool ou de stupéfiants  bjet  consommation d'alcool seulement consommation de stupéfiants  and drugs – consommation d'alcool		
Fraud type – Genre de fraude 'blank' not applicable – 'blanc' sans of the control	\$ value stolen – Valeur des biens volés (\$)  \$ value drugs – Valeur des stupéfiants illicites (\$)  us dangereuse – 'blanc' sans objet e entièrement automatique	o ∪ unknown – inconnu f ○ female – féminin m ○ male – masculin c ○ company – société  Alcohol/drugs – Consommation d'a 'blank' not applicable – 'blanc' sans o O ∪ unknown – inconnu 1 ○ consumption of alcohol only – 2 ○ consumption of drugs only – o seulement 3 ○ consumption of both alcohol a et de stupéfiants	a'O unknown – inconnue  a O unknown – inconnue  do aboriginal peoples – origine autochtone  other – autre origine  alcool ou de stupéfiants  bjet  consommation d'alcool seulement consommation de stupéfiants  and drugs – consommation d'alcool		
Fraud type – Genre de fraude 'blank' not applicable – 'blanc' sans of the control	\$ value stolen – Valeur des biens volés (\$)  \$ value drugs – Valeur des stupéfiants illicites (\$)  us dangereuse – 'blanc' sans objet e entièrement automatique	o ∪ unknown – inconnu f ○ female – féminin m ○ male – masculin c ○ company – société  Alcohol/drugs – Consommation d'a 'blank' not applicable – 'blanc' sans o O ∪ unknown – inconnu 1 ○ consumption of alcohol only – 2 ○ consumption of drugs only – o seulement 3 ○ consumption of both alcohol a et de stupéfiants	a' unknown – inconnue f aboriginal peoples – origine autochtone consommation d'alcool seulement consommation de stupéfiants and drugs – consommation d'alcool cusé		
Fraud type – Genre de fraude 'blank' not applicable – 'blanc' sans of the control	\$ value stolen – Valeur des biens volés (\$)  \$ value drugs – Valeur des stupéfiants illicites (\$)  us dangereuse  — 'blanc' sans objet  e entièrement automatique abine ou fusil à canon scié	o ∪ unknown – inconnu f ○ female – féminin m ○ male – masculin c ○ company – société  Alcohol/drugs – Consommation d'a 'blank' not applicable – 'blanc' sans o o ○ unknown – inconnu 1 ○ consumption of alcohol only – 2 ○ consumption of drugs only – o seulement 3 ○ consumption of both alcohol a et de stupéfiants  Accused ID – Identification de l'accuse 1 ○ charged/charges recommende	d'origine Autochtone  a O unknown – inconnue f O aboriginal peoples – origine autochtone z O other – autre origine alcool ou de stupéfiants bjet consommation d'alcool seulement consommation de stupéfiants and drugs – consommation d'alcool cusé		
Fraud type – Genre de fraude  'blank' not applicable – 'blanc' sans of the control of the contro	\$ value stolen – Valeur des biens volés (\$)  \$ value drugs – Valeur des stupéfiants illicites (\$)  us dangereuse  — 'blanc' sans objet e entièrement automatique abine ou fusil à canon scié	o ∪ unknown – inconnu f ○ female – féminin m ○ male – masculin c ○ company – société  Alcohol/drugs – Consommation d'a 'blank' not applicable – 'blanc' sans o o ∪ unknown – inconnu 1 ○ consumption of alcohol only – c ○ consumption of drugs only – o seulement 3 ○ consumption of both alcohol a et de stupéfiants  Accused ID – Identification de l'accuse 1 ○ charged/charges recommend recommandées	a' ounknown – inconnue f ounknown – inconnue		
Fraud type – Genre de fraude  'blank' not applicable – 'blanc' sans of the control of the contro	\$ value stolen – Valeur des biens volés (\$)  \$ value drugs – Valeur des stupéfiants illicites (\$)  us dangereuse  — 'blanc' sans objet  e entièrement automatique abine ou fusil à canon scié	o ∪ unknown – inconnu f ○ female – féminin m ○ male – masculin c ○ company – société  Alcohol/drugs – Consommation d'a 'blank' not applicable – 'blanc' sans o o ○ unknown – inconnu 1 ○ consumption of alcohol only – 2 ○ consumption of drugs only – o seulement 3 ○ consumption of both alcohol a et de stupéfiants  Accused ID – Identification de l'accuse 1 ○ charged/charges recommende	a' ounknown – inconnue f ounknown – inconnue		
Fraud type – Genre de fraude  'blank' not applicable – 'blanc' sans of the counter – Compte des fraude  'blank' not applicable – 'blanc' sans of the counter – Carte de crédit 2	\$ value stolen – Valeur des biens volés (\$)  \$ value drugs – Valeur des stupéfiants illicites (\$)  us dangereuse  — 'blanc' sans objet e entièrement automatique abine ou fusil à canon scié	o ∪ unknown – inconnu f ○ female – féminin m ○ male – masculin c ○ company – société  Alcohol/drugs – Consommation d'a 'blank' not applicable – 'blanc' sans o o ∪ unknown – inconnu 1 ○ consumption of alcohol only – c ○ consumption of drugs only – o seulement 3 ○ consumption of both alcohol a et de stupéfiants  Accused ID – Identification de l'accuse 1 ○ charged/charges recommend recommandées	d'origine Autochtone  a O unknown – inconnue f O aboriginal peoples – origine autochtone conserve de stupéfiants bjet consommation d'alcool seulement consommation de stupéfiants and drugs – consommation d'alcool cusé é ed – accusations portées ou traitement par d'autres moyens		
Fraud type – Genre de fraude  'blank' not applicable – 'blanc' sans of the counter – Carte de crédit  'O credit card – carte de crédit  'O cheque – chèque  'O other fraud – autre fraude  Fraud counter – Compte des fraudes  \$ value damaged – Valeur des biens endommagés (\$)  Most serious weapon – Arme la plu 'blank' not applicable to the incident  'O unknown – inconnue  'O fully automatic firearm – arme  'O sawed off rifle/shotgun – cara  'O handgun – arme de poing  'O other firearm like weapons –  'O knife – couteau	\$ value stolen - Valeur des biens volés (\$)  \$ value drugs - Valeur des stupéfiants illicites (\$)  us dangereuse - 'blanc' sans objet e entièrement automatique abine ou fusil à canon scié  usil autre arme similaire à une arme à feu ment - autre instrument tranchant ou	o unknown – inconnu f formale – féminin m male – masculin c company – société  Alcohol/drugs – Consommation d'a 'blank' not applicable – 'blanc' sans o o unknown – inconnu formaliement consumption of alcohol only – consumption of drugs only – or seulement consumption of both alcohol a et de stupéfiants  Accused ID – Identification de l'accused for charged/charges recommendarecommandées formale – te	d'origine Autochtone  a O unknown – inconnue f O aboriginal peoples – origine autochtone z O other – autre origine  alcool ou de stupéfiants bjet  consommation d'alcool seulement consommation de stupéfiants and drugs – consommation d'alcool cusé é ed – accusations portées ou traitement par d'autres moyens accusation		
Fraud type – Genre de fraude  'blank' not applicable – 'blanc' sans of the counter – Compte des fraudes  'O cheque – chèque  'O cheque – chèque  'O other fraud – autre fraude  Fraud counter – Compte des fraudes  \$ value damaged – Valeur des biens endommagés (\$)  Most serious weapon – Arme la plu 'blank' not applicable to the incident  'O unknown – inconnue  'O fully automatic firearm – arme 2 o sawed off rifle/shotgun – cara 3 o handgun – arme de poing  'O other firearm like weapons –  Knife – couteau  O other piercing/cutting instrum pointu  Club/blunt instrument – objet of cards	\$ value stolen - Valeur des biens volés (\$)  \$ value drugs - Valeur des stupéfiants illicites (\$)  us dangereuse - 'blanc' sans objet e entièrement automatique abine ou fusil à canon scié  usil autre arme similaire à une arme à feu ment - autre instrument tranchant ou	o ∪ unknown – inconnu f ○ female – féminin m ○ male – masculin c ○ company – société  Alcohol/drugs – Consommation d'a 'blank' not applicable – 'blanc' sans o o ○ unknown – inconnu 1 ○ consumption of alcohol only – 2 ○ consumption of drugs only – o seulement 3 ○ consumption of both alcohol a et de stupéfiants  Accused ID – Identification de l'accused 1 ○ charged/charges recommendor recommandées 2 ○ processed by other means – t  Date charged – Date des mises en a	d'origine Autochtone  a O unknown – inconnue f O aboriginal peoples – origine autochtone z O other – autre origine  alcool ou de stupéfiants bjet  - consommation d'alcool seulement consommation de stupéfiants and drugs – consommation d'alcool cusé é ed – accusations portées ou traitement par d'autres moyens accusation ion		
Fraud type – Genre de fraude  'blank' not applicable – 'blanc' sans of the counter – Compte des fraudes  Compte des fraude  Compte des fraude  Fraud counter – Compte des fraudes  Solution value damaged – Valeur des biens endommagés (\$)  Most serious weapon – Arme la pli 'blank' not applicable to the incident of unknown – inconnue  Compte des fraudes  Solution value des fraudes  Most serious weapon – Arme la pli 'blank' not applicable to the incident of unknown – inconnue  Compte des fraudes  Kinge – Counter des poing  Kinge – Counter des poing  Kinge – Counter des poing  Counter firearm like weapons –  Kinge – Counter des points of the counter des points of th	\$ value stolen – Valeur des biens volés (\$)  \$ value drugs – Valeur des stupéfiants illicites (\$)  us dangereuse  — 'blanc' sans objet  e entièrement automatique abine ou fusil à canon scié  usil autre arme similaire à une arme à feu ment – autre instrument tranchant ou contondant	o unknown – inconnu f female – féminin m male – masculin c company – société  Alcohol/drugs – Consommation d'a 'blank' not applicable – 'blanc' sans o o unknown – inconnu f consumption of alcohol only – c consumption of drugs only – o seulement c consumption of both alcohol a et de stupéfiants  Accused ID – Identification de l'accuse f charged/charges recommende recommandées f processed by other means – t  Date charged – Date des mises en accusat  2nd charge – 2ième mise en accusat  2nd charge – 2ième mise en accusat	d'origine Autochtone  a O unknown – inconnue f O aboriginal peoples – origine autochtone c O other – autre origine  alcool ou de stupéfiants bjet  consommation d'alcool seulement consommation de stupéfiants and drugs – consommation d'alcool cusé é ed – accusations portées ou traitement par d'autres moyens accusation ion		
Fraud type – Genre de fraude  'blank' not applicable – 'blanc' sans of the counter of the counte	\$ value stolen – Valeur des biens volés (\$)  \$ value drugs – Valeur des stupéfiants illicites (\$)  us dangereuse  — 'blanc' sans objet  e entièrement automatique abine ou fusil à canon scié  usil autre arme similaire à une arme à feu ment – autre instrument tranchant ou contondant	o unknown – inconnu f ofemale – féminin m of male – masculin c ofempany – société  Alcohol/drugs – Consommation d'a blank' not applicable – 'blanc' sans o o unknown – inconnu o consumption of alcohol only – consumption of drugs only – ofen seulement o consumption of both alcohol aret de stupéfiants  Accused ID – Identification de l'accused Consumption of both alcohol aret de stupéfiants  or charged/charges recommendarecommandées ofen processed by other means – tello de charged – Date des mises en accusation	d'origine Autochtone  a O unknown – inconnue f O aboriginal peoples – origine autochtone control ou de stupéfiants bjet consommation d'alcool seulement consommation de stupéfiants and drugs – consommation d'alcool cusé é ed – accusations portées ou traitement par d'autres moyens accusation ion		
Fraud type – Genre de fraude  'blank' not applicable – 'blanc' sans of the counter – Compte des fraude  'blank' not applicable – 'blanc' sans of the credit card – carte de crédit 2	\$ value stolen – Valeur des biens volés (\$)  \$ value drugs – Valeur des stupéfiants illicites (\$)  us dangereuse  — 'blanc' sans objet  e entièrement automatique abine ou fusil à canon scié  usil autre arme similaire à une arme à feu ment – autre instrument tranchant ou contondant	o ∪ unknown – inconnu f ○ female – féminin m ○ male – masculin c ○ company – société  Alcohol/drugs – Consommation d'a 'blank' not applicable – 'blanc' sans o o ○ unknown – inconnu 1 ○ consumption of alcohol only – 2 ○ consumption of both alcohol a seulement 3 ○ consumption of both alcohol a et de stupéfiants  Accused ID – Identification de l'accused 1 ○ charged/charges recommend recommandées 2 ○ processed by other means – t  Date charge – Date des mises en accusat  2nd charge – 2ième mise en accusat  3rd charge – 3ième mise en accusat  3rd charge – 3ième mise en accusat	d'origine Autochtone  a O unknown – inconnue f O aboriginal peoples – origine autochtone cother – autre origine  alcool ou de stupéfiants bjet consommation d'alcool seulement consommation de stupéfiants and drugs – consommation d'alcool cusé é ed – accusations portées ou traitement par d'autres moyens accusation ion ation		
Fraud type – Genre de fraude  'blank' not applicable – 'blanc' sans of the counter of the counte	\$ value stolen – Valeur des biens volés (\$)  \$ value drugs – Valeur des stupéfiants illicites (\$)  us dangereuse  — 'blanc' sans objet  e entièrement automatique abine ou fusil à canon scié  usil autre arme similaire à une arme à feu ment – autre instrument tranchant ou contondant	o unknown – inconnu f female – féminin m male – masculin c company – société  Alcohol/drugs – Consommation d'a 'blank' not applicable – 'blanc' sans o o unknown – inconnu f consumption of alcohol only – c consumption of drugs only – o seulement c consumption of both alcohol a et de stupéfiants  Accused ID – Identification de l'accuse f charged/charges recommende recommandées f processed by other means – t  Date charged – Date des mises en accusat  2nd charge – 2ième mise en accusat  2nd charge – 2ième mise en accusat	d'origine Autochtone  a O unknown – inconnue f O aboriginal peoples – origine autochtone cother – autre origine  alcool ou de stupéfiants bjet consommation d'alcool seulement consommation de stupéfiants and drugs – consommation d'alcool cusé é ed – accusations portées ou traitement par d'autres moyens accusation ion ation		

Victim record – Enregistrement de la victime	Weapon – Arme ayant causé les blessures
	'blank' not applicable – 'blanc' aucune arme utilisée
Data Element – Élément d'information	<sup>0</sup> O unknown – inconnue
Respondent code – Code du déclarant	<sup>1</sup> O fully automatic weapon – arme entièrement automatique
	<sup>2</sup> O sawed off rifle/shotgun – carabine ou fusil à canon scié
	<sup>3</sup> O handgun – arme de poing
Incident number – Numéro de dossier de l'affaire	<sup>4</sup> O rifle/shotgun – carabine ou fusil
	<sup>5</sup> O other firearm like weapon – autre arme similaire à une arme à feu
Bets of blads. Bets de melanana	<sup>6</sup> O knife – couteau
Date of birth – Date de naissance	O other piercing/cutting weapon – autre instrument tranchant ou pointu
	<sup>8</sup> O club/blunt instrument – objet contondant
Apparent age – Âge approximatif	<sup>9</sup> O explosives – explosifs
Trace and Street and	<sup>10</sup> O fire related – feu
	<sup>11</sup> O physical force – force physique
Sex – Sexe	<sup>12</sup> O other weapon – autre arme
<sup>o</sup> O unknown − inconnu	Relationship – Nature de la relation
<sup>f</sup> ○ female – féminin	'blank' not applicable – 'blanc' sans objet
<sup>m</sup> O male – masculin	<sup>0</sup> O unknown – inconnue
	<sup>1</sup> O spouse (including common-law) – conjoint (y compris les conjoints
Aboriginal Indicator – Indicateur d'origine Autochtone	de fait)
<sup>a</sup> O unknown – inconnue	<sup>2</sup> O ex-spouse – ex-conjoint
<sup>f</sup> O aboriginal peoples – origine autochtone	<sup>3</sup> O parent – parent
<sup>z</sup> O other – autre origine	<sup>4</sup> O child – enfant
	<ul> <li>O other immediate family – autre membre de la famille immédiate</li> <li>O extended family – parent éloigné</li> </ul>
Alcohol/drugs – Consommation d'alcool ou de stupéfiants	7 O close friend – ami intime
'blank' not applicable – 'blanc' sans objet	8 O business relationship – relation d'affaires
<sup>0</sup> O unknown – inconnu	9 O casual acquaintance – connaissance
<sup>1</sup> O consumption of alcohol only – consommation d'alcool seulement	10 O stranger – étranger
<sup>2</sup> O consumption of drugs only – consommation de stupéfiants	
seulement <sup>3</sup> O consumption of both alcohol and drugs – consommation d'alcool et	Cohabitation – Cohabitation
de stupéfiants	O unknown – inconnu
	<sup>1</sup> O yes – oui
Most serious violation – Infraction la plus importante contre la victime	<sup>2</sup> O no – non
	Officer status – Statut de l'agent de la paix
Attempted/completed – Tentative/consommée	'blank' not a peace-public officer – 'blanc' il ne s'agit pas d'un agent de la
Attempted/completed = rentative/consonnine	paix ou d'un fonctionnaire public
	<sup>1</sup> O police – police
Level of injury – Gravité des blessures	<sup>2</sup> O correctional officer – agent correctionnel
	<sup>3</sup> O sheriff/bailiff – shérif ou huissier
'blank' not applicable – 'blanc' sans objet	<ul> <li>Customs-excise officer – agent des douanes ou de l'accise</li> <li>fisheries/games officer – garde-pêche ou garde-chasse</li> </ul>
O unknown – inconnue	<sup>6</sup> O other federal appointed peace/public officer – autre agent de la paix
<sup>1</sup> O no injuries – aucune blessure	ou fonctionnaire public nommé par l'administration fédérale
<sup>2</sup> O minor physical injury – blessures physiques légères	O other provincially appointed officer – autre agent nommé par
<sup>3</sup> O major physical injury – blessures physiques graves	l'administration provinciale
<sup>4</sup> O death – mort	O other peace-public officer – autre agent de la paix ou fonctionnaire public
0.4400.00	r

# Appendix B

# **Recent Juristat Releases**

Adult Criminal Court Statistics, 1996-97

# Catalogue 85-002-XPE

# 1998

Vol. 18 No. 7

Vol. 18 No. 8

Vol. 19 No. 9

Vol. 18 No. 9	Violence Committed by Strangers
Vol 18. No. 10	Legal Aid in Canada: 1996-97
Vol. 18 No. 11	Canadian Crime Statistics, 1997
Vol. 18 No. 12	Homicide in Canada, 1997
Vol. 18 No. 13	Private Security and Public Policing in Canada
Vol. 18 No. 14	Adult Criminal Court Statistics, 1997 - 98
1999	
Vol. 19 No. 1	Illicit Drugs and Crime in Canada
Vol. 19 No. 2	Youth Court Statistics 1997-98
Vol. 19 No. 3	Sex Offenders
Vol. 19 No. 4	Adult Correctional Services in Canada, 1997-98
Vol. 19 No. 5	Female Inmates, Aboriginal Inmates, and Inmates Serving Life Sentences: A One Day Snapshot
Vol. 19 No. 6	Canada's Shelters for Abused Women
Vol. 19 No. 7	The Justice Factfinder 1997
Vol. 19 No. 8	Alternative Measures for Youth in Canada

A One-Day Snapshot of Inmates in Canada's Adult Correctional Facilities

# For further information, please contact:

Crime Statistics in Canada, 1998

Canadian Centre for Justice Statistics 19th floor, R.H. coats Building Ottawa, Ontario K1A OT6

#### (613) 951-9023 or toll free 1 800 387-2231

To order a publication, you may telephone (613) 951-7277 or fax (613) 951-1584 or internet: order@statcan.ca. You may also call 1 800 267-6677 (Canada and United States) toll free. If you order by telephone, written confirmation is not required.