ARCHIVED - Archiving Content

Archived Content

Information identified as archived is provided for reference, research or recordkeeping purposes. It is not subject to the Government of Canada Web Standards and has not been altered or updated since it was archived. Please contact us to request a format other than those available.

ARCHIVÉE - Contenu archivé

Contenu archivé

L'information dont il est indiqué qu'elle est archivée est fournie à des fins de référence, de recherche ou de tenue de documents. Elle n'est pas assujettie aux normes Web du gouvernement du Canada et elle n'a pas été modifiée ou mise à jour depuis son archivage. Pour obtenir cette information dans un autre format, veuillez communiquer avec nous.

This document is archival in nature and is intended for those who wish to consult archival documents made available from the collection of Public Safety Canada.

Some of these documents are available in only one official language. Translation, to be provided by Public Safety Canada, is available upon request.

Le présent document a une valeur archivistique et fait partie des documents d'archives rendus disponibles par Sécurité publique Canada à ceux qui souhaitent consulter ces documents issus de sa collection.

Certains de ces documents ne sont disponibles que dans une langue officielle. Sécurité publique Canada fournira une traduction sur demande.



Smarter Police Reform-Changing the Odds for Success

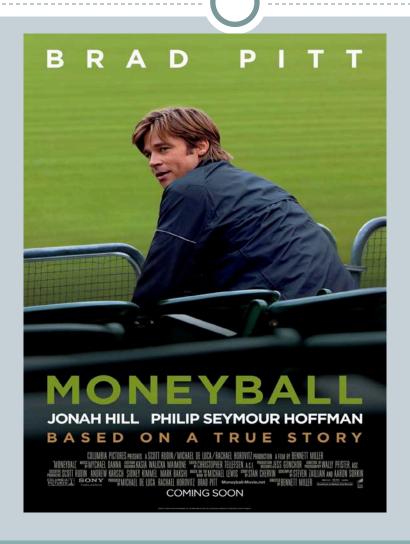
SIR DENIS O' CONNOR
RADZINOWICZ FELLOW CAMBRIDGE UNIVERSITY
INSTITUTE OF CRIMINOLOGY

Reform Vulnerability

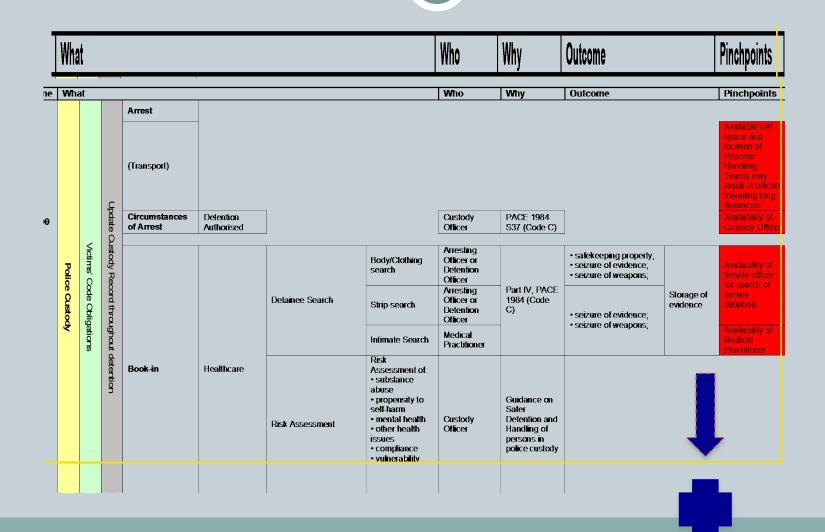
"In fact, it is hard, the political risks involved are considerable, and efforts to change the police often fall short or fail."

Wesley G. Skogan, "Why reforms fail" Policing & Society. Vol 18, No 1, March 2008, 23-34


Moneyball



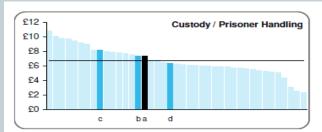
Arrest-Disposal process map beginning

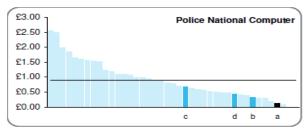


... 1000 steps!

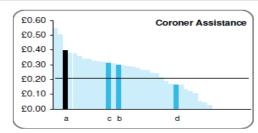


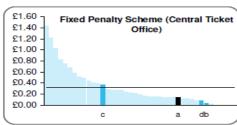
VFM Profile

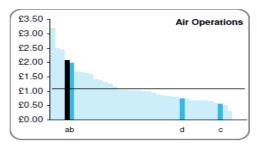


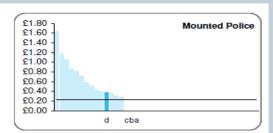


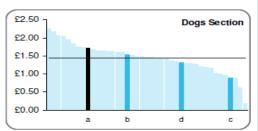
	£'000	£/head	Avg
Custody / Prisoner Handling	8,070	7.35	6.68
Police National Computer	147	0.13	0.89
Coroner Assistance	437	0.40	0.21
Fixed Penalty Scheme (Central Tick	150	0.14	0.31
Air Operations	2,280	2.08	1.08
Mounted Police	-	-	0.23
Dogs Section	1,887	1.72	1.45
External Forensic Costs	-	-	1.70

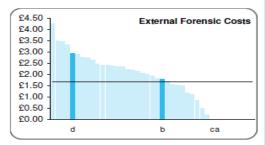












Reform Strategies in Public Sector

- "this must never happen again"
- "spend more and try harder'
- "better for less"

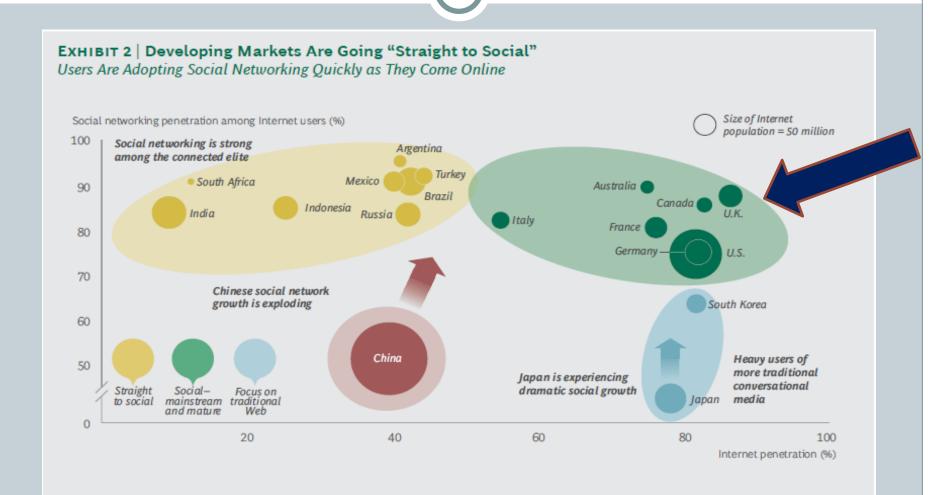
Smarter Reform- 3 Steps

Well Worked Through (Why, What, How)

Well Communicated (Will it make sense to Public / Practitioners)

Well Supported (Who will Mandate & Monitor)

In the UK – High internet penetration coupled with high social network penetration



Sources: Economist Intelligence Unit; comScore; Google; Trendstream; eMarketer; local telco reports; BCG analysis.

Note: Data reflect 2011 figures; where unavailable, 2010 figures were used; Saudi Arabia not included.

Boston Consulting 2012, The internet economy in the G-20

Policing in the 21st Century (July 2010)

- "The approach of the last decade has been for central government to intervene more and more in local policing in an attempt to make it more accountable."
- "They (police) have become disconnected from the public they serve."
- "Crime is still too high."
- "At the same time the challenges we face have changed."
- "This paper signals the most radical change to policing in 50 years."

British Reforms

Accountability:

Elected Police and Crime Commissioners

Funding:

20% reduction in police grant, 25% crown prosecution service, 23% Home Office, 23% Ministry of Justice

National Institutions:

Replace Serious and Organised Crime Agency (National Crime Agency), close National Policing Improvement Agency (open College of Policing, set up ITC Co, redistribute residual functions)

Progress

- PCCs elected 15.11.12
- Funding cuts, first two year cuts on track
- · Central targets cut
- NPIA closed, NCA 2013,

but

- Changing terms and conditions (Winsor proposals)
- Freeing up police to fight crime (bureaucracy)
- Saving frontline (police officers)
- Setting up bodies to replace NPIA functions (police ITC company, College of Policing under development)

are proving tougher nuts to crack

Smart Reform

- **Diagnostics that seek out <u>inefficiencies</u>, assumptions** about what works e.g. we found 1000 steps for a burglary (police, CPS, etc.)
- Policy on 'how' to overcome obstacles found in diagnostic (e.g. the CJS with layered complex bureaucratic support needs 'system' control....) and how to communicate
- Specific actions that are <u>monitored and mandated</u> (e.g. the CJS has since 2008 had a 'streamlined processes' initiative but guidance adopted patchily)

Evidence Based Inspection HMIC



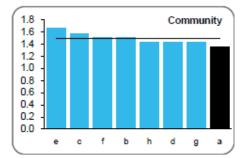
- In the public interest
- Public facing
- Independent
- Forensic evidence based

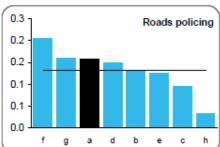


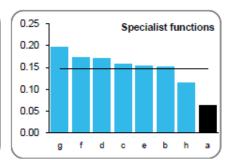
STAFFING BY FUNCTION

March 2009 FTE per 1000 Pop

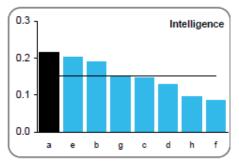
These charts show the overall staffing for the functions from page 19 per 1,000 population

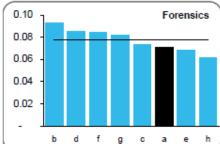


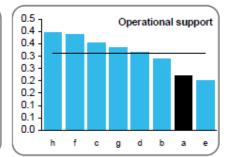


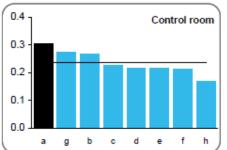


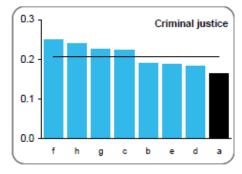


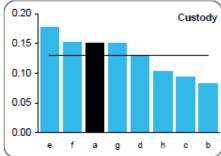


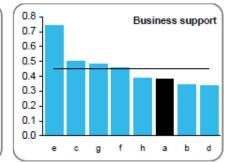


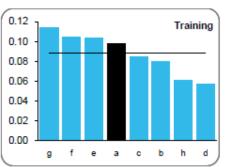












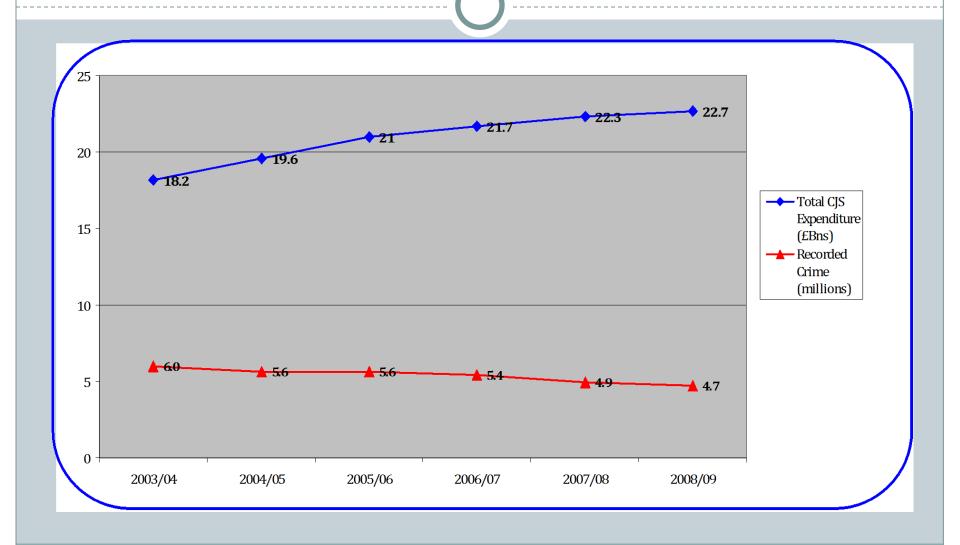


Austerity one year on (July 2012)

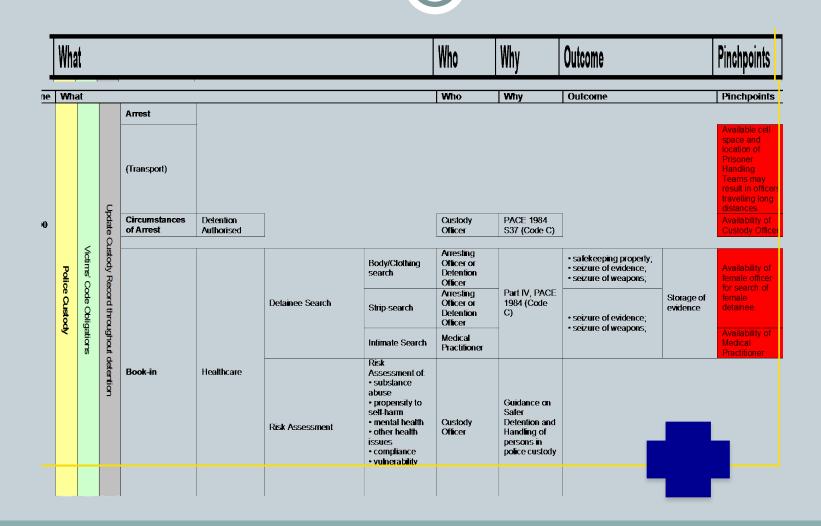
HMIC found that:

- Forces are balancing their books by cutting the workforce and reducing their spending on goods and services;
- The front line is being protected, although not preserved;
- The nature of the front line is changing;
- Service to the public has largely been maintained; but
- There are some concerns around sustainability.

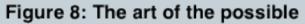
Criminal Justice System Costs and Crime

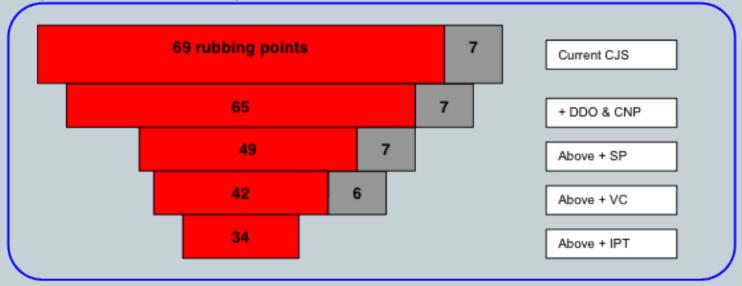


Arrest-Disposal process map beginning



Stop the Drift





Key

SP =

CJS =

Criminal justice system
Designated detention officers+ custody nurse practitiioners DDO =

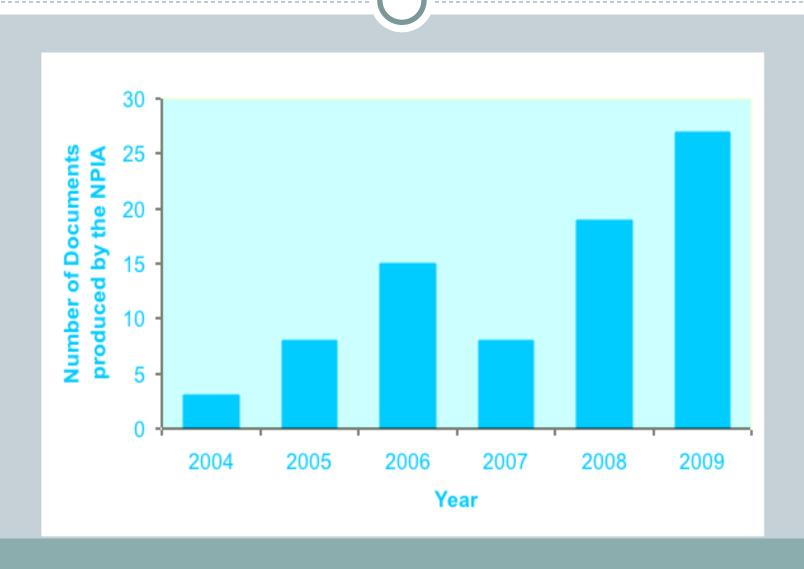
Inspecting policing in the **public interest**

Streamlined process

Virtual Courts VC =

Integrated Prosecution Teams IPT =

The Growth of Guidance



Conclusion

- Reform in Austerity requires solutions that are smarter than those in growth essentially it is get better whilst getting smaller.
- We don't have a Reformology for this era as yet-but it includes more: compelling evidence (why, what, how), durable leadership and public follow-up
- This would improve the odds of success with less money
- So the next time someone comes with a proposal.....does it meet the smart test?

Or try a consultant!!

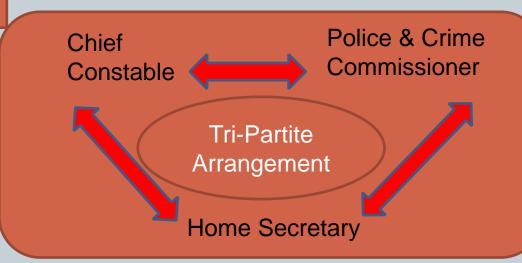




Appendix DO NOT USE the rest of the slides

Policing in England and Wales

"To direct and control the Force"



"To secure the maintenance of an efficient and effective police service for its area"

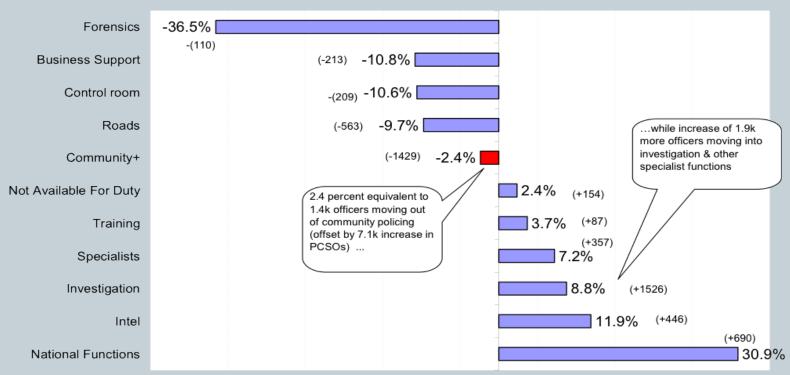
"To promote the efficiency and effectiveness of the police service and account to parliament

HMIC

What was happening 2005-9

Changes in officers by function 05/06 to 08/09

There have been some significant changes in the way officers are used*



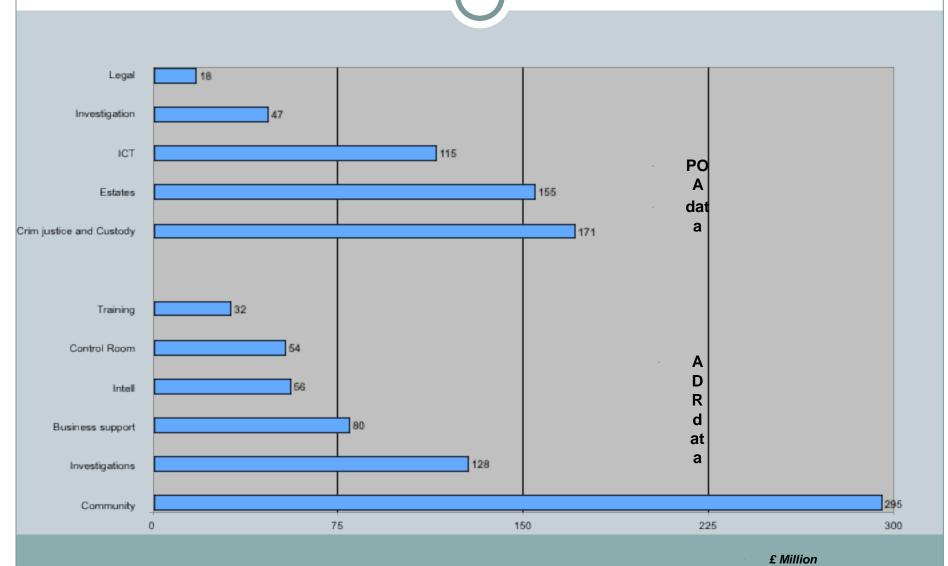
^{*} Excludes Durham, Dorset & MPS due to inconsistent data. Community policing defined as response, neighbourhood, patrol including direct support functions such as custody



Contrasting Reform Potential

- PCCs (diagnostic = disconnect policy democratically elected visible individual- action=election)
- Funding Reductions (diagnosis 12-20%, Policy 20% reduction, action grant reduced 2011-2015)
- NPIA (diagnostic ineffective? policy
 ...stop/redistribute/new bodies? action= closure & newbuild?)
- Free Up Officers (diagnostic too much time on 'bureaucracy'?-direction....?action.....)

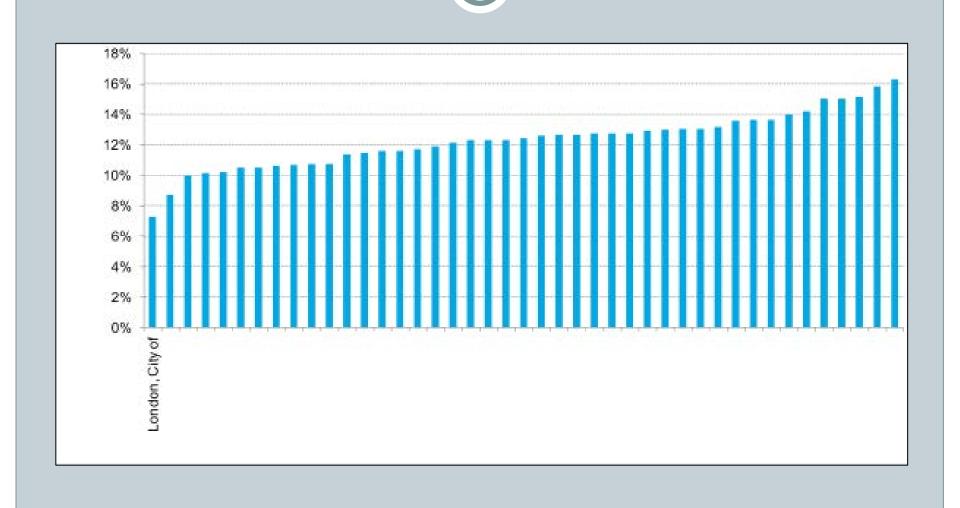
The big ticket items



Opinion and Reform

- People in both fields operate with beliefs and biases. To the extent you can eliminate both and replace them with data, you gain a clear advantage.
- Michael Lewis, Moneyball: The Art of Winning an Unfair Game

% Available Visible Officers in 43 Forces



The National Intelligence Model

We started with this:

Target Offenders

Crime Series

Hot Spots

Preventative Measures

We've ended with 816 pages in 9 volumes...