ARCHIVED - Archiving Content

Archived Content

Information identified as archived is provided for reference, research or recordkeeping purposes. It is not subject to the Government of Canada Web Standards and has not been altered or updated since it was archived. Please contact us to request a format other than those available.

ARCHIVÉE - Contenu archivé

Contenu archivé

L'information dont il est indiqué qu'elle est archivée est fournie à des fins de référence, de recherche ou de tenue de documents. Elle n'est pas assujettie aux normes Web du gouvernement du Canada et elle n'a pas été modifiée ou mise à jour depuis son archivage. Pour obtenir cette information dans un autre format, veuillez communiquer avec nous.

This document is archival in nature and is intended for those who wish to consult archival documents made available from the collection of Public Safety Canada.

Some of these documents are available in only one official language. Translation, to be provided by Public Safety Canada, is available upon request.

Le présent document a une valeur archivistique et fait partie des documents d'archives rendus disponibles par Sécurité publique Canada à ceux qui souhaitent consulter ces documents issus de sa collection.

Certains de ces documents ne sont disponibles que dans une langue officielle. Sécurité publique Canada fournira une traduction sur demande.





BOARD OF POLICE COMMISSIONERS

Wednesday, August 28, 2013 9:00 AM

Bruton Room 3rd Floor, Police Service Centre

Office of the City Clerk

Public Agenda Board of Police Commissioners Wednesday, August 28, 2013

Approval of Public Agenda

Minutes of the meeting held on July 23, 2013.

Administration Reports

PO13-21 Monthly Crime Statistics – July 2013

Recommendation

This report be received and filed.

PO13-22 Mid-Year Crime Statistics Comparison 2004-2013

Recommendation

This report be received and filed.

PO13-23 Letters of Appreciation

Recommendation

This report be received and filed.

Adjournment

AT REGINA, SASKATCHEWAN, TUESDAY, JULY 23, 2013

AT A MEETING OF THE BOARD OF POLICE COMMISSIONERS HELD IN PUBLIC SESSION

AT 9:00 AM

These are considered a draft rendering of the official minutes. Official minutes can be obtained through the Office of the City Clerk once approved.

Present: Mayor Michael Fougere, in the Chair

Councillor Wade Murray

Commissioner Gordon Selinger

Regrets: Councillor Terry Hincks

Commissioner Ron Rasmussen

Also in Committee Assistant, Elaine Gohlke

Attendance: Solicitor, Katrina Swan

Chief of Police, Troy Hagen

Deputy Chief of Police, Bob Morin Superintendent, Brent Schmidt A/Superintendent, Darcy Koch

Executive Director of Administrative Services, Louise Mohr

APPROVAL OF PUBLIC AGENDA

Commissioner Selinger moved, AND IT WAS RESOLVED, that the agenda for this meeting be approved, as submitted.

ADOPTION OF MINUTES

Councillor Murray moved, AND IT WAS RESOLVED, that the minutes for the meeting held on June 19, 2013 be adopted.

ADMINISTRATION REPORTS

PO13-19 Monthly Crime Statistics – June 2013

Recommendation

This report be received and filed.

Commissioner Selinger moved, AND IT WAS RESOLVED, that this report be received and filed.

Recommendation

This report be received and filed.

Councillor Murray moved, AND IT WAS RESOLVED, that this report be received and filed.

RESOLUTION FOR PRIVATE SESSION

Councillor Murray moved, AND IT WAS RESOLVED, that in the interest of the public, the balance of agenda items for this meeting be considered in private session and that the Board recess for 15 minutes.

The Board recessed at 9:07 a.m.	
The media left.	
Chairperson	Secretary

August 28, 2013

To: Members,

Board of Police Commissioners

Re: Monthly Crime Statistics – July 2013

RECOMMENDATION

Receive and file.

CONCLUSION

The crime statistics for the month of July2013 reflect a decrease in Crimes Against the Person of (-10.0%) compared to July 2012, while Crimes Against Property show an (-11.5%) decrease compared to July 2012. Crimes Against the Person and Crimes Against Property show a combined year-to-date reduction of (-11.2%).

BACKGROUND

Each month, reports providing statistics for the City of Regina are presented to the Board for their review and information. This report will provide statistics for the month of July 2013. The Communications Centre statistics are included showing the total calls for service.

DISCUSSION

Crimes Against Property reflect a decrease of (-751) reported incidents over 2012, for an overall year-to-date decrease of (-11.5%). We have seen a decrease of (-327) reported incidents of Theft Under \$5000 for an (-11.6%) decrease. There are (-197) fewer reported incidents of Mischief / Wilful Damage for a (-12.5%) decrease.

Thefts of Auto rates have decreased by (-165) incidents for an overall decrease of (-25.9%) in our year-to-date statistics. The Regina Police Service in conjunction with its partners in the Stolen Auto Strategy continues to pay constant attention to this issue.

Crimes Against the Person reflect a year-to-date decrease of (-169) fewer incidents over July 2013 for a (-10%) decrease. There were 22 reported Robberies in July for a year-to-date decrease of (-22) incidents or a decrease of (-14.6%).

Overall the Regina Police Service has received (-920) fewer reported incidents of Crimes Against the Person and Crimes Against Property combined in 2013 over 2012 incidents for an (-11.2%) decrease.

There were a total of 6136 dispatched Calls for Service in July for a year-to-date reduction of (-0.6%) and Alarm Calls for Service show a year-to-date decrease of (-1.8%).

RECOMMENDATION IMPLICATIONS

Financial Implications

None with respect to this report.

Environmental Implications

None with respect to this report.

Strategic Implications

None with respect to this report.

Other Implications

None with respect to this report.

COMMUNICATIONS

None with respect to this report.

Respectfully submitted,

Troy Hagen, Chief of Police



Regina Police Service



Monthly Statistical Extract (Amendment) July 2013

	2013	2012	YTD	YTD	
Offence	July	July	2013	2012	% Change
Total Crimes Against the Person ¹	233	277	1517	1686	-10.0
Homicide	0	1	6	3	100.0
Attempt Murder	1	0	5	4	25.0
Sexual Assaults	8	11	82	69	18.8
Sexual Crime - Other	4	2	14	10	40.0
Assaults - Level I	115	119	694	803	-13.6
- Level II	47	66	327	381	-14.2
- Level III	7	3	34	33	3.0
- Other Assaults	6	9	39	32	21.9
Robbery	22	27	129	151	-14.6
Kidnapping / Forcible Confinement	0	1	5	8	-37.5
Criminal Harassment / Stalking	3	3	12	14	-14.3
Total Above Person Violations	213	242	1347	1508	-10.7

Total Crimes Against Property ¹	1246	1181	5773	6524	-11.5
Arson	13	8	52	38	36.8
Total Break and Enter	203	206	780	922	-15.4
- Residence	85	94	379	415	-8.7
- Business	12	27	66	132	-50.0
- Othei	106	85	335	<i>375</i>	-10.7
Theft of Motor Vehicle ²	109	132	472	637	-25.9
Theft Over \$5,000	8	11	37	48	-22.9
Theft Under \$5,000	522	480	2494	2821	-11.6
Mischief / Wilful Damage	252	267	1374	1571	-12.5
Total Above Property Violations	1107	1104	5209	6037	-13.7

Other Criminal Code Violations					
Criminal Prostitution	15	12	88	78	12.8
Vehicles Seized / Prostitution Related	6	0	11	3	266.7
Controlled Drug & Substances Act	64	50	420	331	26.9
Criminal Code Traffic					
Impaired / Exceed	63	56	401	300	33.7
Dangerous Drive & Other	290	389	3029	2638	14.8

1479

1458

7290

8210

-11.2

Traffic Tickets Issued ³	3093	2456	18970	19925	-4.8
Calls for Service (Comm Centre)	6136	6265	36045	36277	-0.6
Alarm Calls for Service	690	728	3767	3838	-1.8
Other Calls for Service (Reports taken-no dispatch)	2373	2351	14445	14146	2.1
Total Calls for Service	8509	8616	50490	50423	0.1

Note 1: Total included categories not listed below and counts all the victims of violent violations rather than occurrence:

Total Crimes (Person and Property)

Note 2: Included "Completed" and "Attempted" –Vehicle Theft

Note 3: Excluded "Inspection Tickets" and "24 Hour, 30Day and 90 Day Suspensions"

^{**} Calls For Service are the total number of CAD events generated for police response. CFS totals include CAD events with type code 900 to 963 whether they are dispatched or not.

^{**} Alarms are all CAD events created for police response to alarms defined by the Regina False Alarm Bylaw. Alarm totals are included in Calls for Service totals.



Regina Police Service

Appendix 2

Traffic

July, 2013

	2013	2012	2013		YTD %
Tickets Issued	July	July	YTD	2012 YTD	Change
Traffic Offence Tickets	3093	2456	18970	19925	-4.8
Non-traffic Offence Tickets*	182	186	1059	849	24.7
Total Tickets	3275	2642	20029	20774	-3.6
Cell Phone Charges and Warnings					
Cell Phone Charges (241.1)	24	<i>32</i>	402	359	12.0
Warning Tickets (for use of cell phone)	0	0	2	7	-71.4
Total Warning Tickets	110	62	1399	916	52.7

	2013	2012	2013		YTD %
RID Program	July	July	YTD	2012 YTD	Change
Total RID Phone Calls Received	110	113	586	651	-10.0
RID interception occurrence	8	12	54	66	-18.2
RID Other immediate Contact**	16	6	66	58	13.8
RID Letters	50	45	261	247	5.7
Percentage of calls with Interventions	67.3%	55.8%	65.0%	57.0%	

RID Interception Outcomes***					
RID Impaired Occurrences	4	3	26	12	116.7
RID Other Occurrences	5	8	36	38	<i>-5.3</i>
RID Impaired Charges	8	6	47	24	95.8
RID Other Charges	6	11	42	26	61.5
RID 24 hr, 30 day suspensions	1	na	8	23	-65.2
RID Total Charges and Sanctions	15	17	97	73	<i>32.9</i>

^{*}Non-traffic tickets incl. tickets under the Alcohol and Gaming Regulations Act and Municipal Bylaw excluding Municipal Bylaw speeding

^{**}Other contact means the officer has spoken to the driver or owner and the call is unfounded or no related occurrence

^{***}Occurrences are generally an event occurring at the same place and time. Multiple charges can result from a single occurrence



Regina Police Service

July 2013

Appendix 1

Prepared Aug. 13, 2013

Offence	Reported	Unfounded	Actual	YTD 2013	YTD 2012	% Change
Robbery	6	0	6	25	22	13.6
Robbery - Pursesnatching	1	0	1	7	4	75.0
Robbery - Commercial	1	0	1	25	23	8.7
Robbery - Financial Institution	0	0	0	0	0	0.0
Robbery - Delivery Person	0	0	0	0	2	-100.0
Robbery - Taxi	2	1	1	5	6	-16.7
Robbery - Street	15	0	15	75	104	-27.9
Total Above Violations	25	1	24	137	161	-14.9

		8	MMUNICATION	COMMUNICATIONS CENTRE STATISTICS	ISTICS			
			2013 AN	2013 ANNUAL REPORT				
MONTH	*ADMIN CALLS **ADMIN OFFERED ANSWI	**ADMIN CALLS ANSWERED	**** CALLS ABANDONED	****CALLS FOR 911CALLS 911 CALLS % 911 CALLS *****ALARMS SERVICE OFFERED ANSWERED ABANDONED	911CALLS OFFERED A	911 CALLS INSWERED	911CALLS 911 CALLS % 911 CALLS OFFERED ANSWERED ABANDONED	*****ALARMS
JANUARY	13451	12660	9	4492	4922	4078	17	267
FEBRUARY	12401	11689	9	4137	4494	3749	17	424
MARCH	13672	12770		4491	5181	4289	17	459
APRIL	13394	12495		4618	5617	4675	17	443
MAY	15924	14529	6	5819	6154	5186	16	573
JUNE	15696	14355	8	6352	6787	5704	16	611
JULY	15865	14576	80	6136	6231	5214	16	069
AUGUST								
SEPTEMBER								
OCTOBER								
NOVEMBER								
DECEMBER								
TOTAL	100403	93074		36045	39386	32895		3767
AVERAGE	14343	13296	7	5149	5627	4699	17	538

****CFS exclude Traffic Stops, Traffic Pursuits, Subject Stops, Subject Pursuits, Private Seizures & Test Calls

*** CFS are based on midnight to midnight

As of June 1, 2010, the CFS stats DO NOT include 10-10 calls.

These statistics have been verified and should be used for all public release information.

The 911 calls answered and offered have been changed to exclude 911 test calls

Date Run: 2013/08/16 10:38:37 From: 2013/07/01 To: 2013/07/31

Crime Classes	Al Ritchie	Albert Park	Argyle Park	Boothill	Cathedral	Centre Square	Core Group	Coronation Park	Dewdney East	Dieppe	Eastview	Gardiner Park	Gladmer Park	Hillsdale	Lakeview	Market Square	McNab	Mount Royal	Normanview	Normanview West	North Central	North East	Prairie View	Regent Park	Rosemont	Ross Industrial	Rural	Sherwood Estates	Twin Lakes	University Park	Unverified Address	Uplands	Walsh Acres	Warehouse District	Wascana Park	Whitmore Park	Total
Arson	0	0	0	0	2	0	0	0	0	0	1	0	0	0	1	0	0	0	0	0	6	0	0	0	2	0	0	0	0	1	0	0	0	0	0	0	13
Assault	8	5	0	3	5	3	20	4	10	1	6	0	1	2	2	2	1	1	2	0	52	12	2	2	6	1	0	0	1	0	4	1	2	0	3	0	162
Attempt Murder	0	0	0	0	0	0	0	0	0	0	0	0	0	0	0	0	0	0	0	0	1	0	0	0	0	0	0	0	0	0	0	0	0	0	0	0	1
B&E (Business)	0	0	0	0	0	0	0	1	0	0	3	0	0	0	0	0	0	0	0	0	3	2	0	0	0	3	0	0	0	0	0	0	0	0	0	0	12
B&E (Garage)	2	1	0	5	11	0	1	3	1	5	2	2	2	3	14	0	1	0	1	0	12	2	0	3	0	0	0	1	1	0	0	2	1	0	0	0	76
B&E (Other)	1	1	0	0	0	0	4	0	1	0	4	0	0	0	0	0	0	0	0	0	6	0	3	0	1	6	0	0	0	0	0	0	0	6	0	0	33
B&E (Residence)	1	2	0	0	5	0	6	3	0	1	2	7	0	0	4	0	0	0	0	0	16	7	15	1	3	2	0	1	1	1	1	8	2	0	0	0	89
Controlled Drugs	1	0	3	0	6	0	2	2	8	1	1	1	0	1	4	6	3	1	0	1	10	3	3	0	3	0	0	0	0	1	0	0	2	5	0	0	68
Crimes Against Property(2150 -2166)	9	13	3	0	6	0	6	9	8	1	4	5	0	3	3	4	1	3	2	1	21	10	5	0	4	1	0	5	6	6	12	4	6	0	0	2	163
Dangerous Operation	1	0	0	0	0	0	0	1	1	0	1	0	1	0	2	1	0	0	0	0	7	0	1	1	1	2	0	0	0	0	0	0	0	0	1	0	21
HWY Traffic Violation	4	19	7	0	14	3	14	11	9	1	6	26	2	4	9	15	2	2	2	6	34	10	0	0	1	9	1	2	3	3	27	3	8	12	8	0	277
Impaired Operation	2	3	1	1	3	2	6	2	6	0	2	2	1	1	0	3	1	2	0	1	15	2	1	0	1	2	0	1	2	1	0	0	2	7	3	1	77
Municipal ByLaws	1	0	0	0	0	1	0	0	0	0	0	0	0	1	0	1	0	0	0	0	1	1	0	0	0	0	0	0	1	0	0	0	0	0	0	0	7
Offensive Weapons	0	0	0	0	0	0	2	0	0	0	1	1	0	0	1	0	0	1	0	0	8	0	1	0	1	0	0	0	0	0	0	0	0	0	0	0	16
Other Crminal Code Traffic	6	1	0	0	4	1	4	3	5	0	2	1	1	1	1	4	0	1	0	0	5	4	0	0	0	0	0	0	1	0	0	0	1	1	0	0	47

1 / 3 Note: This report includes all violations, not just the Most Serious Violation.

The crime classes are taken from the UCR so the results are contingent on the UCR reports have been completed for the time period specified.

Show Non Reportable Incidents: No

Show Unfounded Incidents: No

Date Run: 2013/08/16 10:38:37 From: 2013/07/01 To: 2013/07/31

Crime Classes	Al Ritchie	Albert Park	Argyle Park	Boothill	Cathedral	Centre Square	Core Group	Coronation Park	Dewdney East	Dieppe	Eastview	Gardiner Park	Gladmer Park	Hillsdale	Lakeview	Market Square	McNab	Mount Royal	Normanview	Normanview West	North Central	North East	Prairie View	Regent Park	Rosemont	Ross Industrial	Rural	Sherwood Estates	Twin Lakes	University Park	Unverified Address	Uplands	Walsh Acres	Warehouse District	Wascana Park	Whitmore Park	Total
Other Federal Statute Violations	0	0	0	0	0	0	4	0	1	0	1	1	0	1	2	2	1	1	1	0	12	1	0	0	1	0	0	2	0	0	0	0	2	0	0	0	33
Other Theft Over	1	0	0	0	0	0	0	0	0	0	1	0	1	0	0	0	0	0	0	0	0	1	0	0	0	1	0	0	0	0	0	0	0	0	0	0	5
Other Theft Under	7	7	7	0	11	7	15	7	6	4	4	9	0	8	7	8	1	0	5	2	41	15	4	1	5	4	0	1	5	5	11	0	10	3	3	3	226
OtherCrimina lCode (A)	4	5	1	2	7	7	69	7	11	0	7	3	0	1	3	194	4	5	5	0	65	12	1	4	5	1	0	1	0	2	2	2	1	4	1	3	439
OtherCrimina ICode (B)	0	0	0	0	1	0	4	1	2	1	0	1	0	2	0	1	0	1	0	0	0	3	1	0	1	0	0	0	0	0	0	0	0	2	0	0	21
Property Damage	11	9	6	5	17	7	13	10	13	1	2	8	0	3	7	4	1	4	3	5	58	19	3	4	4	4	1	2	7	2	4	5	11	3	18	4	278
Prostitution	0	0	0	0	0	0	1	0	0	0	0	0	0	0	0	0	0	0	0	0	12	0	0	0	0	0	0	0	0	0	1	0	0	1	0	0	15
Provincial Statutes	9	12	1	0	10	10	60	7	9	0	1	7	3	1	6	173	0	1	2	2	41	4	0	4	3	0	1	3	2	2	2	0	6	4	7	0	393
Sexual Assault	0	1	0	0	0	0	0	3	0	0	0	1	0	0	1	1	0	0	0	0	2	0	1	1	0	0	0	1	0	0	3	1	0	0	0	0	16
Shoplift Under	1	13	5	0	5	4	1	3	1	0	0	14	0	1	0	16	0	0	0	1	1	4	0	0	0	0	0	0	0	0	0	0	12	4	0	0	86
Special Inq (8510-8665)	34	20	8	3	16	11	87	36	50	8	17	17	11	18	10	21	3	3	17	5	132	33	2	10	29	0	1	9	13	3	148	8	14	9	12	5	823
Special Inq (8670-8814)	28	28	12	8	43	13	39	26	40	2	25	24	2	10	15	33	6	6	5	8	106	29	5	3	8	19	1	12	7	10	17	4	19	42	13	8	676
Theft From Auto Over	0	1	0	0	0	0	1	0	0	0	0	1	0	0	0	0	0	0	0	0	0	0	0	0	0	0	0	0	0	0	0	0	0	0	0	0	3
Theft From Auto Under	7	7	1	5	18	6	6	12	7	1	9	23	3	4	26	3	1	2	3	5	28	11	20	8	5	1	0	5	5	16	12	3	7	2	1	1	274
Theft of Motor Vehicle VA, VT	5	1	0	1	4	3	6	4	5	0	6	6	1	4	5	0	0	4	1	1	14	3	3	1	5	5	0	1	1	7	3	2	5	1	0	1	109

2 / 3 Note: This report includes all violations, not just the Most Serious Violation.

The crime classes are taken from the UCR so the results are contingent on the UCR reports have been completed for the time period specified.

Show Non Reportable Incidents: No

Show Unfounded Incidents: No

Date Run: 2013/08/16 10:38:37 From: 2013/07/01 To: 2013/07/31

Crime Classes	Al Ritchie	Albert Park	Argyle Park	Boothill	Cathedral	Centre Square	Core Group	Coronation Park	Dewdney East	Dieppe	Eastview	Gardiner Park	Gladmer Park	Hillsdale	Lakeview	Market Square	McNab	Mount Royal	Normanview	Normanview West	North Central	North East	Prairie View	Regent Park	Rosemont	Ross Industrial	Rural	Sherwood Estates	Twin Lakes	University Park	Unverified Address	Uplands	Walsh Acres	Warehouse District	Wascana Park	Whitmore Park	Total
Theft of Other Vehicle VM, VO	0	0	0	0	0	0	0	0	0	0	0	0	0	0	0	0	0	0	0	0	0	0	0	0	0	0	0	0	0	0	0	4	0	0	0	0	4
Violence/Thre at	3	1	0	1	2	1	3	3	2	0	2	0	0	0	2	3	0	0	0	0	17	1	1	1	1	0	0	0	0	0	0	1	1	1	0	1	48
Total	146	150	55	34	190	79	374	158	196	27	110	160	29	69	125	495	26	38	49	38	726	189	72	44	90	61	5	47	56	60	247	48	112	107	70	29	451 1

3 / 3 Note: This report includes all violations, not just the Most Serious Violation.

The crime classes are taken from the UCR so the results are contingent on the UCR reports have been completed for the time period specified.

Show Non Reportable Incidents: No

Show Unfounded Incidents: No

Date Run: 2013/08/16 10:44:55 From: 2013/01/01 To: 2013/07/31

Crime Classes	Al Ritchie	Albert Park	Argyle Park	Boothill	Cathedral	Centre Square	Core Group	Coronation Park	Dewdney East	Dieppe	Eastview	Gardiner Park	Gladmer Park	Hillsdale	Lakeview	Market Square	McNab	Mount Royal	Normanview	Normanview West	North Central	North East	Prairie View	Regent Park	Rosemont	Ross Industrial	Rural	Sherwood Estates	Twin Lakes	University Park	Unverified Addres	Uplands	Walsh Acres	Warehouse District	Wascana Park	Whitmore Park	Total
Arson	1	2	1	1	2	0	2	2	3	0	2	3	0	2	1	1	0	1	0	1	20	0	0	0	2	0	0	0	0	2	88	0	0	ট 0	1	0	50
Assault	63	32	8	7		19		45	61	5	26	10	8	18	11	27	4	9	15		308	51	4	10	32	7	0	8	4	6	35	15	15	20	8	-	103
	_		_			_				_	_		_		_				_		_	_	_	_			_	_		_		_					4
Attempt Murder	0	0	0	0	1	0	2	0	0	0	0	0	0	0	0	0	0	0	0	0	2	0	0	0	0	0	0	0	0	0	0	0	0	0	0	0	5
B&E (Business)	0	0	1	0	2	3	2	4	2	0	13	6	0	1	1	0	0	0	0	1	9	5	0	0	1	12	0	0	0	0	0	0	0	2	0	0	65
B&E (Garage)	15	5	0	8	23	2	4	9	8	5	19	3	2	4	41	0	2	4	3	1	43	8	3	5	8	0	0	1	1	0	0	3	3	0	0	3	236
B&E (Other)	3	6	6	0	0	3	5	0	4	0	15	1	0	1	1	3	1	0	0	0	10	3	3	0	3	21	0	0	2	1	1	0	2	11	0	0	106
B&E (Residence)	18	17	4	3	17	7	21	13	18	2	18	17	3	4	11	0	0	5	2	4	90	22	31	6	10	4	0	4	7	11	3	9	11	0	0	1	393
B&E Motor Vehicle Firearms	0	0	0	0	0	0	0	0	0	0	0	0	0	0	0	0	0	0	0	0	1	0	0	0	0	0	0	0	0	0	0	0	0	0	0	0	1
Controlled Drugs	18	9	7	3	37	1	35	11	20	3	6	8	4	5	7	27	8	2	8	12	88	19	4	6	18	2	0	1	4	3	7	1	11	18	5	6	424
Crimes Against Property(2150 -2166)	29	46	10	5	23	10	53	15	37	4	9	29	1	16	17	19	4	8	9	8	80	40	8	6	15	9	0	16	11	18	39	10	18	22	5	7	656
Dangerous Operation	4	6	2	0	2	0	4	3	4	0	7	1	1	2	4	1	2	1	1	2	17	7	2	5	4	2	1	1	4	2	0	1	0	1	3	0	97
Deprivation of Freedom	1	0	0	0	0	0	0	1	2	0	0	0	0	1	0	0	0	0	0	0	3	1	0	0	2	1	0	0	0	0	0	0	0	0	0	0	12
HWY Traffic Violation	64	183	61	8	103	54	139	88	97	9	49	183	30	65	59	108	12	9	15	49	371	115	13	20	41	82	4	20	33	20	352	12	66	93	59	13	269 9
Impaired Operation	27	13	7	2	26	4	31	29	36	0	10	14	1	5	7	30	8	4	3	4	84	20	3	7	10	23	1	10	12	7	1	4	7	38	11	1	500
Municipal ByLaws	5	4	1	0	5	2	3	3	3	0	1	1	1	2	4	3	1	1	0	0	9	3	1	1	3	0	0	1	3	0	2	1	1	1	0	2	68
Offensive Weapons	5	5	1	2	9	1	4	2	5	1	3	5	0	4	1	3	2	1	0	1	54	7	2	6	4	0	0	0	0	0	0	4	2	1	1	0	136

^{1 / 3} Note: This report includes all violations, not just the Most Serious Violation.

The crime classes are taken from the UCR so the results are contingent on the UCR reports have been completed for the time period specified.

Show Non Reportable Incidents: No

Show Unfounded Incidents: No

Date Run: 2013/08/16 10:44:55 From: 2013/01/01 To: 2013/07/31

Crime Classes	Al Ritchie	Albert Park	Argyle Park	Boothill	Cathedral	Centre Square	Core Group	Coronation Park	Dewdney East	Dieppe	Eastview	Gardiner Park	Gladmer Park	Hillsdale	Lakeview	Market Square	McNab	Mount Royal	Normanview	Normanview West	North Central	North East	Prairie View	Regent Park	Rosemont	Ross Industrial	Rural	Sherwood Estates	Twin Lakes	University Park	Unverified Address	Uplands	Walsh Acres	Warehouse District	Wascana Park	Whitmore Park	Total
Other Crminal Code Traffic	19	13	5	0	33	14	39	14	25	3	12	9	3	7	7	18	2	5	5	5	60	20	1	3	7	10	0	2	7	3		5	3	10	1	0	379
Other Federal Statute Violations	3	4	1	0	6	3	120	5	12	0	3	4	3	4	3	16	3	1	1	0	57	6	0	1	4	0	0	3	2	1	3	0	6	1	1	0	277
Other Theft Over	1	2	0	0	0	0	1	0	1	1	6	1	2	0	1	1	0	0	0	0	3	2	0	0	0	4	0	0	1	0	1	0	0	0	1	0	29
Other Theft Under	38	48	24	3	51	26	63	39	90	9	26	47	9	28	27	45	3	5	10	18	165	36	6	6	21	13	0	8	22	10	54	6	31	27	17	5	103 6
OtherCrimina lCode (A)	47	42	20	4	48	36	360	54	49	4	21	23	5	19	13	139 1	13	11	21	11	400	71	2	10	37	4	2	8	10	8	12	9	27	18	12	6	282 8
OtherCrimina lCode (B)	5	4	1	1	11	3	9	2	4	1	2	2	1	4	1	25	3	1	1	2	25	8	5	4	5	2	0	0	2	1	3	0	0	4	1	3	146
Property Damage	57	51	27	8	53	27	96	57	84	5	23	50	11	37	26	43	15	17	14	18	311	80	17	27	34	14	2	15	34	14	55	17	48	20	51	12	147 0
Prostitution	0	0	0	0	2	1	7	2	1	0	0	0	0	0	0	1	0	0	0	0	69	0	0	0	0	0	0	0	0	0	1	0	0	4	0	0	88
Provincial Statutes	54	65	11	4	64	58	460	46	57	5	19	35	30	24	32	114 3	4	8	6	8	299	43	8	11	16	10	2	10	15	3	24	3	13	33	34	2	265 9
Sexual Assault	4	5	0	2	4	0	13	6	6	0	1	3	3	0	2	2	0	1	0	0	18	2	1	3	0	1	0	1	0	2	15	3	0	0	2	1	101
Shoplift Under	1	51	28	0	26	12	4	23	15	0	0	152	6	9	0	69	0	0	0	7	15	36	0	0	6	2	0	0	1	0	0	0	66	30	0	0	559
Special Inq (8510-8665)	275	215	103	23	207	101	774	248	392	40	108	142	61	136	116	201	55	66	107	48	128 1	275	75	62	173	40	7	87	86	43	918	89	114	63	65	48	684 4
Special Inq (8670-8814)	202	225	86	41	296	85	327	202	297	27	160	136	35	91	138	244	65	28	40	69	770	215	23	45	106	240	14	61	58	79	145	36	116	263	90	44	509 9
Str Racing Offences	0	0	0	0	0	0	0	0	0	0	0	0	0	0	0	0	0	0	0	0	0	0	0	0	0	0	0	0	0	0	0	0	0	0	1	0	1
Theft From Auto Over	0	1	0	0	1	0	2	1	0	0	0	1	0	2	0	0	0	0	0	1	0	0	0	0	0	0	0	0	1	0	1	0	0	0	0	0	11
Theft From Auto Under	38	51	13	18	59	11	42	37	56	4	22	61	6	28	58	43	5	10	13	12	127	43	41	16	45	22	1	18	28	46	52	13	45	23	7	16	113 0

^{2 / 3} Note: This report includes all violations, not just the Most Serious Violation.

The crime classes are taken from the UCR so the results are contingent on the UCR reports have been completed for the time period specified.

Show Non Reportable Incidents: No

Show Unfounded Incidents: No

Date Run: 2013/08/16 10:44:55 From: 2013/01/01 To: 2013/07/31

Crime Classes	Al Ritchie	Albert Park	Argyle Park	Boothill	Cathedral	Centre Square	Core Group	Coronation Park	Dewdney East	Dieppe	Eastview	Gardiner Park	Gladmer Park	Hillsdale	Lakeview	Market Square	McNab	Mount Royal	Normanview	Normanview West	North Central	North East	Prairie View	Regent Park	Rosemont	Ross Industrial	Rural	Sherwood Estates	Twin Lakes	University Park	Unverified Address	Uplands	Walsh Acres	Warehouse District	Wascana Park	Whitmore Park	Total
Theft of Motor Vehicle VA, VT	31	12	5	1	15	5	29	19	19	2	26	18	3	7	9	2	1	8	9	4	83	29	8	3	15	16	0	4	5	13	10	7	20	12	1	4	455
Theft of Other Vehicle VM, VO	1	0	1	0	0	0	0	0	0	0	2	1	0	0	1	0	0	0	0	0	0	0	0	0	0	1	0	2	0	3	0	6	1	0	0	0	19
Violation Causing Death	0	0	0	0	1	1	1	1	0	0	0	0	0	0	0	0	0	0	0	0	2	0	0	0	0	0	0	0	0	0	0	0	0	0	0	0	6
Violence/Thre at	16	15	4	3	17	5	19	13	28	3	7	6	2	2	4	19	1	1	2	1	81	11	5	3	6	1	0	7	5	0	7	7	10	5	3	6	325
Total	104 5	113 2	438	147	117 8		276 4	994	143 6	133	616	972	231	528	603	348 5	214	207	285	300	495 5	_	266	266	628	543	34	288	358	296	175 0	261	636	720	380	183	299 44

3 / 3 Note: This report includes all violations, not just the Most Serious Violation.

The crime classes are taken from the UCR so the results are contingent on the UCR reports have been completed for the time period specified.

Show Non Reportable Incidents: No

Show Unfounded Incidents: No

August 28, 2013

To: Members,

Board of Police Commissioners

Re: Mid-Year Crime Statistics Comparison 2004-2013

RECOMMENDATION

That this report be received and filed.

CONCLUSION

Regina's total reported crime at mid-year 2013 was at its lowest point in the past ten years. Both Crimes Against the Person and Crimes Against Property were ten-year lows. Crime types that were ten-year lows included Assault, Robbery, Criminal Harassment / Stalking, Motor Vehicle Theft, Theft, Break and Enter, and Mischief. Traffic offences (Criminal Code and Highway Traffic Act offences) and drug offences were at ten-year highs.

BACKGROUND

Twice each year, once at mid-year and once at year-end, the Regina Police Service provides an analysis of police-reported crime in Regina over the previous ten-year period. This report compares data compiled from January 1 to June 30 for the period of 2004 through 2013.

Measuring crime statistics¹ and their changes over time is effective for identifying trends. The Regina Police Service gathers data in the same manner each year, allowing for reliable analyses of crime within the city over time.

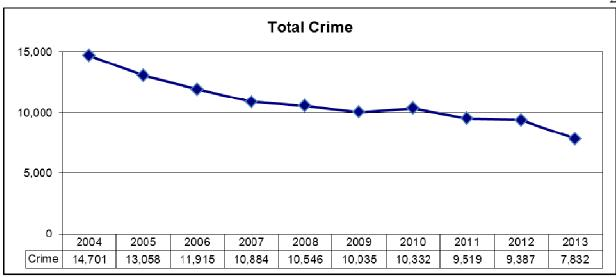
DISCUSSION

There were 16.6% fewer reported Total Crimes² than at mid-year 2012 and 46.7% fewer than at mid-year 2004. In the first six months of 2004, the number of reported crimes in the City of Regina was 14,701compared to 7,832 in 2013. This is a reduction of over 1,500 incidents compared to the year before and almost seven thousand compared to a decade earlier.

¹ Absolute crime counts, rather than crime rates or crime severity, are the basis of this analysis. These statistics are not intended for comparison with other jurisdictions that may use different methodologies or have different reporting criteria.

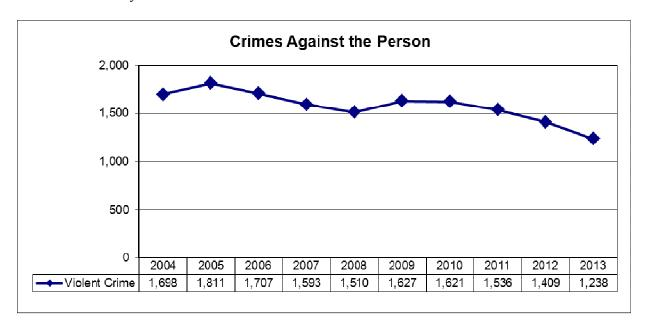
² Included in Total Crime are Crimes Against the Person, Crimes Against Property, and Other Criminal Code violations.

² Included in Total Crime are Crimes Against the Person, Crimes Against Property, and Other Criminal Code violations. Traffic and drug violations are not included.



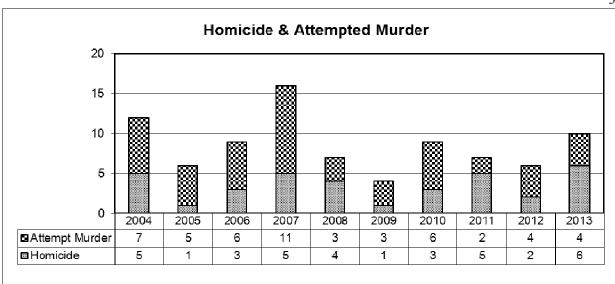
Crimes Against the Person

There were 12.1% fewer reported Crimes Against the Person than at mid-year 2012 and 27.1% fewer than at mid-year 2004.

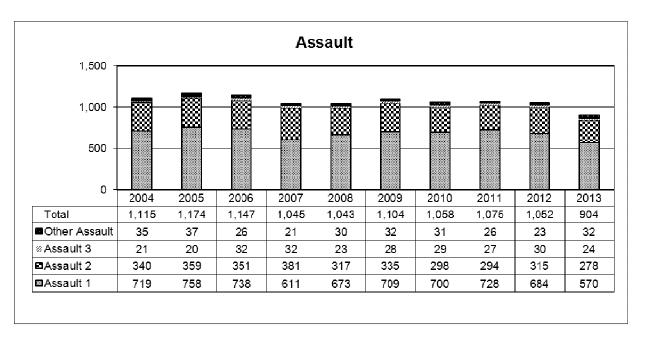


The six Homicides at mid-year 2013 were more than the mean average for the mid-point for the ten-year period ($\bar{x} = 3.5$). The four Attempted Murders were fewer than the ten-year mean average ($\bar{x} = 5.1$).³

³ Percentage changes will not be utilized in this report when discussing crime types with relatively low counts. Instead, comparisons to the ten-year mean average (\bar{x}) will be utilized when appropriate.

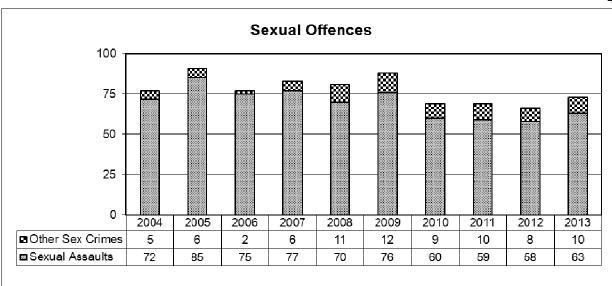


The total Assaults reported at mid-year 2013 were a ten-year low, with 14.1% fewer than at mid-year 2012 and 18.9% fewer than at mid-year 2004. Almost two-thirds of the total Assaults in the first half of 2013 were Common Assaults, with Assaults with a Weapon or Causing Bodily Harm comprising most of the remaining third. Aggravated Assaults accounted for 2.7% of the total Assault count.

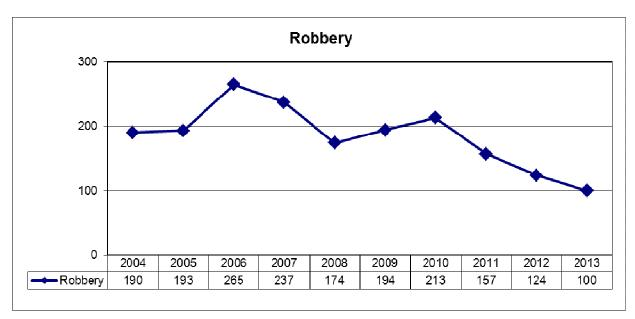


The sixty-three Sexual Assaults at mid-year 2013 were lower than the ten-year average ($\bar{x} = 69.5$). The ten Other Sex Crimes⁴ were higher than the ten-year mean average ($\bar{x} = 7.9$).

⁴ The crime category Other Sexual Crime includes (though this is not an exhaustive list): Sexual Interference, Invitation to Sexual Touching, Luring a Child via a Computer, and Voyeurism.

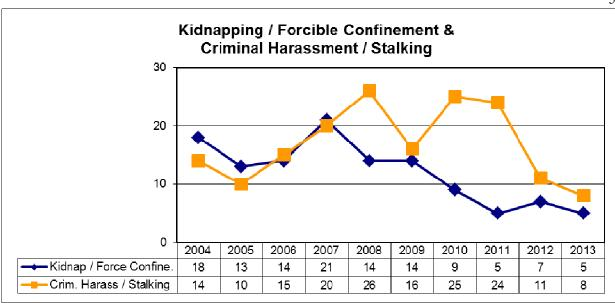


Robbery at mid-year 2013 was a ten-year low, with 19.4% fewer reported than at mid-year 2012 and 47.4% fewer than at mid-year 2004. Developing a comprehensive strategy to reduce street robbery is an initiative in the Regina Police Service Strategic Plan. To this end, a new Regina Police Service Robbery strategy was implemented on January 13th of this year.



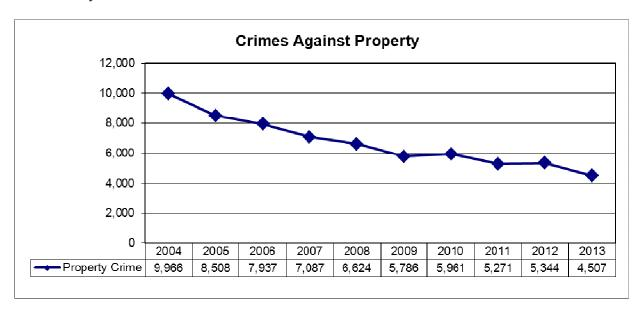
The five reported occurrences of Kidnapping / Forcible Confinement at mid-year 2013 was lower than the ten-year mean average ($\bar{x} = 12.0$).

The eight reported Criminal Harassment / Stalking occurrences at mid-year 2013 was lower than the ten-year mean average ($\bar{x} = 16.9$).

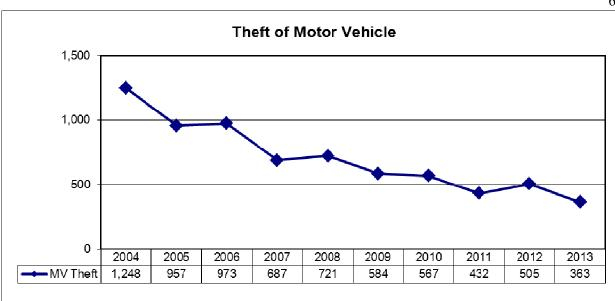


Crimes Against Property

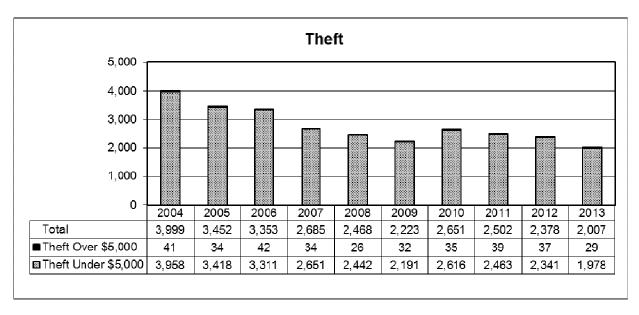
There were 15.7% fewer reported Crimes Against Property than at mid-year 2012 and 54.8% fewer than at mid-year 2004.



The number of Theft of Motor Vehicle occurrences in the first half of 2013 was a ten-year low, with 28.1% fewer Motor Vehicles Thefts than at mid-year 2012 and 70.9% fewer than at mid-year 2004. Contributing factors to this decrease include the Regina Police Auto Theft Strategy, as well as improved security features in newer vehicles.



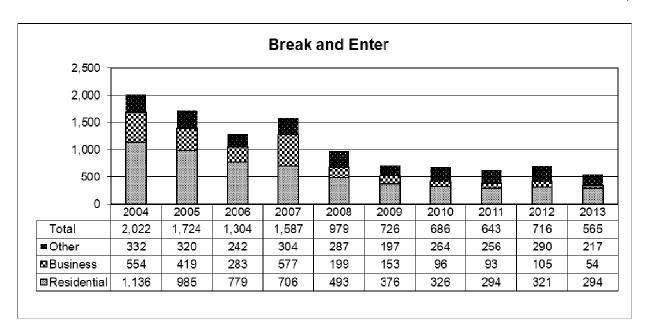
Theft⁵ comprised over one-quarter of Total Crime in Regina in the first half of 2013. Like Theft of Motor Vehicle, Theft was at a ten-year low with 15.6% fewer than at mid-year 2012 and 49.8% fewer than at mid-year 2004. Less than 2% of Thefts involved property valued at more than \$5,000. Over one-third of the reported Theft offences were Theft from Auto.



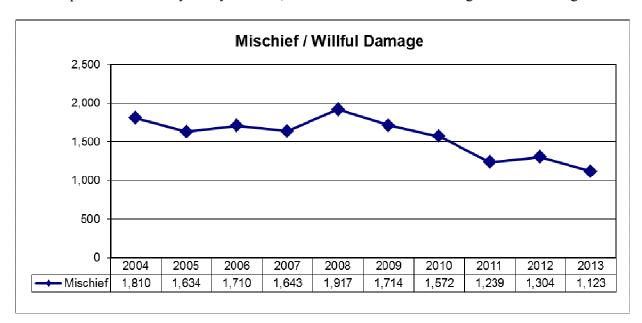
Break and Enter occurrences were also a ten-year low. There were 21.1% fewer reported Break and Enters than at mid-year 2012 and 72.1% fewer than at mid-year 2004. A reduction strategy, modeled after the Regina Auto Theft Strategy, was implemented following the increase in Break and Enters from 2006 to 2007. Preventative measures taken by Reginans, such as home security systems, may also partly explain the ten-year reduction.

-

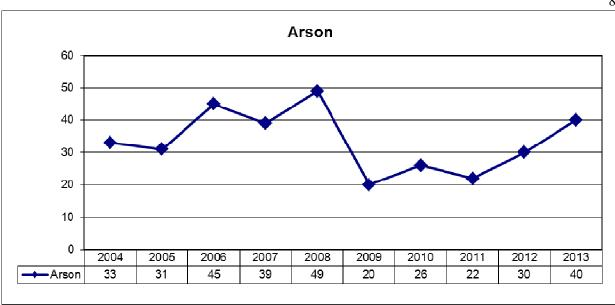
⁵ The category Theft includes: theft, shoplifting, and theft from motor vehicle. The category does not include theft of motor vehicle.



Mischief / Willful Damage at mid-year 2013 were also a ten-year low, with 13.9% fewer reported than at mid-year 2012 and 38.0% fewer than at mid-year 2004. The City of Regina and the Regina Police Service encourage public reporting of graffiti, a form of Mischief. The Regina Police Service also implemented a Graffiti Coordinator position in 2011 to increase investigative capacity. Of the reported Mischief by mid-year 2013, 15.9% were recorded as being occurrences of graffiti.

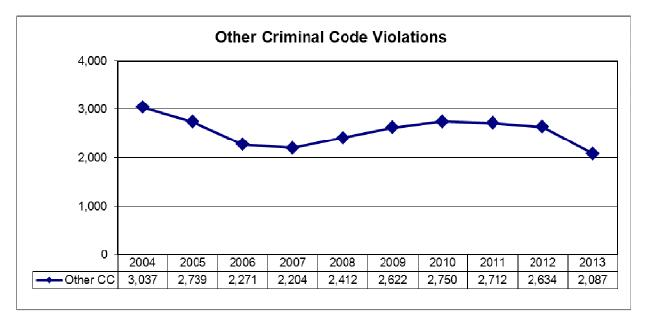


The forty reported Arson incidents at mid-year 2013 was higher than the ten-year mean average ($\bar{x} = 33.5$).



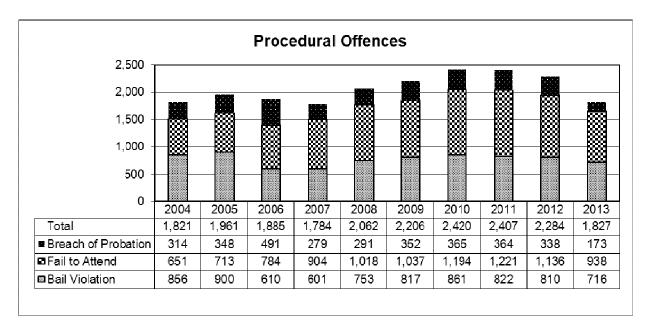
Other Criminal Code Violations

There were 20.8% fewer Other Criminal Code violations⁶ than at mid-year 2012 and 31.3% fewer than at mid-year 2004. Some reports falling under Other Criminal Code violations – such as procedural (or administration of justice) offences and prostitution charges – are partially generated through police initiatives and projects.

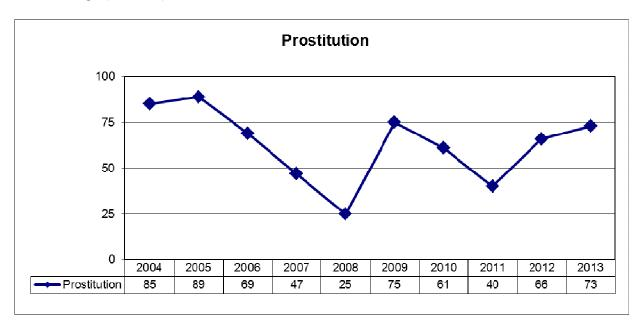


⁶ The crime category Other Criminal Code Violations includes: procedural violations, offensive weapons violations, prostitution, counterfeiting currency, and gaming and betting.

There were 20.0% fewer Procedural Offences than at mid-year 2012 but virtually the same number as at mid-year 2004. Procedural Offences make up a large portion of Other Criminal Code violations. Breach of Probation, Fail to Attend Court, and Bail Violations combined to account for 87.5% of all Other Criminal Code violations in the first half of 2013.

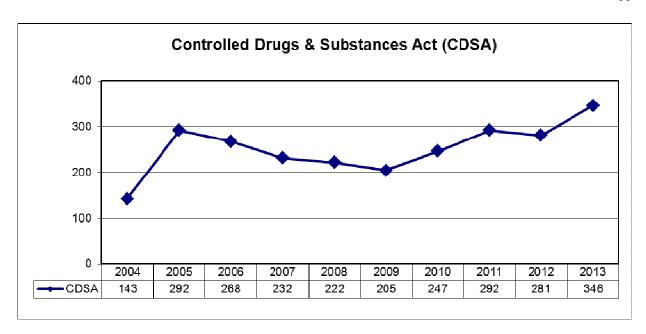


The seventy-three occurrences of Prostitution at mid-year 2013 were comparable to the ten-year mean average ($\bar{x} = 63.0$).

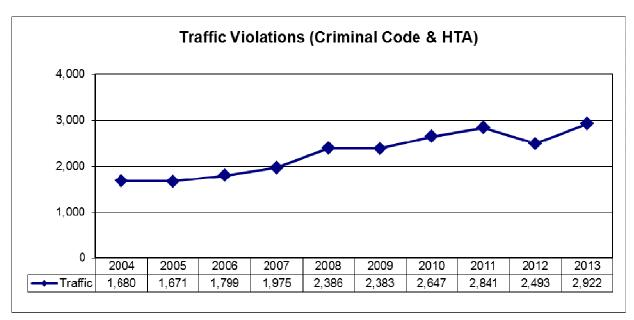


Controlled Drugs & Substances Act (CDSA) and Traffic Violations

There were 23.1% more CDSA occurrences than at mid-year 2012 and 142.0% more than at mid-year 2004. The increase in CDSA occurrences from 2004 to 2005 was related to the creation of a Special Enforcement Team (SET) and, shortly after, the Combined Forces Special Enforcement Unit (CFSEU), as well as organizational restructuring in the Regina Police Service's Criminal Investigation Division (CID).



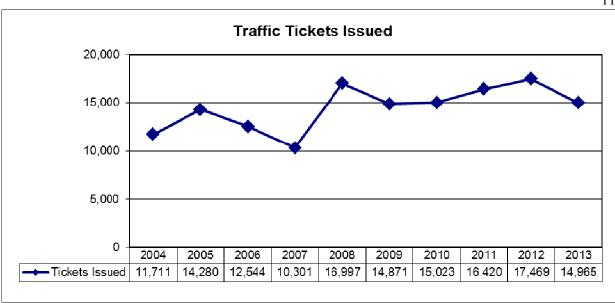
Traffic Violations, including offences from both the Criminal Code and the provincial Highway Traffic Act, increased by 17.2% compared to mid-year 2012 and by 73.9% compared to mid-year 2004. The number of Traffic Violations is partially generated through traffic initiatives and projects. Report Impaired Drivers (RID) and Enforcement Overdrive are two examples of collaborative programs that address impaired driving.



There were 14.3% fewer traffic tickets issued⁷ than at mid-year 2012 but 27.8% more than at mid-year 2004.

-

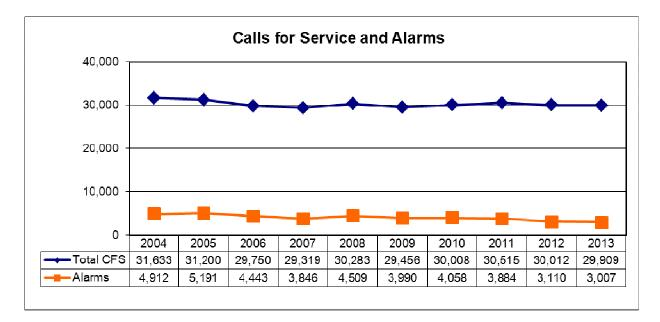
⁷ Included are traffic stops and red light camera tickets.



Calls for Service

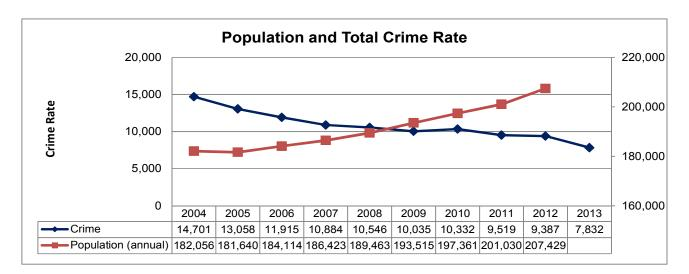
There were 0.3% fewer Calls for Service than at mid-year 2012 and 5.5% fewer than at mid-year 2004. Total Calls for Service have been relatively consistent over the ten-year period.

There were 3.3% fewer Alarm calls than at mid-year 2012 and 38.8% fewer than in 2004. Legislation regarding responsible alarm use was brought into force after the peak in 2005.



SUMMARY

Despite the expansion and population growth that Regina has experienced in recent years, crime in the city continues to decline. Over the last decade there has been a 46.7% reduction in crime, despite an increase of 13.9% in the population over the last nine years⁸.



Furthermore, both Crimes Against the Person and Crimes Against Property at mid-year 2013 were ten-year lows. Counts for drug and traffic offences were at ten-year highs, though the counts in these categories are for the most part enforcement driven.

RECOMMENDATIONS IMPLICATIONS

Financial Implications

None with respect to this report.

Environmental Implications

None with respect to this report.

Strategic Implications

None with respect to this report.

Other Implications

None with respect to this report.

COMMUNICATIONS

None with respect to this report.

⁸ Population estimates are based on the City of Regina Health population numbers provided by E. McGirr, Long Range Planning Branch, Planning Department, City of Regina.

Respectfully submitted,

Troy Hagen, Chief of Police

August 28, 2013

To: Members,

Board of Police Commissioners

Letters of Appreciation Re:

RECOMMENDATION

That this report be received and filed.

CONCLUSION

Copies of letters are being filed with the Board for information purposes.

BACKGROUND

The attached copies of letters have been received from the following:

- Tim Kehler
- **Rvan Batters**
- Margaret Greig
- Saskatchewan Legislative Internship Program
- Erika Vogel
- Laurica Stephan
- Jason Cossette & Jason Gasmo, Co-Chairs CPC Regina Centre Plywood Cup Committee
- A A A UR Pride Centre for Sexuality and Gender Diversity
- Rick Klein
- Kevin Murphy, Resource Management and Compliance Division
- Gerry Thomas, Public Prosecutions
- Regina Hotel Association
- Corby
- **Wounded Warriors**

DISCUSSION

Comments pertaining to any specific letter are welcome.

RECOMMENDATION IMPLICATIONS

Financial Implications

None with respect to this report.

Environmental Implications

None with respect to this report.

Strategic Implications

None with respect to this report.

Other Implications

None with respect to this report.

COMMUNICATIONS

Copies of letters are forwarded to:

- > Member
- > Supervisor
- ➤ Human Resources for personal file
- > Department bulletin board

Respectfully submitted,

Troy Hagen, Chief of Police

Garner, Judy

Subject:

FW: Lost Kid at Mercury Cafe

A/Sgt. Darren McPherson

From: Decelles, Kaeli

Sent: Monday, August 12, 2013 8:12 AM

To: ALL

Subject: Lost Kid at Mercury Cafe

Huge thank you to the officer that helped with a lost kid:



Tim Kehler The Tunice has

A (lost) kid came into The Mercury, they served him, & reginapolice showed up to bring him home, the cop offered to pay

for his food

Expand

◆ Reply t1 Retweet ★

*** MO

Your Adjois Strain Mill Port

Kaeli Decelles

Social Media Officer Regina Police Service p 306 777.6370 c 306.539.2233 f 306 949.7275

facebook.com/ReginaPoliceService

@reginapolice reginapolice.ca

1

Garner, Judy

From:

Nagy, Lana

Sent:

Friday, August 02, 2013 11:07 AM

To:

Garner, Judy

Subject:

A call to say thank you....

Hi Judy,

I just received a call from Mr. Ryan Batters of ________, Regina. Ryan was the victim in incident # on Aug 1, 2013. He called to say that the officers that attended, Cst. Clark and Cst Boxall, were very friendly and wanted to thank them for the great service. He was very happy.

Lana Nagy Switchboard

Regina Police Service

Ph (306) 777-6500 Fax (306) 949-7277 Inagy@police.regina.sk.ca 1717 Osler Street, Regina, SK S4P 3W3 Dedicated to Building a Safe and Caring Community

Ang Cheke Replaces

Cheke Statice Replaces

Cheke Statice (All.)

Cheke Statice (All.)



No. 1370S "Planter of Flowers" from an original painted by

Margaret Lynig

MARGARET GREIG Void Pane

Tr.

The Mouth and Foot Painting Artists 1833; Clair Wente West, Jonono ON MAY 191

The state of the s




231 Legislative Building 2405 Legislative Drive Regina, Saskatchewan S4S oB3

Tel: (306) 787-2377 Fax: (306)787-0408



July 24, 2013

Chief Troy Hagen Regina Chief of Police Regina Police Service Box 196 Regina, Saskatchewan S4P 2Z8



Dear Chief Hagen:

Thank you for taking the time to meet with our group and to share some of your experiences as the Regina Chief of Police. We did not realize there were so many meetings involved with your position and it was encouraging to learn about your activity in the Regina community. We all enjoyed hearing about the goals and opportunities you are pursuing going into the future. We were impressed to learn that rather than simply relying on the media to define the Regina Police Service's image, you are using social media to send a more accurate message of yourselves to the public.

It was also interesting to learn about your crime reduction strategy that focuses on positive mentorship, housing, cultural training, and crime mapping technology. Other initiatives such as the parks project intended to keep parks safe and the inner city work you are involved with at your two service centers, are also positive approaches to reducing crime.

Thank you again for the great conversation and we wish you and the officers at the Regina Police Services a safe and successful future.

Sincerely,

The 2013 Saskatchewan Legislative Interns

Simon Hutton

Michelle Neufeld

Jenna Orban

Paula Steckler

Custom Email Form on Regina Police Service Website

Erika Vogel |

Sent: July 31, 2013 8:10 PM

To: RPS

Ms. Christina Gottselig

IP Address: 96.125.246.124

From: Erika Vogel

Phone: Address:

Message Body:

I would like to say thank you to the non-emergent operator on shift on July 30, 2013 at approx 2300 hrs. She was very personable, accommodating to my concerns and validated my call. It is very comforting to be able to call and have my concerns addressed.

Thank you very much!

This mail is sent via contact form on Regina Police Service http://www.reginapolice.ca/

Aug 1/2013
Christma, thonk you
For taking Untime to
address this person
concerns - you actions
exemplifies the Services
philosophy of projection
top note a customer Service.

Linguish

Custom Email Form on Regina Police Service Website

Laurica Stepan	
Sent: July 29, 2013 9:14 AM	
To: RPS	Cst. Sheldon Tillotson
IP Address: 207.47.234.237 From: Laurica Stepan	
Phone: Address:	

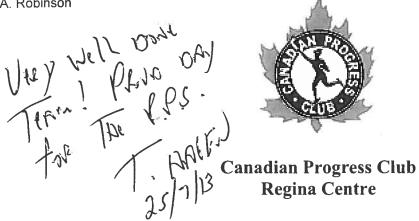
Message Body:

Early Saturday morning (July 27, 2013), our shed was broken into and my son's rather expensive bike was stolen. We encouraged him to contact the police, which he did. He made a report. Much to our surprise, we were contacted yesterday and advised that the bike had been recovered and we could come pick it up. I wish to express my sincere appreciation to all who were involved in taking the information and recovering the bike. Thank You so much. Best wishes to all.

Shalder your hord Shalder your hord would tomore the Great would your a for your eased your a for your edbarts of edbarts of months This mail is sent via contact form on Regina Police Service

http://www.reginapolice.ca/

Chief Hagen Cpl. P. Beauschene Cpl. R. Fraser Cst. A. Robinson





July 10 2013

Dear friend,

Re: 9th Annual Plywood Cup held in Wascana Park July 1, 2013 OVER \$50,000 Raised

Thank you for your support of this event viewed by an estimated 15,000 people. We believe this is a highlight of the Canada Day celebration in Wascana Park. Without your fantastic support an event of this size is not possible.

The financial results are not final just yet but we estimate we raised over \$46,000 for Pediatric Care at Regina's two hospitals through the Hospitals of Regina Foundation and more than \$6,000 for the Raise a Reader Foundation for literacy programs in Southern Saskatchewan.

On behalf of all the members of CPC Regina Centre I want to thank you for your generous support of this year's Plywood Cup and we hope we can count on you again for next year.

Sincerely

Jason Cossette and Jason Gasmo,

Co-chairs CPC Regina Centre Plywood Cup Committee

Boivin, Marie

From:

Hagen, Troy

Sent:

July-17-13 3:47 PM

To:

Arnold, Brandi; Dunnigan, Tracey

Cc:

Rae, Dean; Stevely, Trent; Boivin, Marie; Morin, Bob

Subject:

FW: A friendly letter from your community partner, UR Pride

Attachments:

Consideration for involvement.pdf; Consideration for involvement.docx

Hello Brandi,

Please find the attached letter. This letter is very complimentary towards your work in this community and I fully support your involvement as outlined, if you are willing to do so.

Please advise me of your decision so we can inform their organization.

Congratulations on excellent work and you are doing a fantastic job!

Troy

From:

o [mailto:project.coordinator@urpride.ca]

Sent: July-17-13 11:59 AM

To: Hagen, Troy **Cc:** Arnold, Brandi

Subject: A friendly letter from your community partner, UR Pride

Please see attached letter for your consideration.

Best,

Project Coordinator
UR Pride Centre for Sexuality and Gender Diversity
306-586-8811 ext. 207
Room 225 Riddell Centre, University of Regina
www.urpride.ca



Riddell Centre 225
University of Regina
3737 Wascana Parkway
Regina, SK S4S 0A2

Dear Chief Hagen,

I am writing to you for a couple of reasons. Firstly, I would like to express my gratitude towards the officers of the Cultural and Community Diversity Unit (especially Constable Brandi Arnold) for their hard work and dedication toward making the City of Regina a safer and more understanding community. Secondly, because we have made such a fantastic connection with Constable Arnold and find her contribution to our organization thus far to be invaluable, we would greatly appreciate your consideration of her holding a position on our Board of Directors as a representative of Regina Police Services.

Over the past few months, Constable Arnold has been enthusiastic about initiating a strong partnership between UR Pride and RPS. She attended one of our Youth Leadership Nights in May and talked about the importance of reporting incidents and hate crimes as well as answered questions that the youth had about RPS. During Queen City Pride week, Constable Arnold also attended numerous events and showed many in the community that RPS is very willing to be an ally. The relationship among the queer community and the police has not always been strong and trusting so we are hoping to seize this opportunity to work together and eliminate the negative attitudes that unfortunately exist.

As a board member of UR Pride, Constable Arnold would have a greater involvement in the LGBTQ community and further her connections as UR Pride is very established and has a good reputation in Regina and beyond. We often work closely with other local organizations such as Queen City Pride, TransSask Support Services and the newly formed downtown hub, Rainbow Wellness Resource Centre. The time commitment would be a minimal one to two hours per month with room for more involvement if Constable Arnold so chooses. Elections take place during our Annual General Meeting which will be held in September, specific date TBA.

Thank you for your time and consideration and again we look forward to working with RPS.

Regards,

Project Coordinator
UR Pride Centre for Sexuality and Gender Diversity
306-586-8811 ext. 207
Room 225 Riddell Centre, University of Regina
www.urpride.ca

Chief,

Received a phone call from Mr. Rick Klein, of Manitoba, who wanted to give kudos to Cst. Curtis Warkentin #872 who he has been dealing with and yesterday, he received his stolen items.


A Jos Will room And A SATISTIC WILL ROOM IN (ME)



Government of Saskatchewan

July 11, 2013

Troy Hagen, Chief of Police Regina Police Service 1717 Osler Street REGINA SK S4P 3W3



Dear Chief Hagen:

I would like to acknowledge the exemplary service received from you and members of the Regina Police Service. Thank you for authorizing the needed Traffic Control Training to our Conservation Officer training team.

Please also pass on our sincere gratitude to Traffic Sergeant Ian Barr for organizing the training session, Corporal Bryant Westerman for assisting with organization and facilitating delivery and to Constable Marcus Simons for instructing the theory and practical portions of the course. To all of the staff behind the scenes that helped make this training session a success—a big thank you!

It indeed makes us proud to know that we have such great partners in law enforcement, providing safe working environments to help protect the public in the times of crisis such as occurs with Traffic Control training.

The ministry is now working diligently to pass this training on to the rest of our staff. If in future we can be of any assistance to your police service, please do not hesitate to contact our ministry and we will assist in any way we can.


Respectfully,

Kevin Murphy, Assistant Deputy Minister Resource Management and Compliance Division

PARTICIPATION AND CONTRACTOR AND CON



Public Prosecutions 1815 Smith Street Regina, Sk S4P 3V7 (306) 787- 2381 Phone (306) 787-6225 Fax



July 10/13

Regina Police Service Chief Troy Hagen

Sir:

Once again, I would like to take this opportunity to acknowledge your Corporal A. Shalansky, C.L.O. at the Provincial Court House, for her efforts and dedication to this post. Many times, we seek her assistance in dealing with traffic issues, knowing that she has many other matters to deal with, and most times, she goes beyond what we require. She has a great rapport with everyone in the court building, as well as with the public. Professional at all times.

I want to express my thanks to Cpl. Shalansky. She is a credit to the police service.

Gerry Thomas

Traffic Prosecutions

787-4080

15/6/13
Cpl. SAMLANSKY,
JOS ASE DOING A TARAFFICE
JOS AS C.L.O.
JOS WILL DONE.

J. NAGEN



Sgt. Huber & Cpl. Tilazek,
Many thanks for inviting
the Regina Hotel Association to
learn the role of UICE and
its relation with our member
hotels.

Your presentation at our Membership Meeting, provided a wealth of information and a great action plan.

Stayingegina.com

Diperience Charle you for

Sulpio, cors for

Thank your to minimour time.

Town the trave comming our time.

Town the trave comming our time.

Town the trave comming our time.

The Regina Hotel

Wassociation



Elizabeth.

to Velocity. This show wouldn't have been a success without your help. I would like to thank you for the time and effort that you contributed I hope you enjoy the show when it airs this fall.

And Just have the teams loved the sportning.

We think properly that the teams loved the sportning.

august 6/13

To: the officers who worked for the Wounded Warrior callacade. especially car # 15

The second

EVEN THOUGH
YOU DIDN'T HAVE TO DO IT,
YOU DID IT ANYWAY.
AND IT WAS
MUCH APPRECIATED.

your professionalism +
respect for our vets - especially
for those who stood at attention
and saluted as we passed
Thank-you!

I four just need to know that

It was sun + really appreciated.

Dollowy +

M. Wight